

MONTHLY WEATHER ANALYSIS

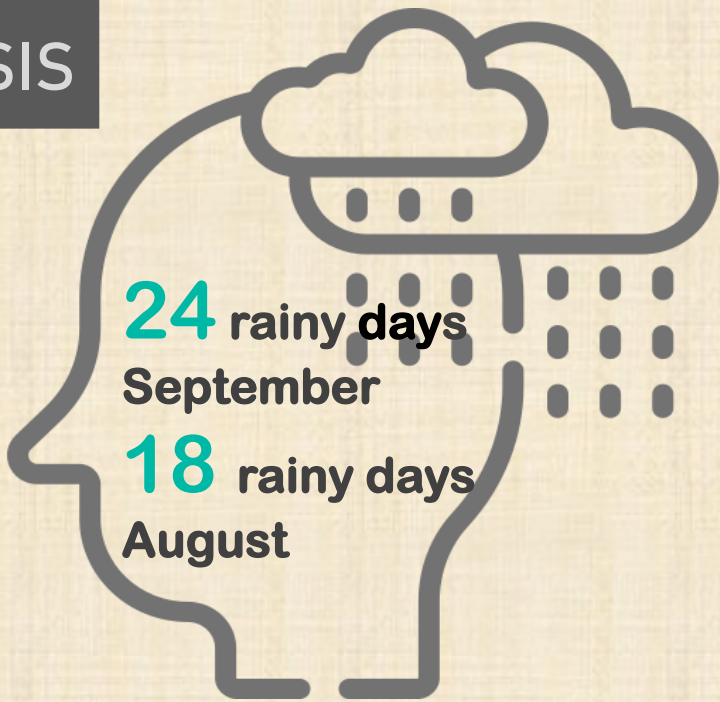
PREPARE YOUR UMBRELLA

BY PRECIPITATION



47%

Percentage of precipitation on **July, September** and **November**

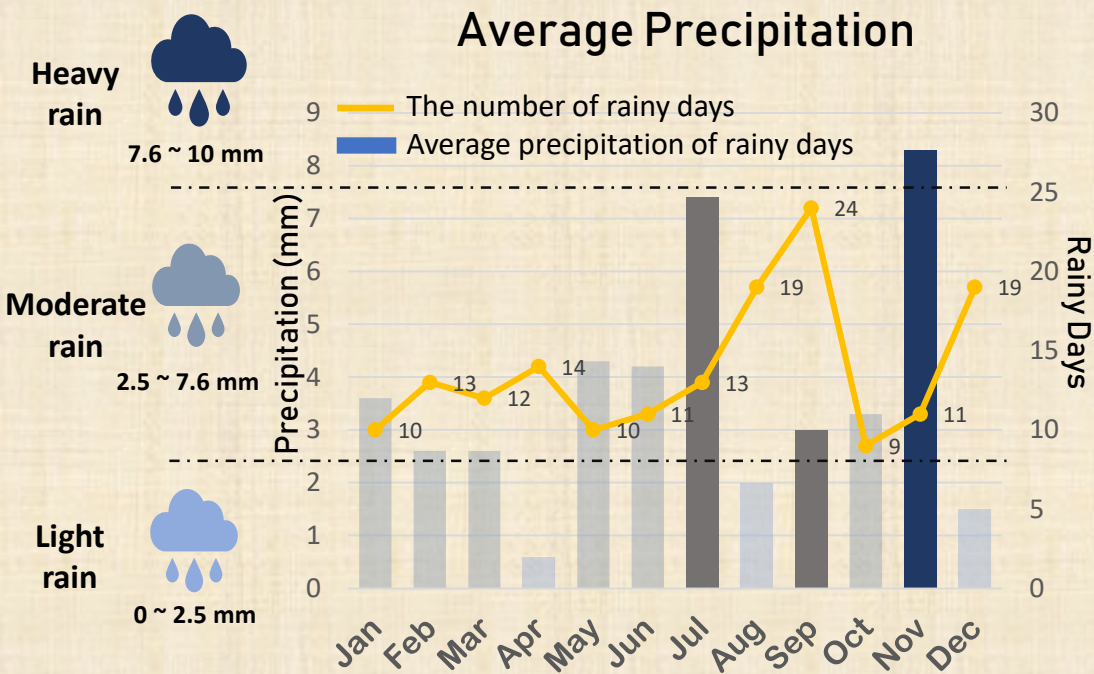


24 rainy days
September

18 rainy days
August

BY FREQUENCY

TOTAL OR AVERAGE PRECIPITATION



36% Rainy days
November

80% Rainy days
September


Average precipitation is even lower than **Nov** or **Jul**.

ATMOSPHERIC PRESSURE

The most rainy 3 months

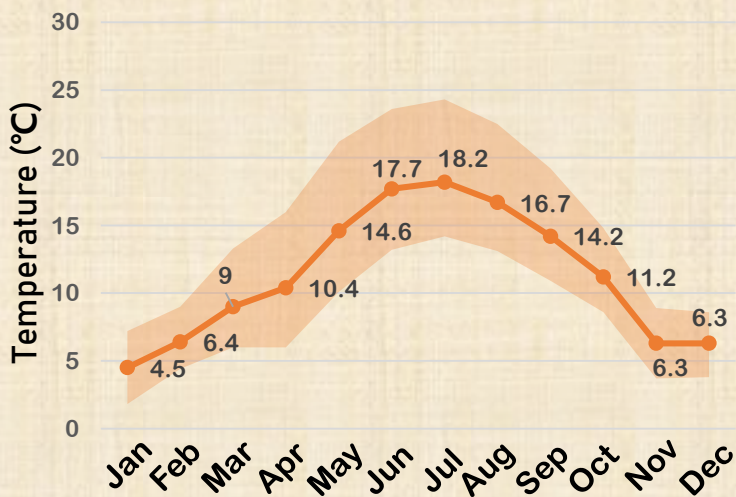


The least rainy 3 months



995 1005 1015

HIGHS AND LOWS



OVER 10 °C difference of temperature on **MAY, JUNE, JULY**

RESOURCES:

https://www.flaticon.com/free-icon/depression_1207950?term=depression&page=1&position=52
https://www.flaticon.com/free-icon/rain_242374?term=rainy&page=1&position=2