

## **Castle Defense Game Design Document**

Junseo Yang

Computer Programmer/Analyst OC, Conestoga College

PROG2370 - Game Programming with Data Structures

Sabbir Ahmed

Dec 12, 2021 11:59 PM

## **Castle Defense Game Design Document**

Castle Defense is a game that displays 2D graphics, runs on Windows 10, comes with simple castle icon, and one click installer.

### **Description & features of the game**

#### **Purpose**

You need to defense a Castle with your archer from the invasion of enemies.

#### **Starting Game**

In the beginning of the game, you need to enter a unique player name that you are going to use for the high score record.

#### **Play Sound and Music**

After you enter a player name, the background music Eldon - Pink cheeks will be played and continuously repeated. Each time you shoot an arrow or use a bomb, the sound effect of arrow shooting sound and bomb explosion sound will be played.

#### **Screens**

In a game you have 5 screens, Start screen with menu, Game screen, Help, High Score, and Credit. You can select menu by using keyboard arrow keys and hit enter. In the help scene, you can see the description how to play the game. In the Credit Scene

#### **Game Control**

While you are playing game, you can control your archer to aim and shoot arrows by mouse and use bombs by keyboard button B. You can pause while you are playing game with keyboard button P. You can go back to the start screen by ESC key from Game, Help, High Score, Credit Screen. You can quit the game by select Quit menu and hit enter.

#### **Level and Score System**

Your level start with level 1. Each time you kill an enemy by shooting an arrow, your score increases by one. If you collect 20 points at each level, you can clear a level and move on to the next level.

### **Save Game & Load Game**

Player name, level, and score are saved automatically to the file CastleDefenseSave.txt. You will start with Level 1 and Score 0, and you can check on the high score screen if you are the first player. You can stop playing game anytime you want with press ESC. But, if you want to keep playing with your saved level and score, you need to hit enter on the load game. If you hit the enter on the start new game or lose a game and start a new game, then the saved level and score will be initialized and overridden. If you lost the previous game, you can't load game and a new game will start.

### **High Score Screen**

You can see the top 5 high scores in the High Score Screen. If game save file is contaminated, it will be deleted and exit the game.

### **Credit Screen**

You can see the game creator of castle defense.





### **Archer & Arrow**

Archer's shooting speed and arrow speed will be increased according to the level.

### **Enemies**

In each level, enemies are generated randomly according to the level you are in. In level 1, an enemy 'red bat' will come out. In level 2, an enemy 'Samurai' will be added. In level 3, an enemy 'Normal Zombie' will be added. In level 4, an enemy 'Mad Zombie' will be added.

Enemies moving speed will be increased randomly according to the level you are in.

Red Bat	Samurai	Normal Zombie	Mad Zombie
			

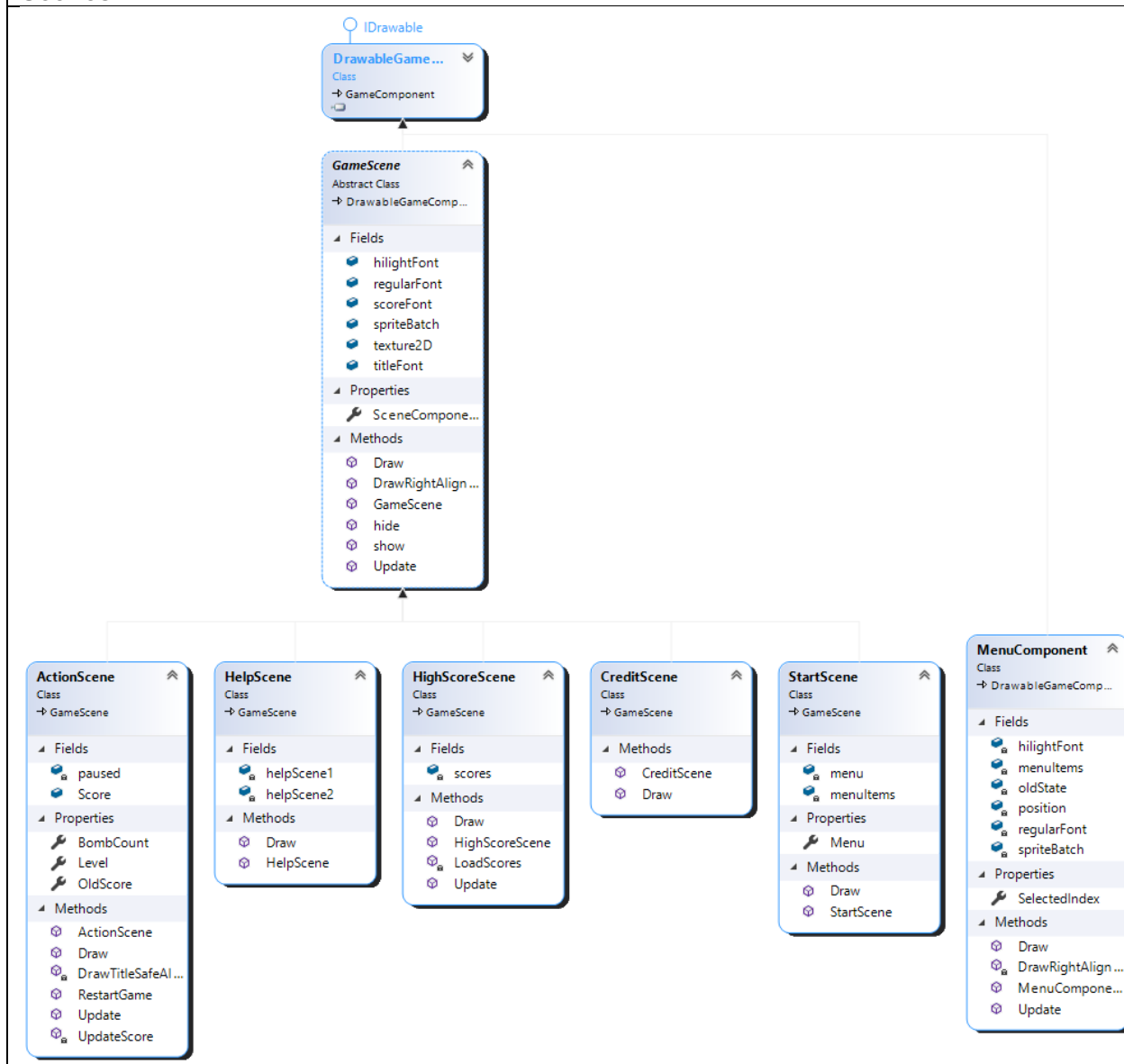
### Special Feature – Bomb

The number of Bomb you can use depends on the level. In the level 1~4, you can't use bomb. If you clear 5 levels or more levels, you can get certain chance of using bomb so that you can clear the enemies on the field, but the score will not be increased.

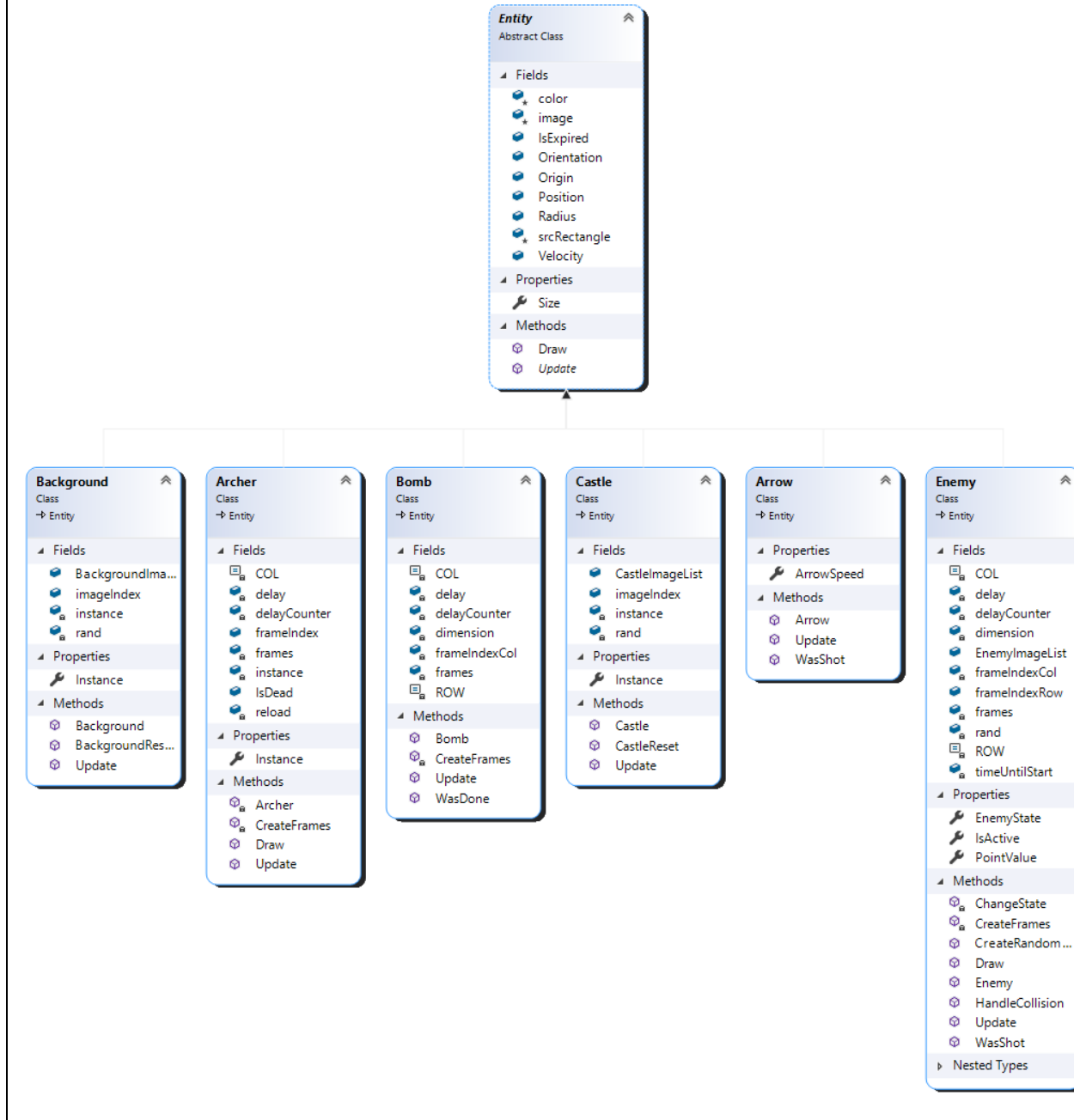
## Class Diagram



## Scenes



## Entity



## References

### Image Resources

<https://craftpix.net/>

<http://opengameart.org>

### Sound Resources

<https://www.freesoundeffects.com/free-sounds/explosion-10070/>

### Icon Resources

<https://www.pngrepo.com/>

### Online Material

[https://www.youtube.com/watch?v=nLExEJJqA2s&ab\\_channel=LuckyGoodrich](https://www.youtube.com/watch?v=nLExEJJqA2s&ab_channel=LuckyGoodrich)