

Property Sales Dashboard

2022

2023

2024



Revenue

41M

36.5%



Expense

11M



Income

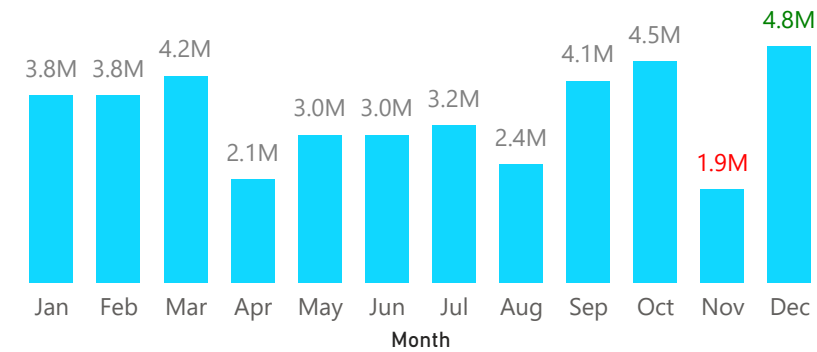
30M



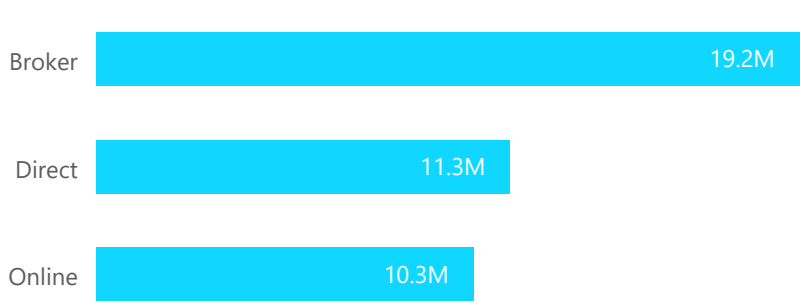
Properties Sold

60

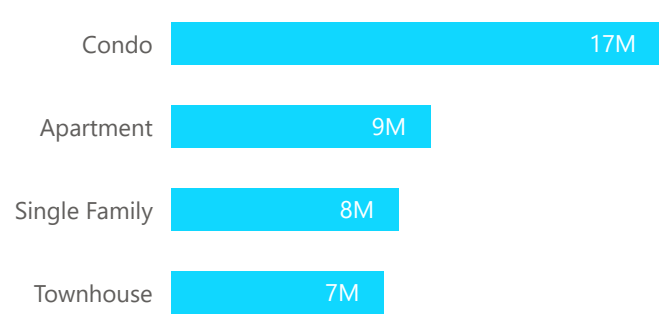
Revenue by Month



Revenue by Means of Sales



Revenue by Type



Sold Properties

Location	SaleDate	Price	Payment Status
Berlin, 12 Alexanderplatz	1/19/2023	0.40M	Pending
Berlin, 12 Alexanderplatz	2/13/2023	1.00M	Paid
Berlin, 12 Alexanderplatz	4/1/2023	0.90M	Paid
Berlin, 12 Alexanderplatz	8/1/2023	1.00M	Pending
Berlin, 12 Alexanderplatz	9/7/2023	0.20M	Pending
Berlin, 12 Alexanderplatz	9/20/2023	1.00M	Paid
Berlin, 12 Alexanderplatz	10/2/2023	0.80M	Pending
Berlin, 12 Alexanderplatz	12/25/2023	0.30M	Pending
Cape Town, 123 Long St	3/30/2023	0.70M	Pending
Cape Town, 123 Long St	5/8/2023	1.00M	Pending
Cape Town, 123 Long St	7/14/2023	0.20M	Paid

Revenue by Country



Img	Name	#	Revenue	Occupation
	David Williams	10	7.40M	Lawyer
	Emily Davis	10	7.00M	Lawyer
	Noah Moore	9	6.80M	Artist
	Michael Johnson	5	3.70M	Programmer
	Liam Miller	5	3.50M	Programmer
	John Doe	4	3.10M	Engineer
	Olivia Taylor	5	2.90M	Doctor
	Jane Smith	5	2.80M	Programmer
	Emma Brown	3	1.70M	Artist
	Michael Dugah	1	1.00M	Engineer
	Sophia Will	2	0.70M	Teacher
	Sophia Wilson	1	0.20M	Teacher