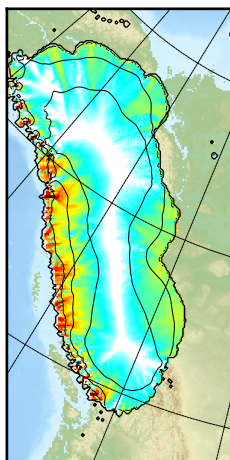
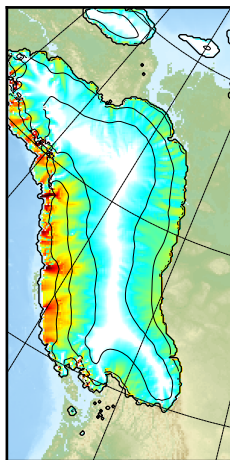


NCEP/NCAR - 04 K

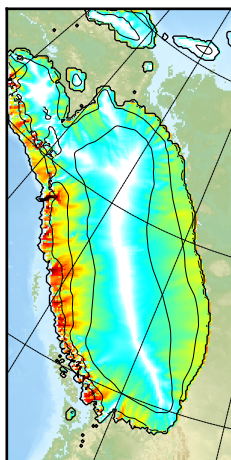


ERA-Interim - 07 K

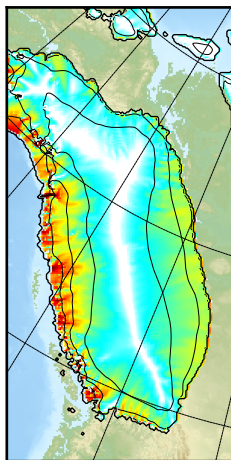


120°W 110°W

CFSR - 05 K

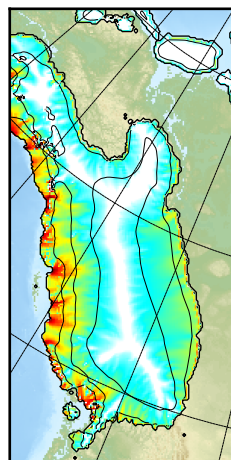


CFSR smoothed - 05 K

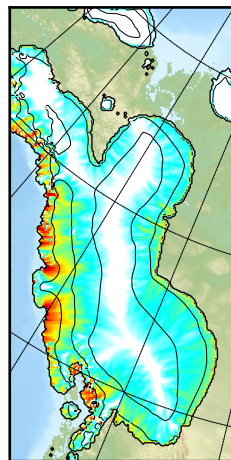


120°W 110°W

NCEP/NARR - 08 K



WorldClim - 09 K



120°W 110°W

ice surface velocity (m/yr)

 $10^4$  $10^3$  $10^2$  $10^1$