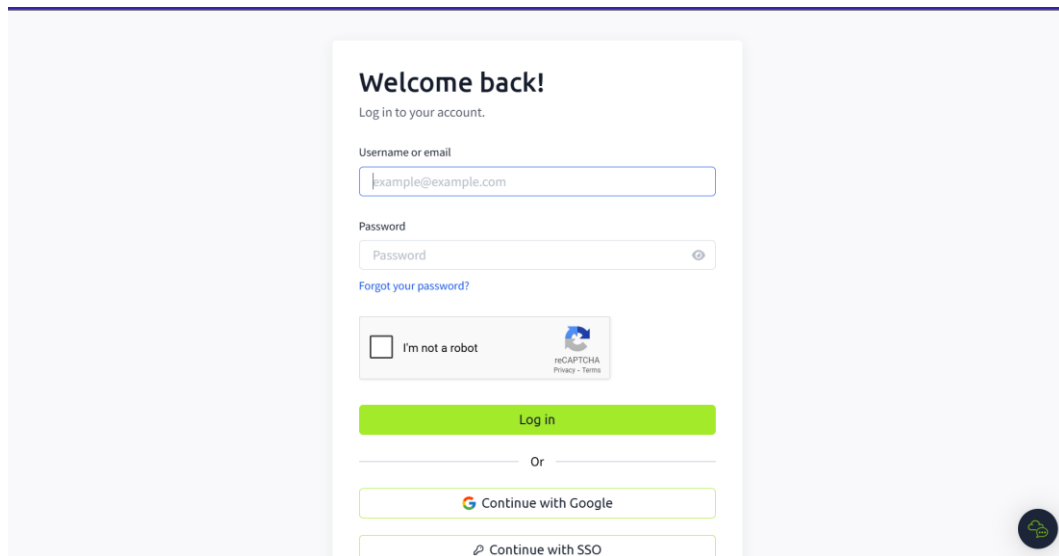


Nama : Aldi Nur Fahmi

NIM : 2231740002

Kelas : TI 3A

1. Login ke TryHackMe



The image shows the login page of TryHackMe. It features a central white card on a light gray background. The card has the heading "Welcome back!" followed by the instruction "Log in to your account." Below this are two input fields: "Username or email" with the placeholder "example@example.com" and "Password" with a toggle for visibility. A link "Forgot your password?" is positioned below the password field. A CAPTCHA section includes a checkbox labeled "I'm not a robot" and the reCAPTCHA logo. At the bottom of the card are three buttons: a green "Log in" button, an "Or" separator, a "Continue with Google" button, and a "Continue with SSO" button. A small circular icon is visible in the bottom right corner of the page.

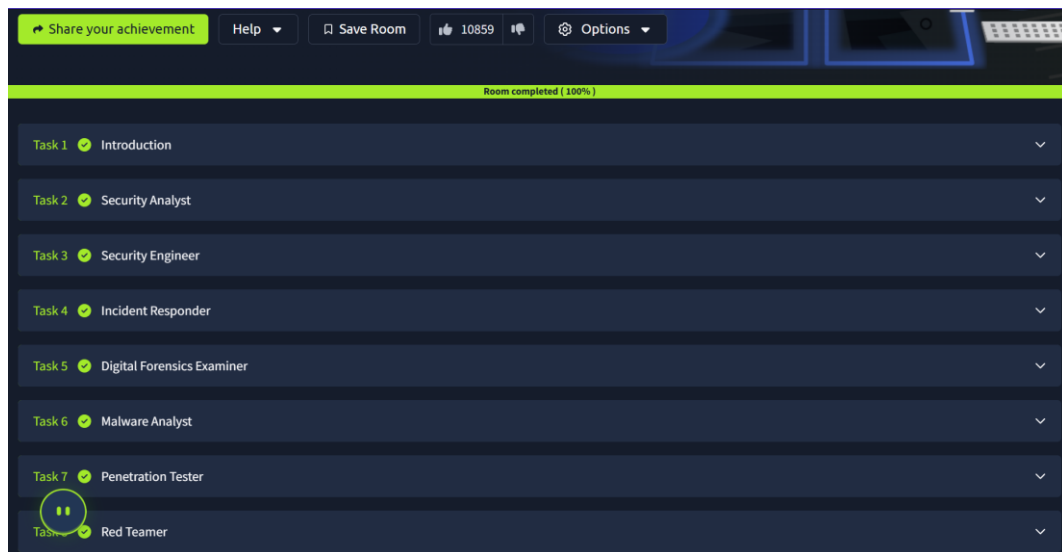
2. Memilih menu new Roadmap, dan masuk ke salah satu materi



3. Masuk ke materi Careers in Cyber



4. Membaca semua materi dan mengerjakan kuis



5. Masuk ke materi Security Principals

The screenshot shows the 'Security Principles' room page on TryHackMe. The page has a dark blue theme. At the top, there's a navigation bar with 'Dashboard', 'Learn', 'Compete', and 'Other'. The 'Learn' tab is active. Below the navigation bar, the room title 'Security Principles' is displayed with a green padlock icon. A description says 'Learn about the security triad and common security models and principles.' It also indicates 'Easy' difficulty and a 90-minute duration. There are buttons for 'Help', 'Save Room', and a thumbs-up icon with '2846' likes. A progress bar shows 'Room progress (0%)'. A message box says 'To access material, start machines and answer questions you need to join this room!' with a 'Join Room' button. Below this, a task list shows 'Task 1 Introduction' with a red vertical bar on the left.

TryHackMe Dashboard Learn Compete Other

Learn > Security Principles

Security Principles

Learn about the security triad and common security models and principles.

Easy 90 min

Help Save Room 2846

Room progress (0%)

To access material, start machines and answer questions you need to join this room! [Join Room](#)

Task 1 Introduction

Security has become a buzzword; every company wants to claim its product or service is secure. But is it?

6. Membaca semua materi dan mengerjakan kuis

The screenshot shows the 'Security Principles' room page on TryHackMe, now with a green progress bar at the top indicating 'Room completed (100%)'. The task list on the left shows nine tasks, all marked as completed with green checkmarks. The tasks are: Task 1 Introduction, Task 2 CIA, Task 3 DAD, Task 4 Fundamental Concepts of Security Models, Task 5 Defence-in-Depth, Task 6 ISO/IEC 19249, Task 7 Zero Trust versus Trust but Verify, Task 8 Threat versus Risk, and Task 9 Conclusion. Each task has a dropdown arrow on the right.

Room completed (100%)

- Task 1 Introduction
- Task 2 CIA
- Task 3 DAD
- Task 4 Fundamental Concepts of Security Models
- Task 5 Defence-in-Depth
- Task 6 ISO/IEC 19249
- Task 7 Zero Trust versus Trust but Verify
- Task 8 Threat versus Risk
- Task 9 Conclusion

7. Masuk ke materi Governance & regulation

The screenshot shows the TryHackMe interface for the 'Governance & Regulation' room. The top navigation bar includes 'Dashboard', 'Learn', 'Compete', and 'Other'. The room title 'Governance & Regulation' is prominently displayed, along with a description: 'Explore policies and frameworks vital for regulating cyber security in an organisation.' Below the title, it indicates the room is 'Easy' and takes '120 min'. There are buttons for 'Help', 'Save Room', and a thumbs-up icon with '1738' likes. A progress bar shows 'Room progress (0%)'. A message states: 'To access material, start machines and answer questions you need to join this room!' with a 'Join Room' button. The 'Task 1' section is titled 'Introduction' and contains a paragraph about the rapidly evolving landscape of cyber security and the need for information security governance.

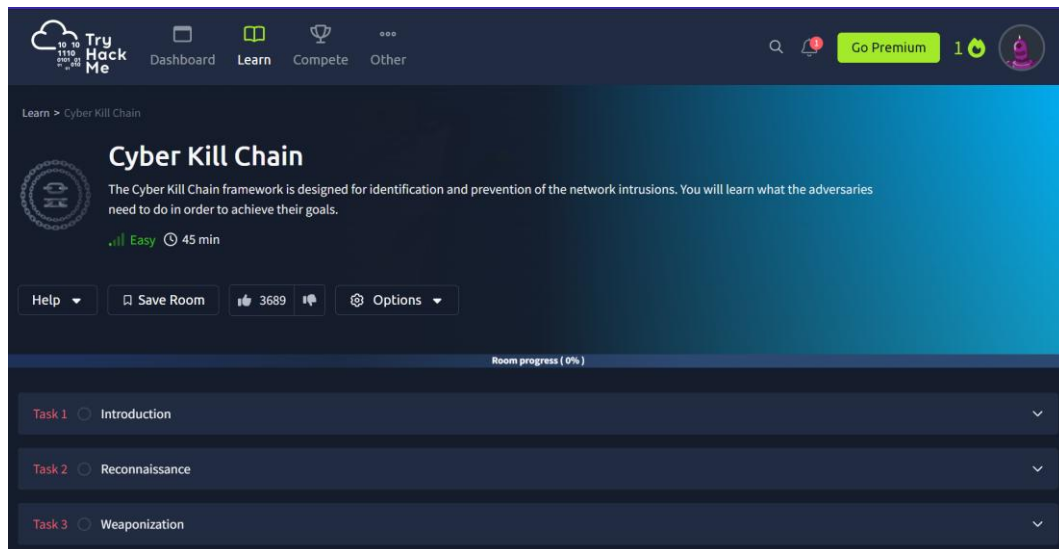
8. Membaca semua materi dan mengerjakan kuis

The screenshot shows the 'Room completed (100%)' status at the top. Below this, a list of tasks is displayed, each with a green checkmark indicating completion:

- Task 1 Introduction
- Task 2 Why is it important?
- Task 3 Information Security Frameworks
- Task 4 Governance Risk and Compliance (GRC)
- Task 5 Privacy and Data Protection
- Task 6 NIST Special Publications
- Task 7 Information Security Management and Compliance
- Task 8 Conclusion

At the bottom, there is a question: 'How likely are you to recommend this room to others?' with a series of circular rating buttons.

9. Masuk ke menu Cyber Kill Chain



10. Membaca materi dan menyelesaikan kuis



11. Menyelesaikan roadmap

