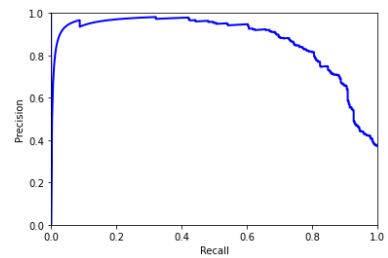
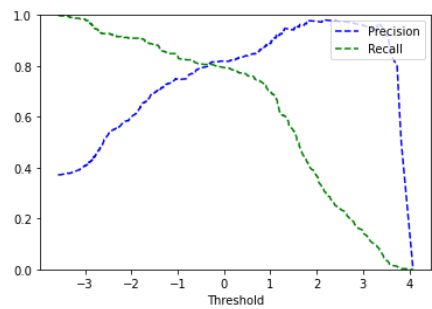
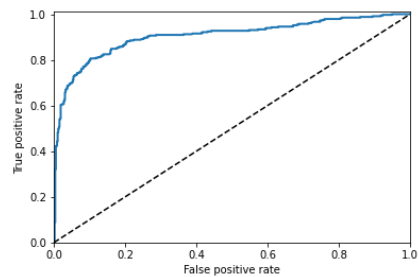


Model	Evaluations*	Precision-Recall	Threshold	ROC
Logistic Regression	0.8346 0.8511 0.7317 0.7869 0.9044			

Model	Evaluations*	Precision-Recall	Threshold	ROC

*Order as: accuracy, precision, recall, F1, AUC