

E-Commerce Sales Analysis Report

State

☐ Select all

☐ Abia

☐ Abruzzi

☐ Abuja Capital Territory

☐ Aceh

Year, Quarter, Month, Day

☐ Select all

☐ 2011

☐ 2012

☐ 2013

☐ 2014

\$12.64M

Sales

\$1.47M

Profit

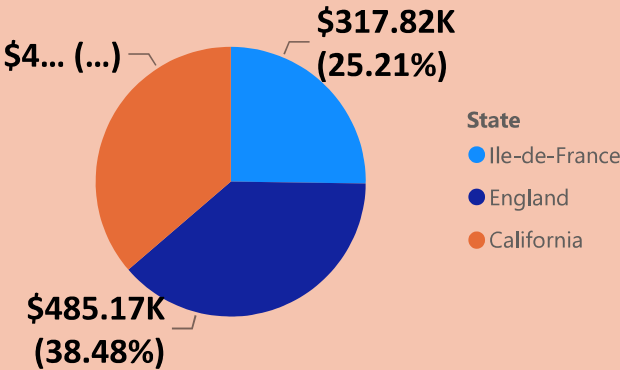
178K

Quantity

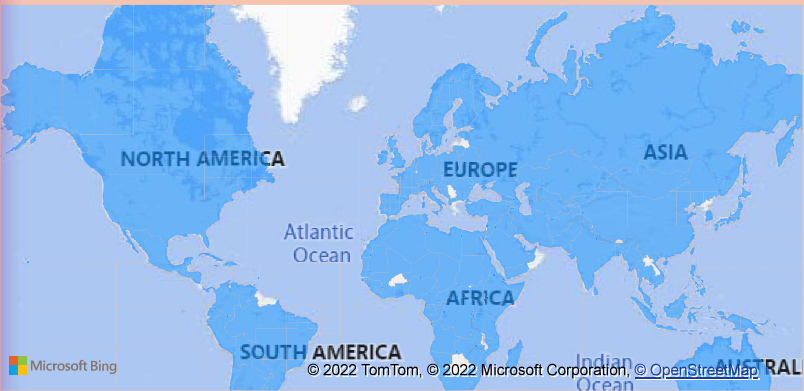
\$11.18M

cost

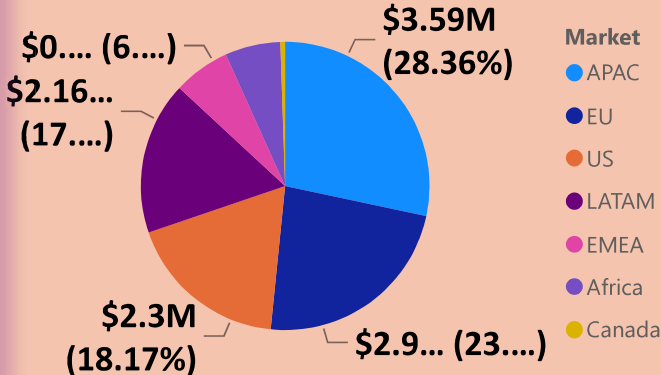
Sales by State



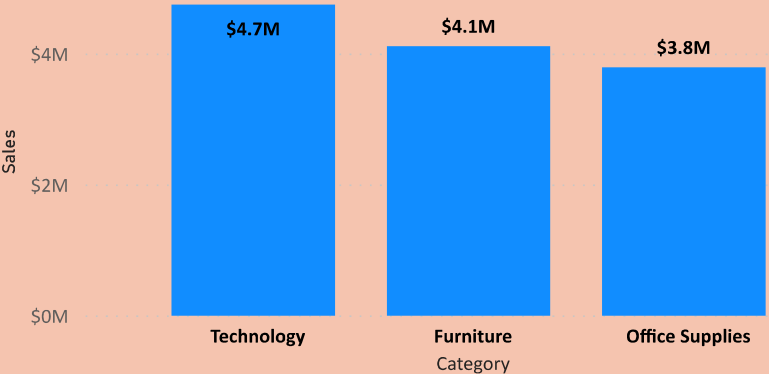
Sales by Country



Sales by Market



Sales by Category



Sales by Sub-Category

