

Amazon Sales Data Analysis Dashboard

323K

Total Sales

15K

Total Profit

6.97

Average Rating

1000

Transactions

Branch

- ☐ A
- ☐ B
- ☐ C

Date

01-01-2019

30-03-2019

Customer type

- ☐ Member
- ☐ Normal

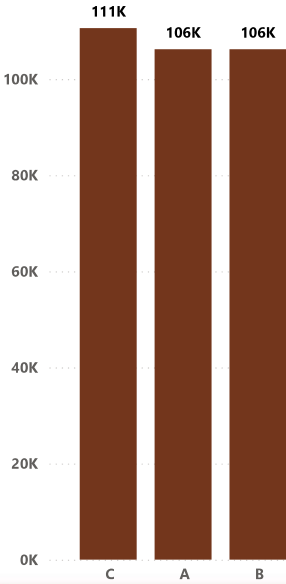
Product line

All

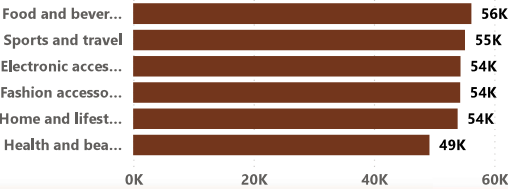
Sales Distribution by Gender



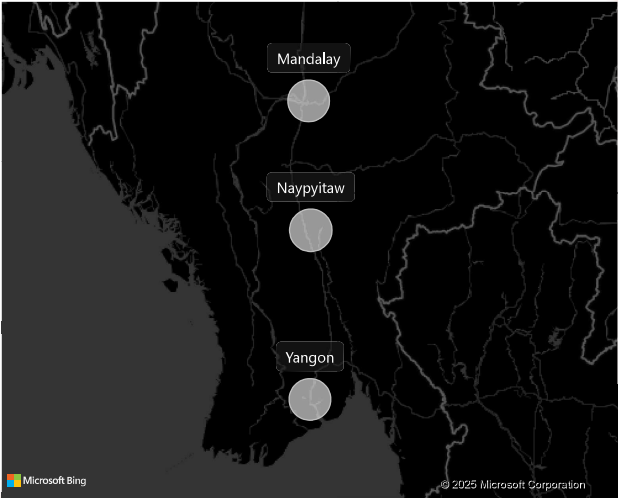
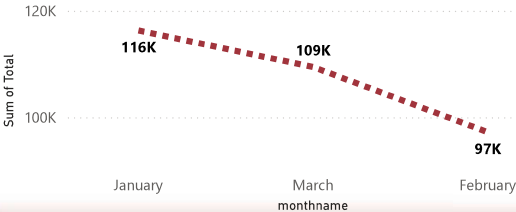
Branch-wise Revenue

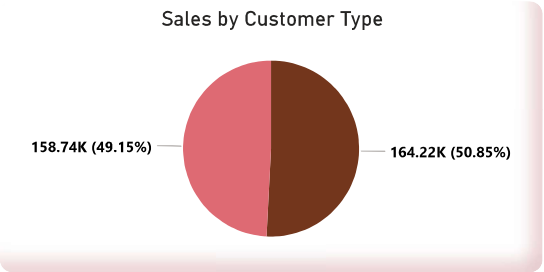
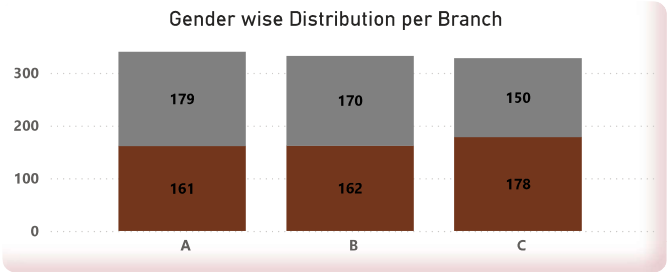


Top Product Lines



Monthly Revenue Trend





Date

01-01-2019 30-03-2019

Branch

☐ A ☐ B

