

Credit Card Transaction Report

Count
667...

Total Interest
7.98...

Revenue
57M

Amount
46M

Gold Silver Blue Platinum

Low Medium High

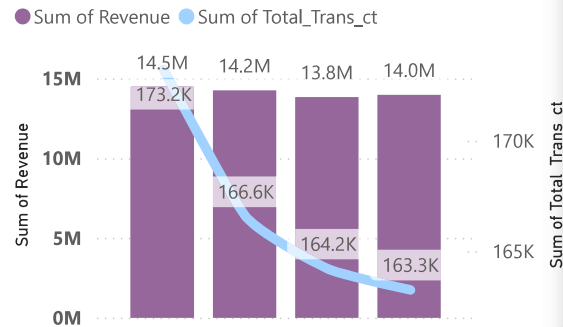
F M Q4 Q2 Q3 Q1

Week_Start_Date

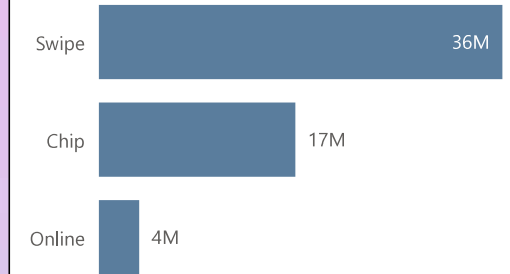
All

Card_Category	Sum of Revenue	Sum of Total_Trans_Amt	Sum of Interest_Earned
Blue	47188612	37840749	66,14,172.62
Silver	5659109	4647596	8,21,922.98
Gold	2533682	2091362	3,84,755.16
Platinum	1135608	953314	1,61,629.05
Total	56517011	45533021	79,82,479.81

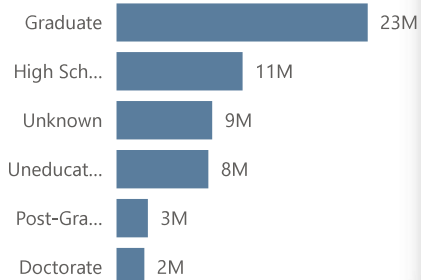
Revenue Total Transaction



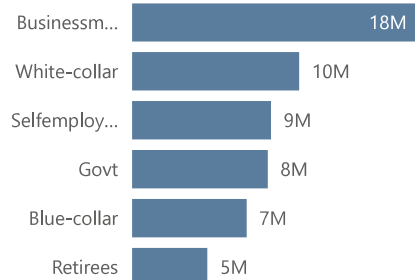
Sum of Revenue by Use Chip



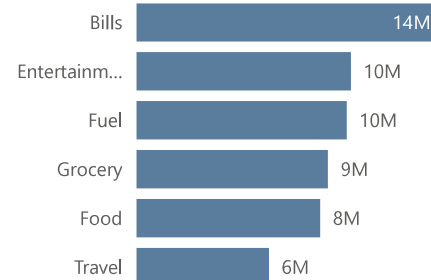
Sum of Revenue by Education_Level



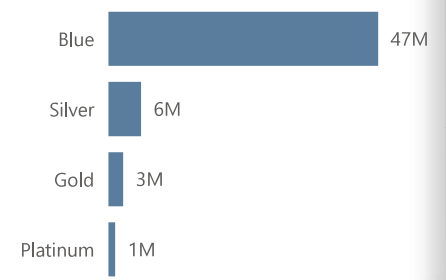
Sum of Revenue by Customer_Job



Revenue by Exp Type



Sum of Revenue by Card_Category



Credit Card Customer Report

Gold

Silver

Blue

Platinum

Week_Start_Date

All

CSS

3.19

Total Interest

8M

Revenue

57M

Income

588...

Low

Medium

High

Swipe

Online

Chip

M

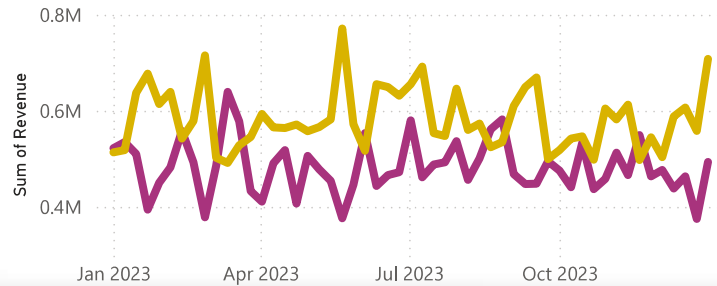
31M

F

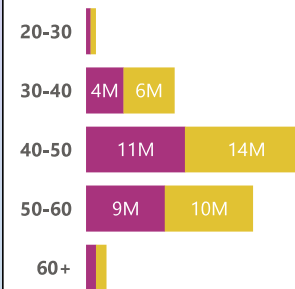
26M

Revenue by Week

Gender ● F ● M

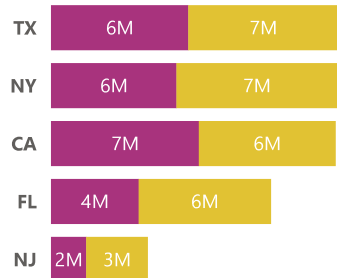


Revenue by Age Group

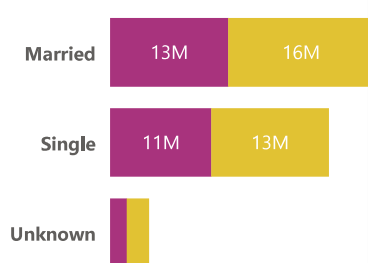


Customer_Job	Sum of Revenue	Sum of Income	Sum of Interest_Earned
Retirees	4617448	49619308	6,41,692.22
Blue-collar	7040606	73516911	9,67,751.42
Govt	8335534	90834727	11,82,230.84
Selfemployed	8542826	77659931	11,41,510.40
White-collar	10283124	105618475	14,64,690.92
Businessman	17697472	190350431	25,84,604.01
Total	56517011	587599783	79,82,479.81

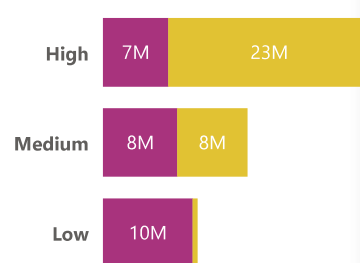
Top 5 States



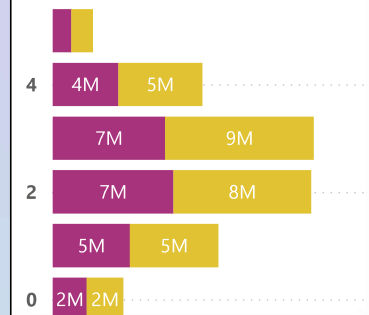
Revenue by Marital Status



Revenue by Income Group



Revenue by Dependent



Revenue by Education Level

