

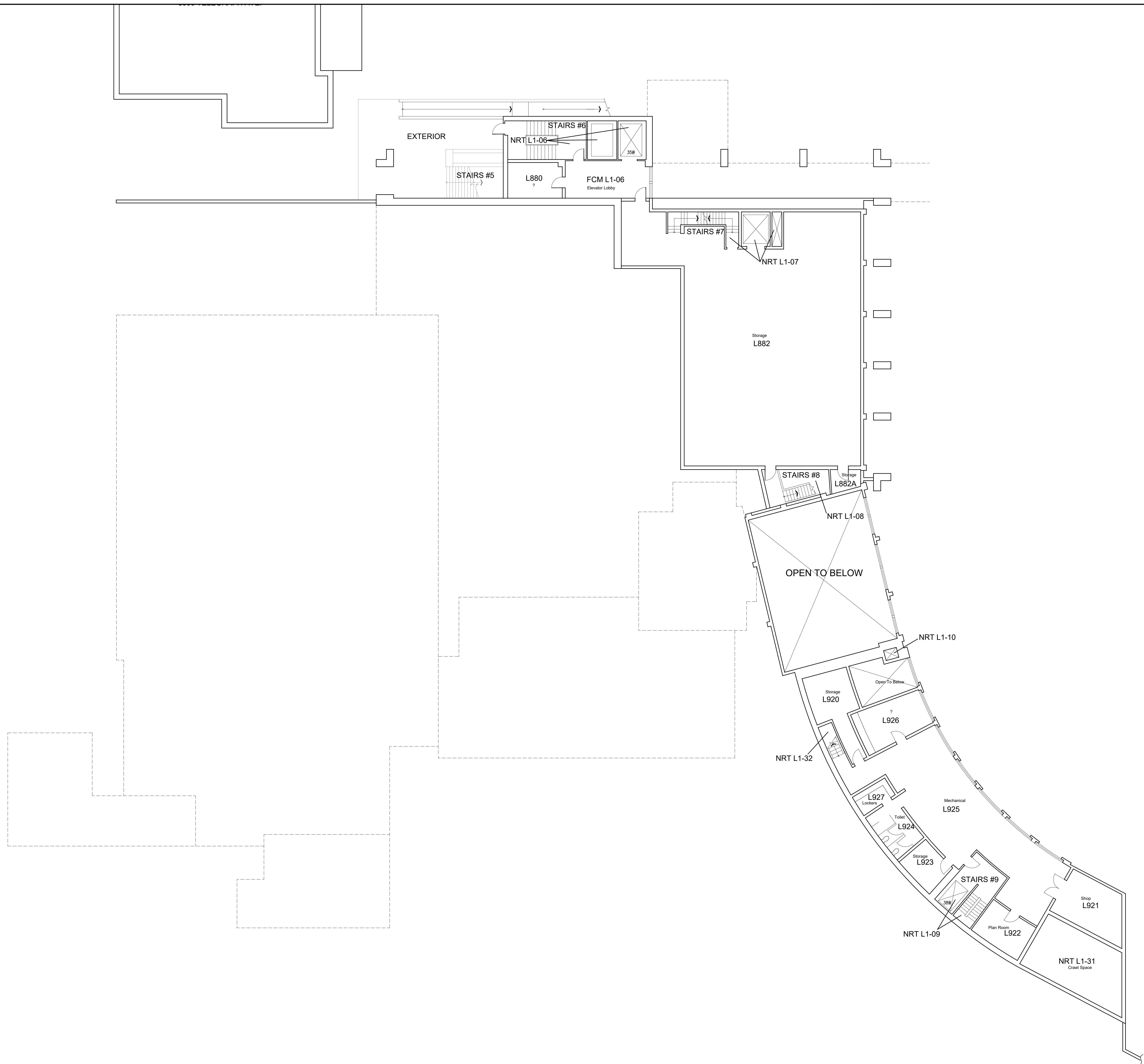
➔ All dimensions and conditions
should be verified in the field.


Summit Campus
Peralta Pavilion
450 30th Street
Oakland, CA 94609
Floor L-2

**Lower Level L-2
Plan**

A-L-2

3/32"=1'-0" 8-28-2019




 All dimensions and conditions
should be verified in the field.

Summit Campus
Peralta Pavilion
450 30th Street
Oakland, CA 94609
Floor L-1

**Lower Level L-1
Plan**

A-L-1
3/32"=1'-0" 8-28-2019



 All dimensions and conditions
should be verified in the field.

Summit Campus
Peralta Pavilion
450 30th Street
Oakland, CA 94609
Floor L

**Lower Level L
Plan**

A-L
3/32"=1'-0" 8-28-2019



➔ All dimensions and conditions
should be verified in the field.


Summit Campus
Peralta Pavilion
450 30th Street
Oakland, CA 94609
Ground Level

Ground Level Plan

A-GL
3/32"=1'-0" 8-28-2019



ROOF DO THESE ROOFS HAVE FULL OR LOW WALLS? ARE THEY ON THE WRONG LAYER?


 All dimensions and conditions should be verified in the field.

Summit Campus
Peralta Pavilion
450 30th Street
Oakland, CA 94609
Floor 2

Second Floor Plan

A-2
3/32"=1'-0" 8-28-2019




 All dimensions and conditions
should be verified in the field.

Summit Campus
Peralta Pavilion
450 30th Street
Oakland, CA 94609
Floor 3

Third Floor Plan



 All dimensions and conditions
should be verified in the field.

Summit Campus
Peralta Pavilion
450 30th Street
Oakland, CA 94609
Floor 4

Fourth Floor Plan