

A Mini Project Report
On
ONLINE CRICKET WEBSITE



Submitted By

Mr. DAVULURI DIVAKAR

Regd. Number: 20B91A0571

DEPARTMENT OF COMPUTER SCIENCE ENGINEERING

S. R. K. R ENGINEERING COLLEGE (A)

(Affiliated to JNTU, KAKINADA)

BHIMAVARAM-534204

(2022-2023)

DEPARTMENT OF COMPUTER SCIENCE AND ENGINEERING
S. R. K. R ENGINEERING COLLEGE BHIMAVARAM



CERTIFICATE

This is to certify that this is a bonafide work on “**ONLINE CRICKET WEBSITE**” for and has been submitted by Mr. Davuluri Divakar(20B91A0571) as a **Web Application Development Using Full Stack** laboratory report, in partial fulfilment of the requirements for the award of the Degree of Bachelor of Technology in Computer Science and Engineering, during the academic year 2022-2023. The candidate worked right under my Supervision and guidance.

Lecturers In-Charge

K .D.V.PAVAN KUMAR VARMA

CH Vinod Varma

S Suryanarayana Raju

Assistant professor,

Department of CSE,

S.R.K.R. Engineering College,

Bhimavaram.

Head of the Department

Dr. V. CHANDRA SHEKHAR

Head of the Department,

Department of CSE,

S.R.K.R. Engineering College,

Bhimavaram.

ACKNOWLEDGEMENT

I take immense pleasure in thanking **Dr. M. Jagapathi Raju**, beloved principal of S.R.K.R Engineering College, Bhimavaram, and **Dr. V. Chandra Shekar**, esteemed **Head of the Department** (C.S.E), for having permitted me to carry out this Web Application Development Using Full Stack mini project work.

I wish to express my deep sense of gratitude especially to my project Guide, **Sri. K D V PAVAN KUMAR VARMA**, Assistant Professor, **Sri Ch Vinod Varma**, Assistant Professor, **Sri S Suryanarayana Raju**, Assistant Professor, for their guidance and useful suggestions, which helped me in completing the project work, on time.

Finally, yet importantly, I would like to express my heartfelt thanks to my beloved parents, faculty, my friends/classmates for their help, and my wishes for the successful completion of this project.

Davuluri. Divakar

(20B91A0571)

TABLE OF CONTENTS

S. No	CONTENTS	Page. No
1.	ABSTRACT	5
2.	MODULES	5
3.	SOFTWARE REQUIREMENTS	5
4.	HARDWARE REQUIREMENTS	5
5.	TECHNICAL STACK	5
6.	SAMPLE CODE	6-11
7.	SCREENSHOTS	12-30

ABSTRACT

The project is about cricket related website. Now-a-days cricket is a popular game in our daily life. This website will display the teams which are playing cricket and players involved in the respective teams. Mainly there is no particular site to buy cricket related things. This website provides the cricket related things at reasonable cost. The main advantage of this website is to know about match fixtures and their results.

This website displays a home page and there will be a login page. If the user doesn't log in then user has to sign-up. The home page contains teams (for every team there will be players list and details about the players), match fixtures, points tables of tournaments, cricket shop, the cart and payment. In match fixtures there will be details about the match and its venue and the match timings. The user should add the interested items to the cart. After adding the items to the cart, the user should proceed the payment.

MODULES

- Home page
- Login page
- Sign-up page
- Teams page
- Match fixtures
- Cricket shop
- Cart
- Payment
- Logging out

SOFTWARE REQUIREMENTS

1. Text Editor: Visual Studio Code, Notepad
2. Front End: HTML,CSS
3. Internet Browser: Google Chrome/Mozilla Firefox/Internet Browser

HARDWARE REQUIREMENTS

1. Processor-Intel Core I5
2. RAM-8GB

TECHNICAL STACK

HTML

(SOME DESCRIPTION)

CSS

(SOME DESCRIPTION)

JAVA SCRIPT

(SOME DESCRIPTION)

ANY OTHER

(SOME DESCRIPTION).....

SAMPLE CODE

1.login.html:

```
<html>

<head>

  <title>online cricket website</title>

  <link rel="stylesheet" href="style.css">

</head>

<body>

  <nav>

    <table>

      <tr><td></td>

      <td><div class="logo">Hatrack</div></td>

      <td> &emsp;&emsp;&emsp;&emsp;&emsp;&emsp;&emsp;&emsp;&emsp;&emsp;&emsp;<ul>

        <li><a href="index.html" class="action">Home</a></li>

        <li><a href="login.html" class="action">Log

in</a></li>

        <li><a href="teams.html"

class="action">Teams</a></li>

        <li><a href="matches.html"

class="action">Matches</a></li>

        <li><a href="shop.html" class="action">Shop</a></li>

        <li><a href="cart.html" class="action">Cart</a></li>

      </ul></td></tr></table>

    </nav>

    <div class="loginbox">

      <h1 class="head"><u>LOGIN</u></h1>

      <form action="index.html">

        <b>USERNAME</b><br>

        <input type="text" placeholder="enter user name" required>

        <b>PASSWORD</b><br>
```

```

<input type="PASSWORD" placeholder="enter password" MINLENGTH="8" required>
<a href="index.html"><button>LOGIN</button></a><br>
</form>
<a href="signup.html" class="sign">Create a new user?</a>
</div>
</body>
</html>

```

2.Signup.html:

```

<html>
<head>
<title>online cricket website</title>
<link rel="stylesheet" href="style.css">
</head>
<body>
<nav>
<table>
<tr><td></td>
<td><div class="logo">Hatrack</div></td>
<td> &emsp;&emsp;&emsp;&emsp;&emsp;&emsp;&emsp;&emsp;<ul>
<li><a href="index.html" class="action">Home</a></li>
<li><a href="login.html" class="action">Log
in</a></li>
<li><a href="teams.html"
class="action">Teams</a></li>
<li><a href="matches.html"
class="action">Matches</a></li>
<li><a href="shop.html" class="action">Shop</a></li>
<li><a href="cart.html" class="action">Cart</a></li>
</ul></td></tr></table>
</nav>
<div class="loginbox">


```

```

        <h1 class="head"><u>SIGN-UP</u></h1>
<form action="login.html">
<b>USERNAME</b><br>
<input type="text" placeholder="enter user name" required>
<b>PASSWORD</b><br>
<input type="PASSWORD" placeholder="enter password" MINLENGTH="8" required>
<b>CONFORM PASSWORD</b><br>
<input type="PASSWORD" placeholder="re-enter password" MINLENGTH="8" required>
<b>E-MAIL ID</b><br>
<input type="email" placeholder="enter email-id" required>
<a href="login.html"><button>Signup</button></a>
</form>
</div>
</body>
</html>

```

3. Index.html:

```

<html>
<head>
<title>online cricket website</title>
<link rel="stylesheet" href="style.css">
</head>
<body>
<nav>
<table>
<tr><td></td>
<td><div class="logo">Hatrack</div></td>
<td> &emsp;&emsp;&emsp;&emsp;&emsp;&emsp;&emsp;&emsp;<ul>
<li><a href="index.html" class="action">Home</a></li>
<li><a href="login.html" class="action">Log
in</a></li>

```

```

class="action">Teams</a></li>
<li><a href="teams.html"
class="action">Matches</a></li>
<li><a href="shop.html" class="action">Shop</a></li>
<li><a href="cart.html" class="action">Cart</a></li>

```

```

</ul></td></tr></table>

```

```

</nav>

```

```

<br>

```

```

<div class="welcome">

```

```

<div class="heading"> welcome to Hatrick</div>

```

```

<div class="caption">Life is like Cricket Take Infinite wickets and face the pace to
win the Race</div>

```

```

</div>

```

```

<div class="sideheading">&#127951About CRICKET&#127951</div>

```

```

<p>Cricket is a bat-and-ball game played between two teams of eleven players each on
a field at the centre of which is a 22-yard (20-metre) pitch with a wicket at each end,each
comprising two bails balanced on three stumps. The game proceeds when a player on the
fielding team, called the bowler, "bowls" (propels) the ball from one end of the pitch towards
the wicket at the other end, with an "over" being completed once they have legally done so
six times.The batting side has one player at each end of the pitch, with the player at the
opposite end of the pitch from the bowler aiming to strike the ball with a bat. The batting side
scores runs either when the ball reaches the boundary of the field, or when the two batters
swap ends of the pitch, which results in one run. The fielding side's aim is to prevent run-
scoring and dismiss each batter (so they are "out", and are said to have "lost their
wicket").Means of dismissal include being bowled, when the bowled ball hits the stumps and
dislodges the bails, and by the fielding side either catching a hit ball before it touches the
ground, or hitting a wicket with the ball before a batter can cross the crease line in front of the
wicket to complete a run.When ten batters have been dismissed, the innings ends and the
teams swap roles.

```

```

</p>

```

```

<div class="sideheading">&#127951About Us&#127951</div><p>

```

```

The project is about cricket related website. Now-a-days cricket is a popular game in our
daily life. This website will display the teams which are playing cricket and players involved
in the respective teams. Mainly there is no particular site to buy cricket related things. This
website provides the cricket related things at reasonable cost. The main advantage of this
website is to know about match fixtures and their results. </p>

```

```

<p>

```

This website displays a home page and there will be a login page. If the user doesn't log in then user has to sign-up. The home page contains teams (for every team there will be players list and details about the players), match fixtures, points tables of tournaments, cricket shop, the cart and payment. In match fixtures there will be details about the match and its venue and the match timings. The user should add the interested items to the cart. After adding the items to the cart, the user should proceed the payment.</p>

</body>

</html>

4.Style.css:

```
nav
{
    background-color: rgb(49, 8, 49);
    height: 80px;
    width: 100%;
}
div.logo
{
    color: whitesmoke;
    font-size: 40px;
    font-family: 'Gill Sans', 'Gill Sans MT', Calibri, 'Trebuchet MS', sans-serif;
    line-height: 80px;
    padding: 0 100px;
    font-weight:bold ;
}
nav ul
{
    float: right;
    margin-right: 20px;
    margin-bottom: 0;
}
nav ul li
{
    display: inline-block;
    line-height: 80px;
    margin: 0 5px;
    padding-top: -10px;
}
nav ul li a{
    color: whitesmoke;
    font-size: 17px;
    padding: 7px 13px ;
    border-radius: 3px;
    text-transform: uppercase;
    text-decoration: none;
}
a:hover
{
```

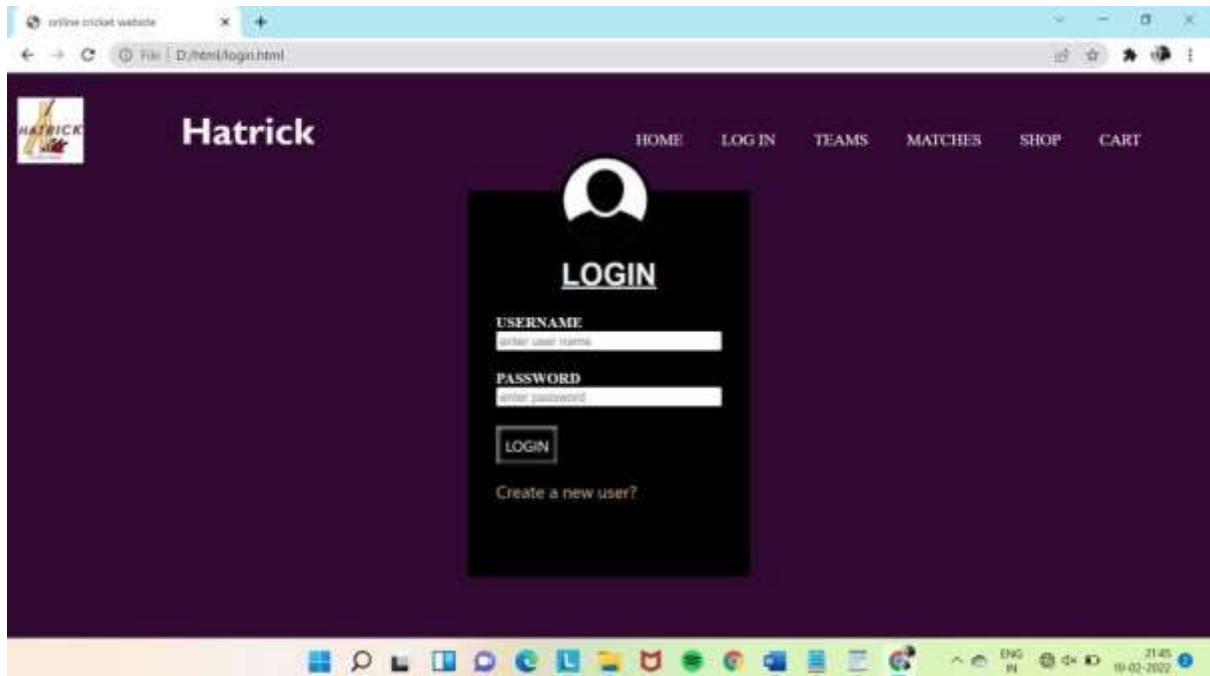
```

        background-color: #1b9bff;
        transition: 0.5s;
    }
    div.loginbox
    {
        width:300px;
        height: 410px;
        background-color:black;
        color:white;
        top: 50%;
        left: 50%;
        position: absolute;
        transform: translate(-50%,-50%);
        box-sizing: border-box;
        margin-top: 30px;
        padding: 70px 30px;
    }
    .avatar
    {
        width: 100px;
        height: 100px;
        border-radius: 50%;
        position: absolute;
        top: -10%;
        left:32%;
    }
    .head
    {
        margin: 0;
        padding: 0;
        text-align: center;
        font-family: sans-serif;
        color:whitesmoke ;
        text-decoration: none;
        margin-bottom: 10%;
    }
    div.loginbox input
    {
        width: 100%;
        margin-bottom: 20px;
    }

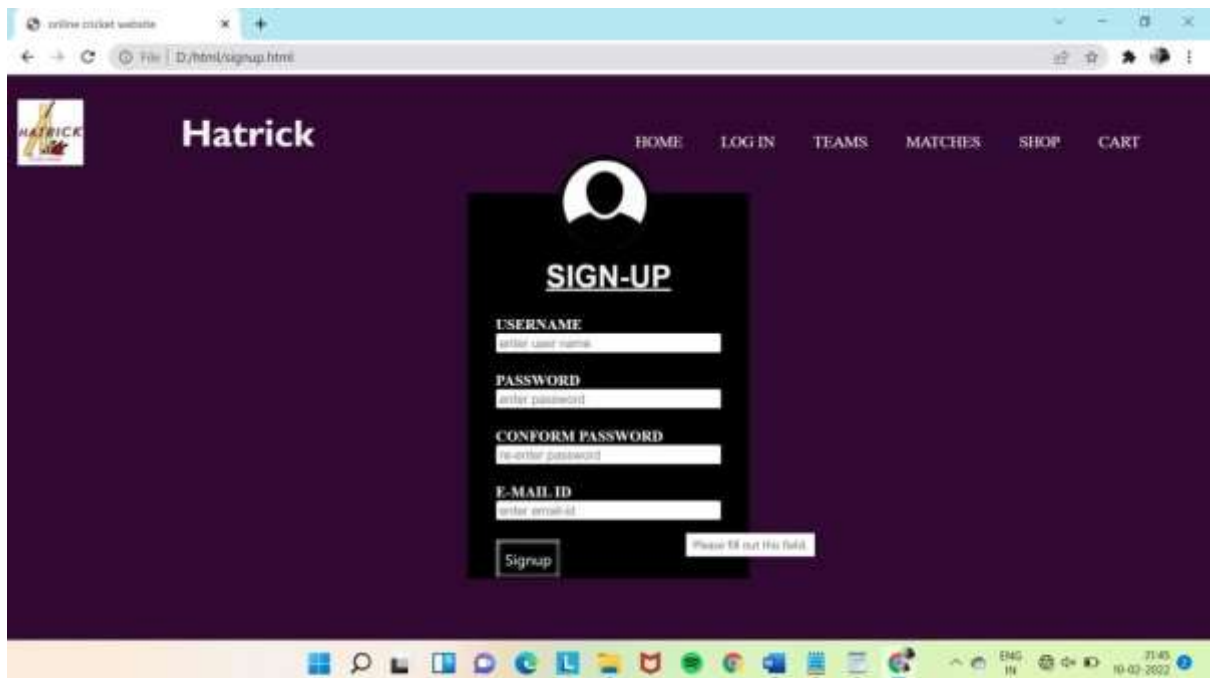
```

7.SCREEN SHOTS

1.LOGINPAGE:



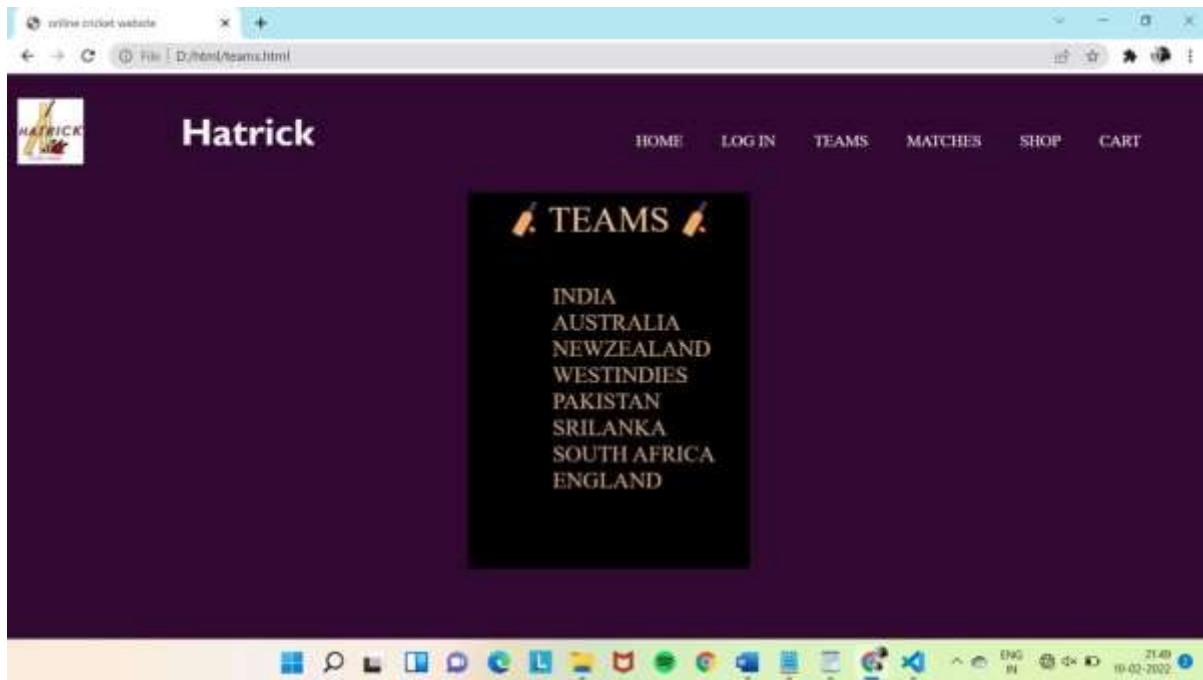
2.SIGNUP PAGE:



3.HOMEPAGE:

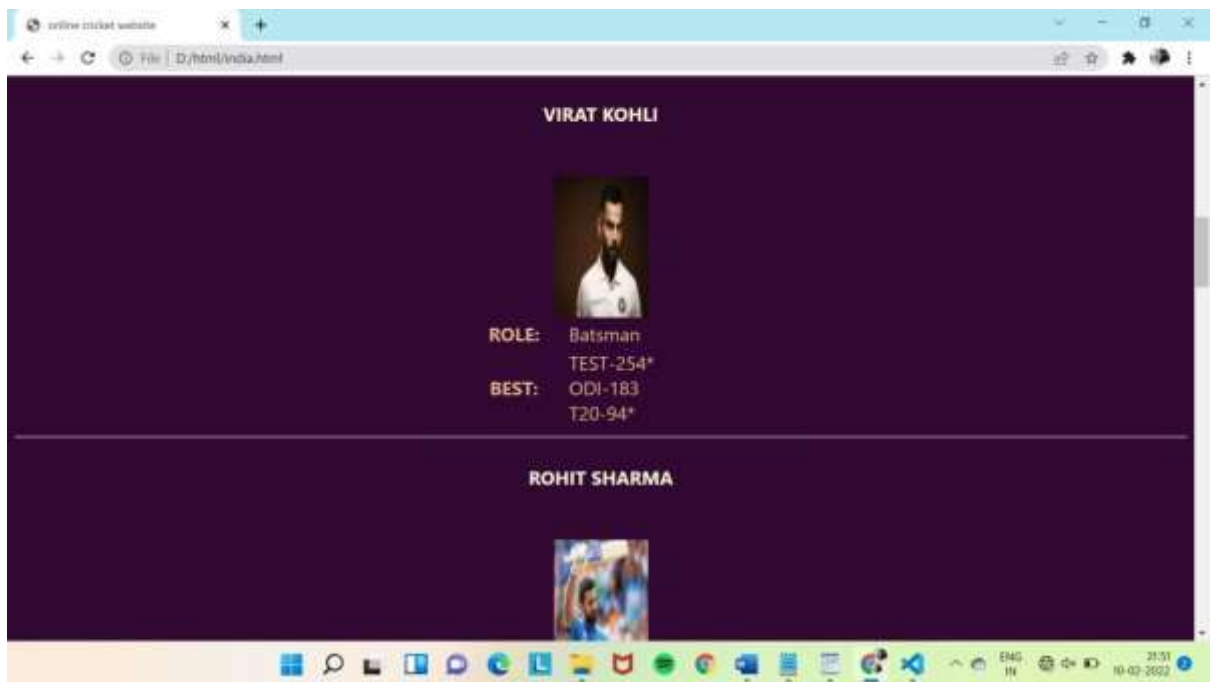
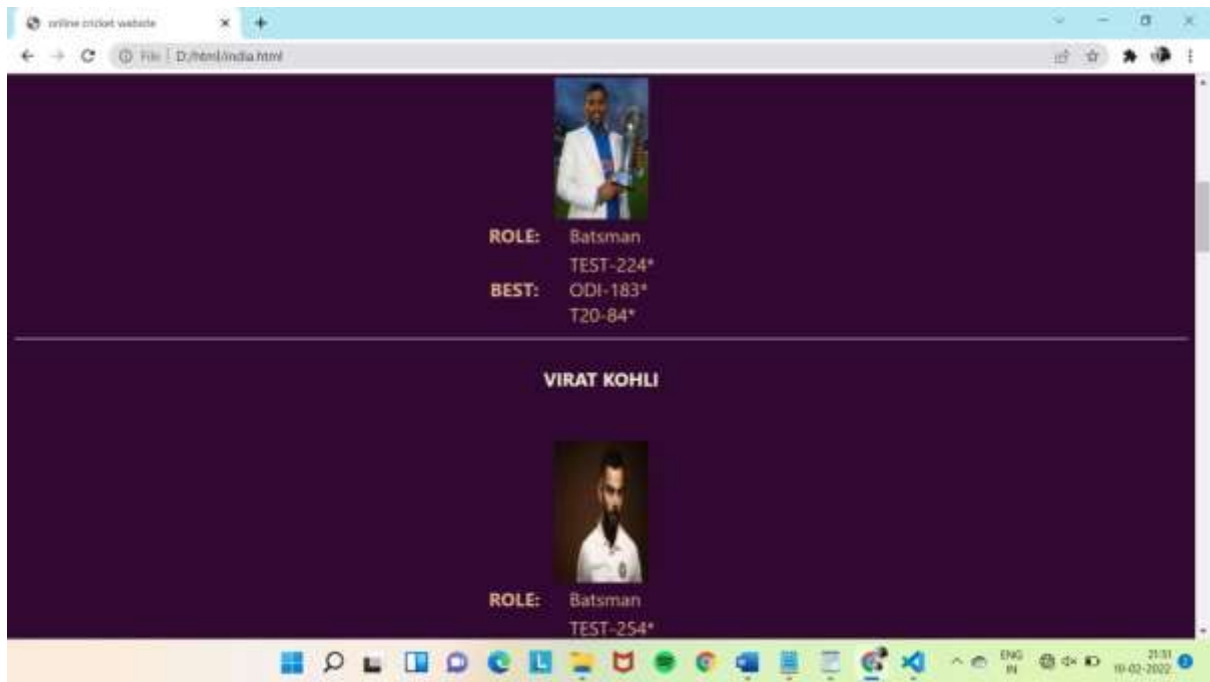


TEAMS PAGE:




INDIA TEAM:






online cricket website

File D:/html/india.html



ROLE: Batsman
TEST: 212
BEST: ODI-264
T20-118

K.L. RAHUL




ROLE: Batsman
TEST: 199
BEST: ODI-112
T20-110

Windows taskbar: 21:52 10-02-2022

online cricket website


File D:/html/india.html

RISHABH PANT



ROLE: Batsman
TEST: 199
BEST: ODI-112
T20-110

RAVINDRA JADEJA



Windows taskbar: 21:55 10-02-2022


online cricket website

File | D:\html\india.html



ROLE: ALL-ROUNDER
TEST-100&7/48
BEST: ODI-87&5/36
T20-44* &3/48

Y.CHAHAL




ROLE: Bowler

Windows taskbar: 21:56 10-02-2022


online cricket website

File | D:\html\india.html



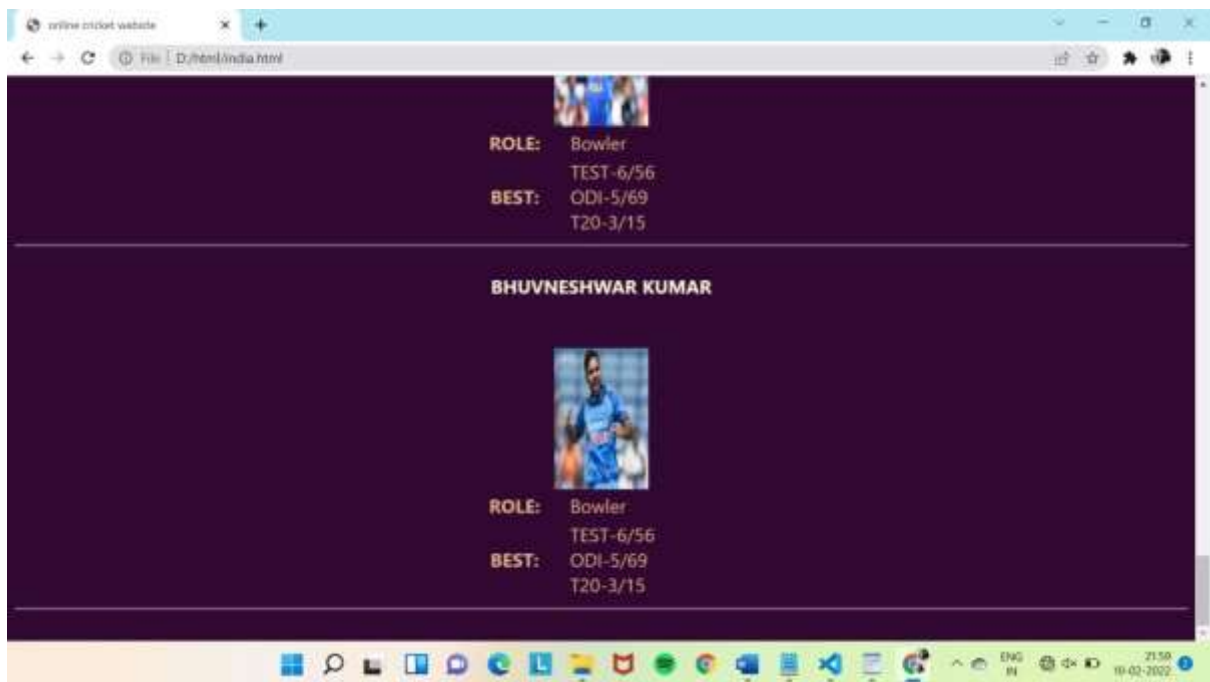
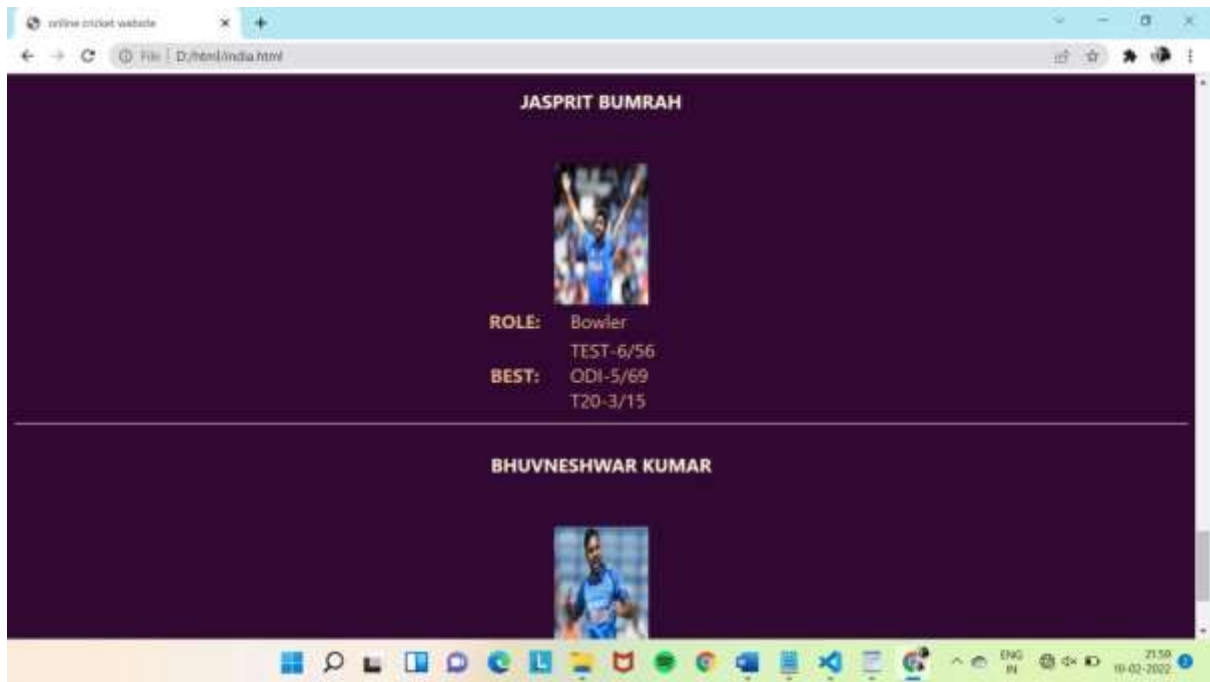
ROLE: Bowler
TEST-6/27
BEST: ODI-5/27
T20-3/11

MOHAMMMAD SHAMI

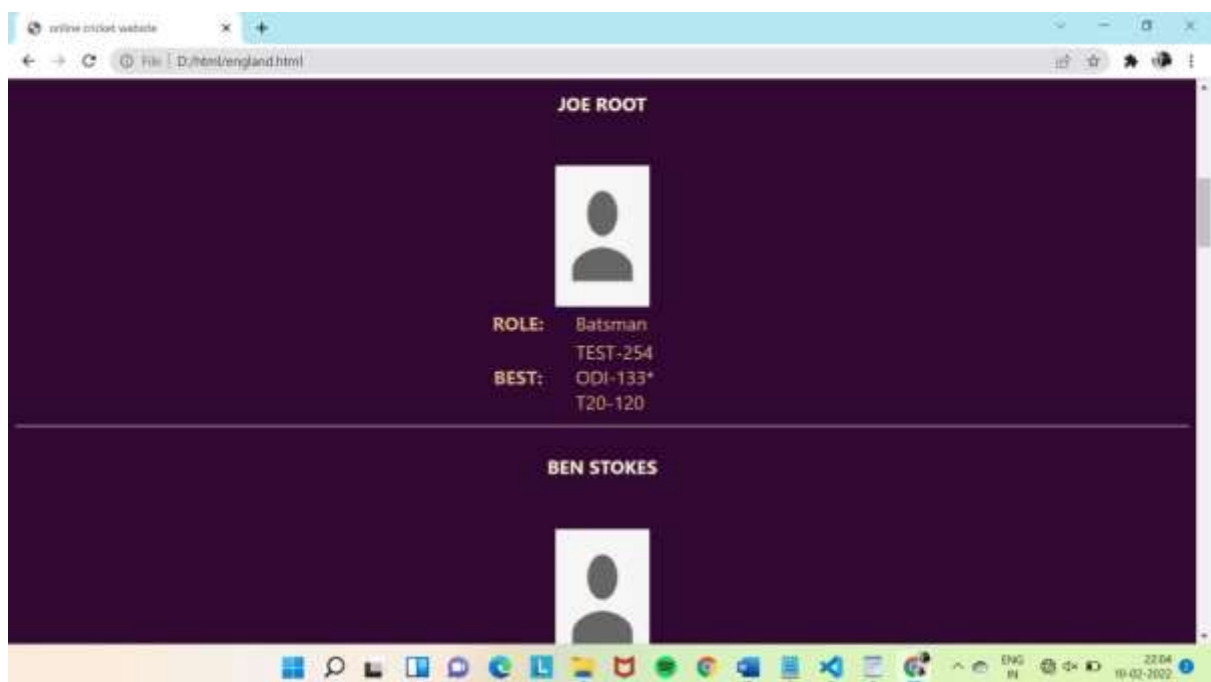


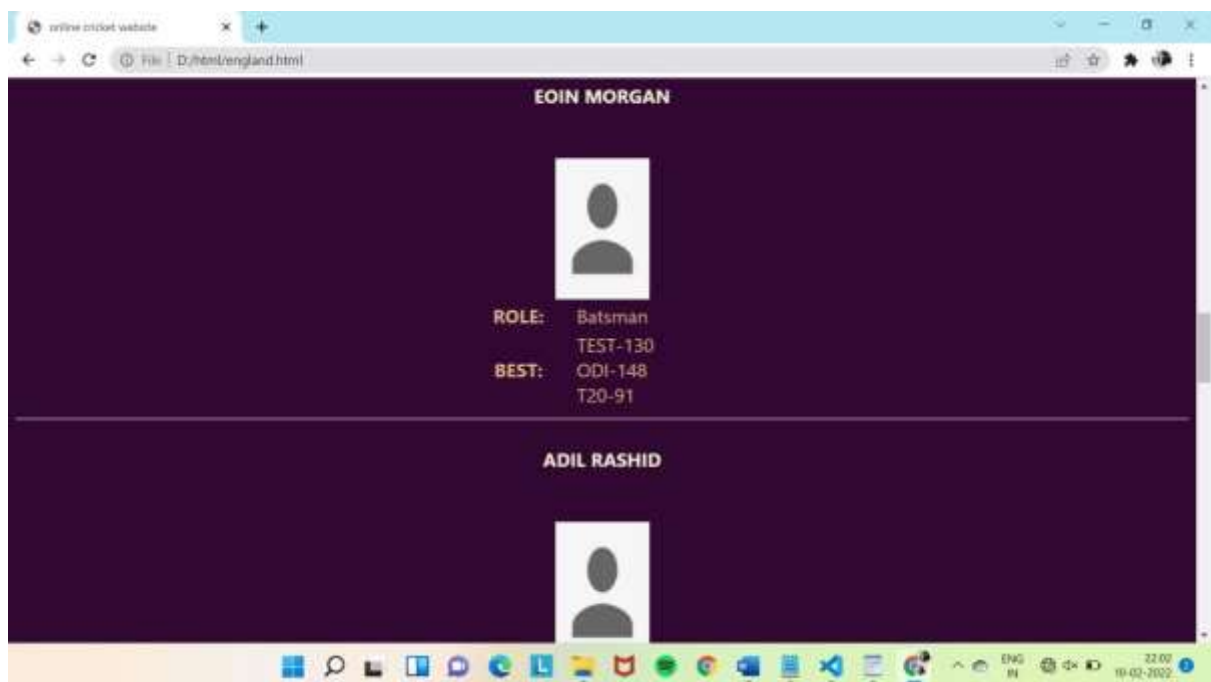
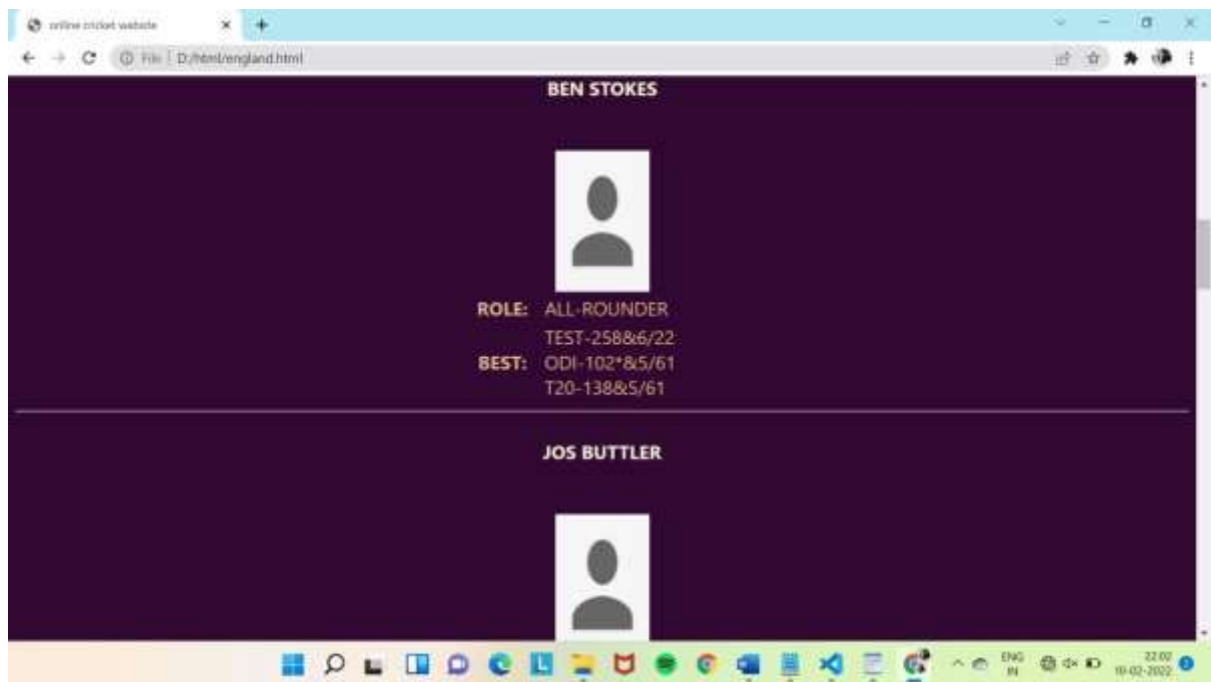
ROLE: Bowler
TEST-6/56
BEST: ODI-5/69
T20-3/15

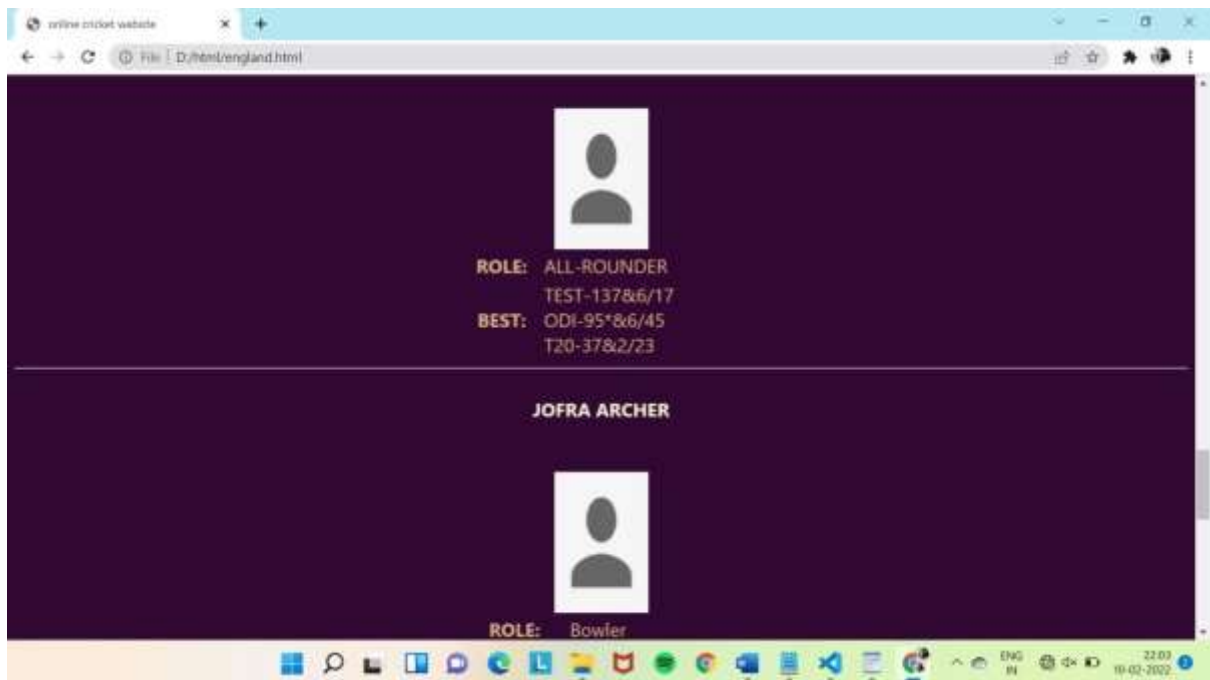
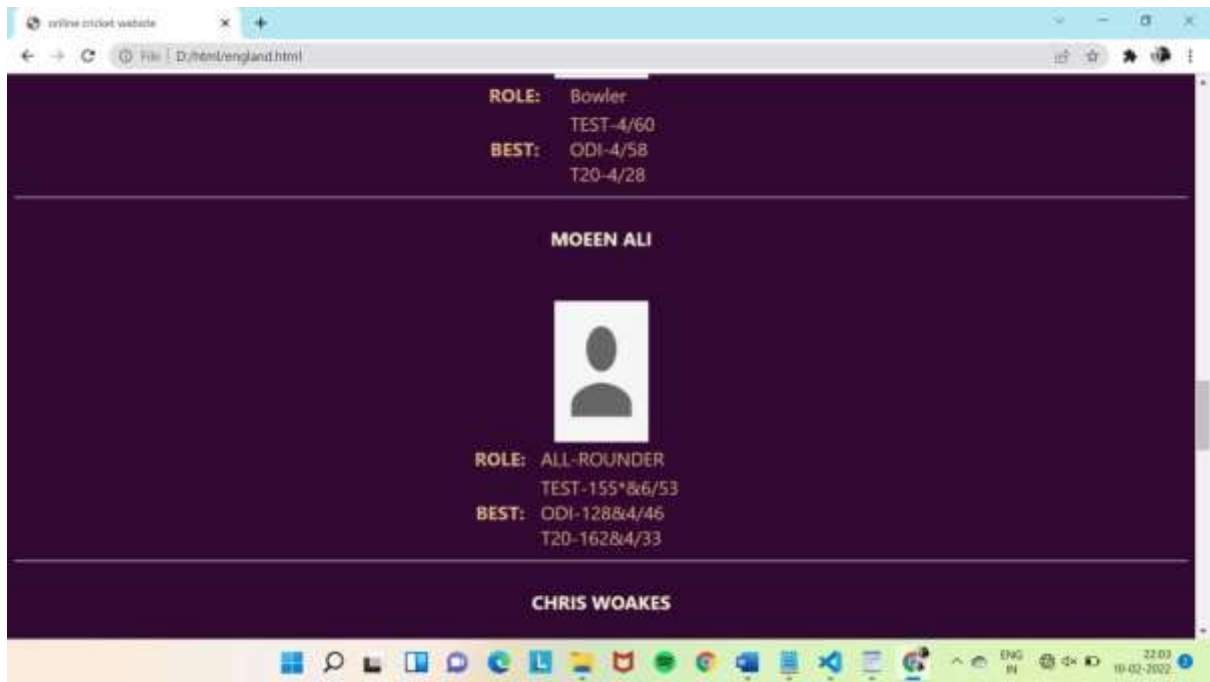
Windows taskbar: 21:57 10-02-2022

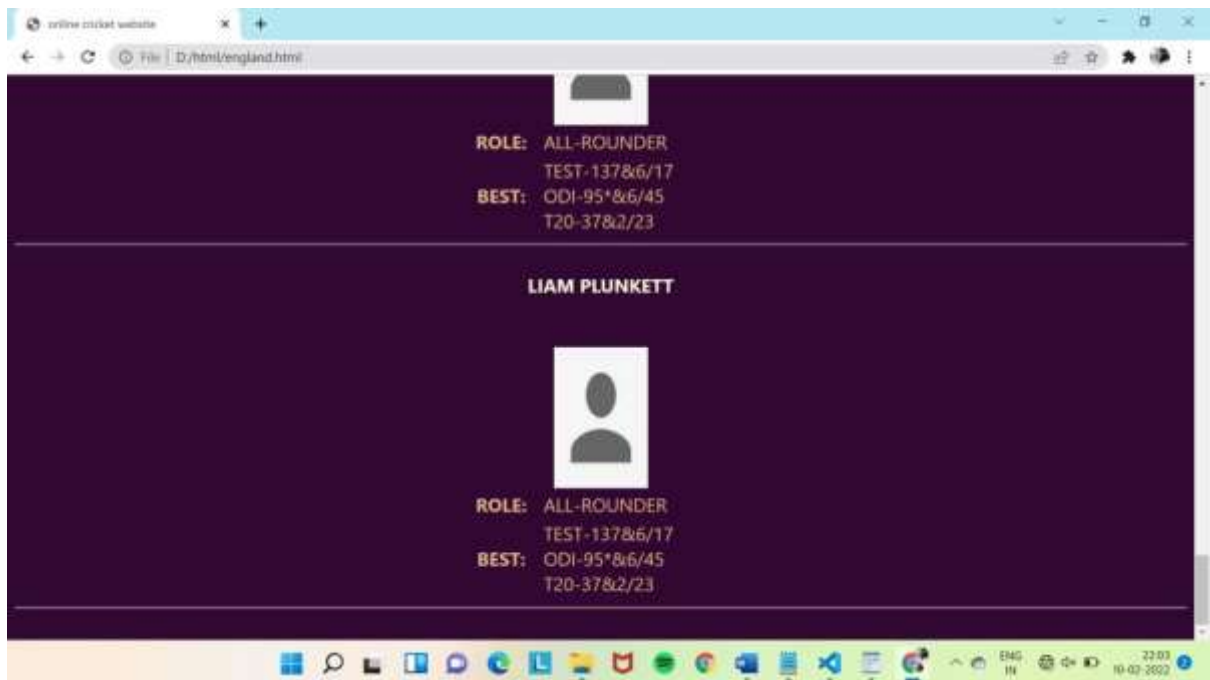
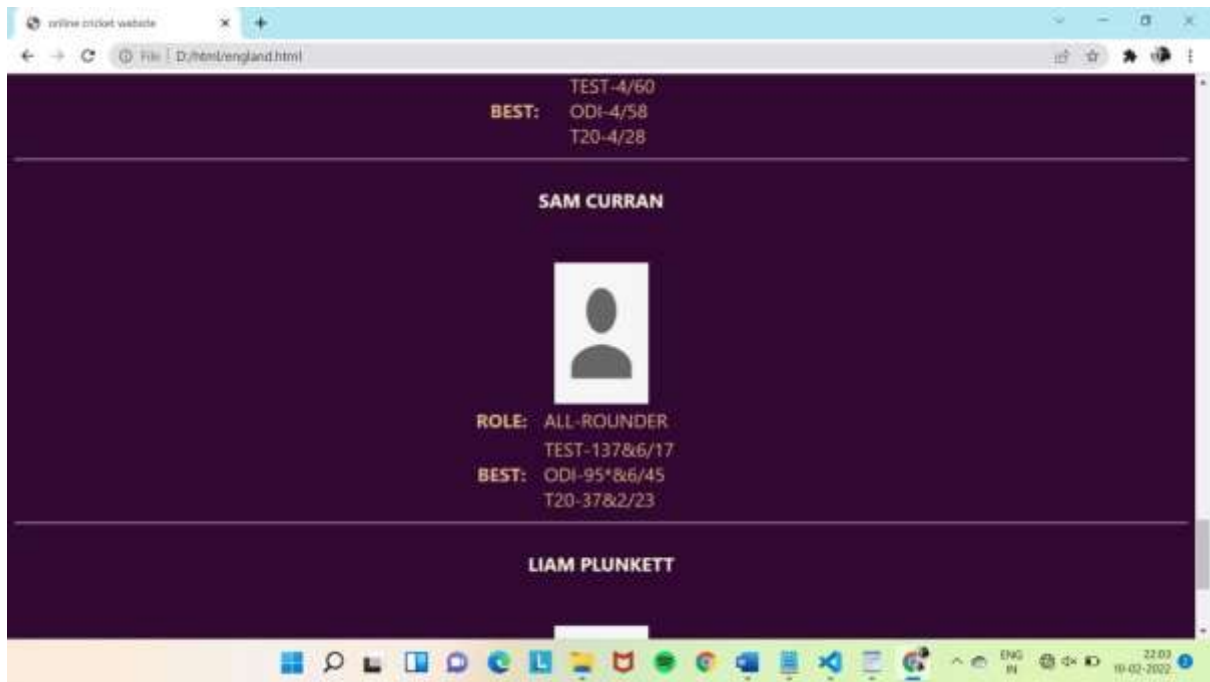


ENGLAND TEAM:





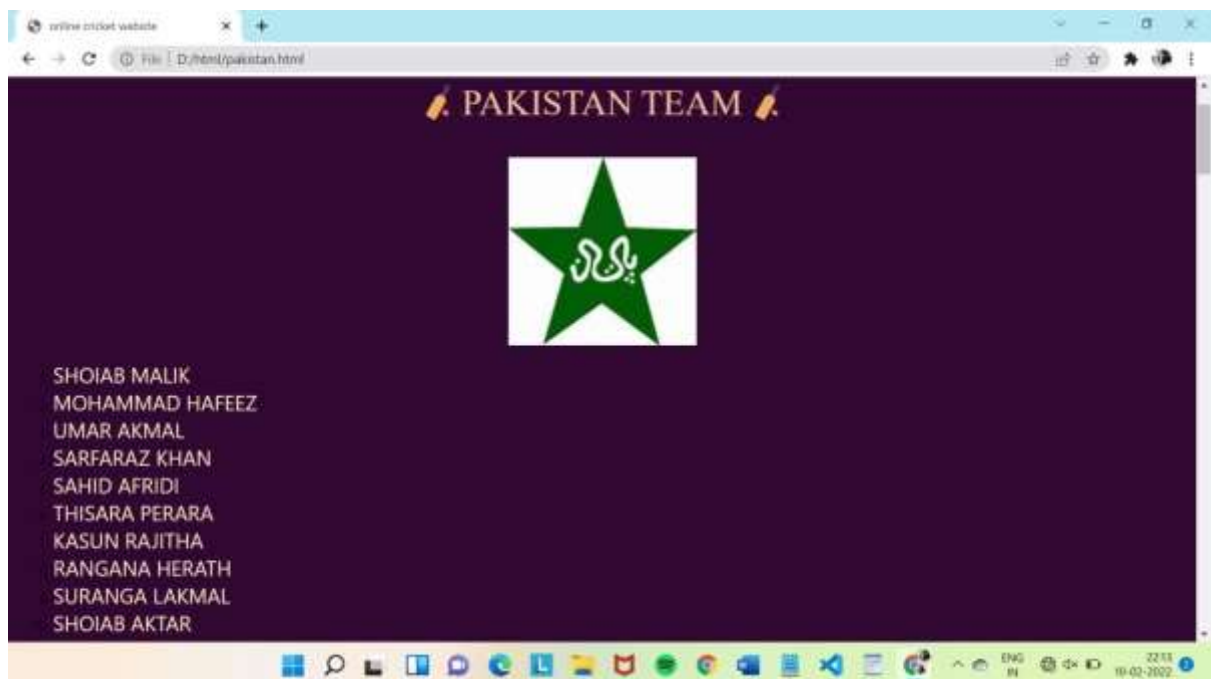




AUSTRALIA TEAM:



PAKISTAN TEAM:



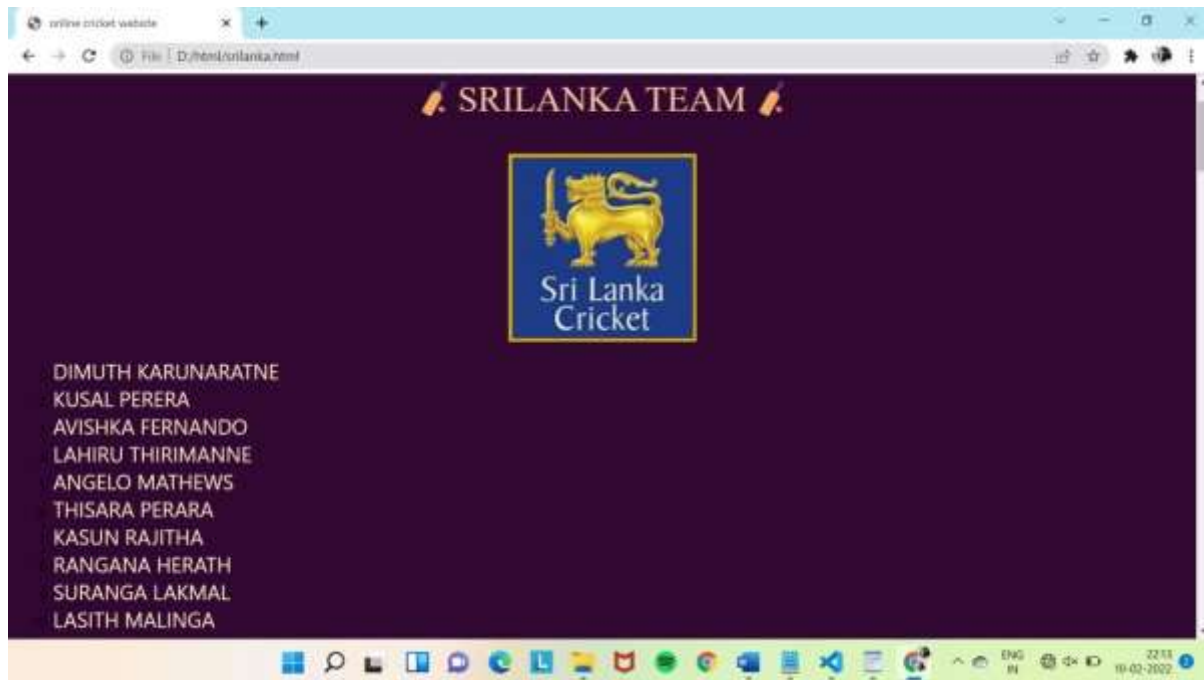
WESTINDIES TEAM:



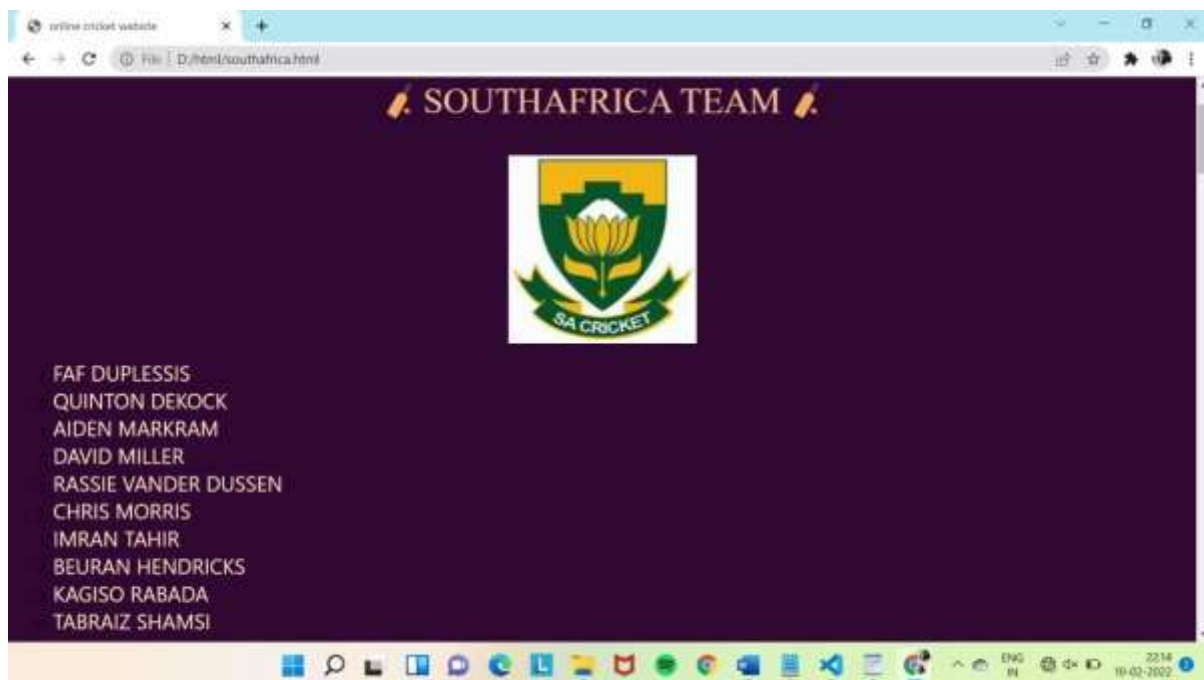
NEWZEALAND TEAM:



SRILANKA TEAM:



SOUTH AFRICA TEAM:



MATCHES PAGE:

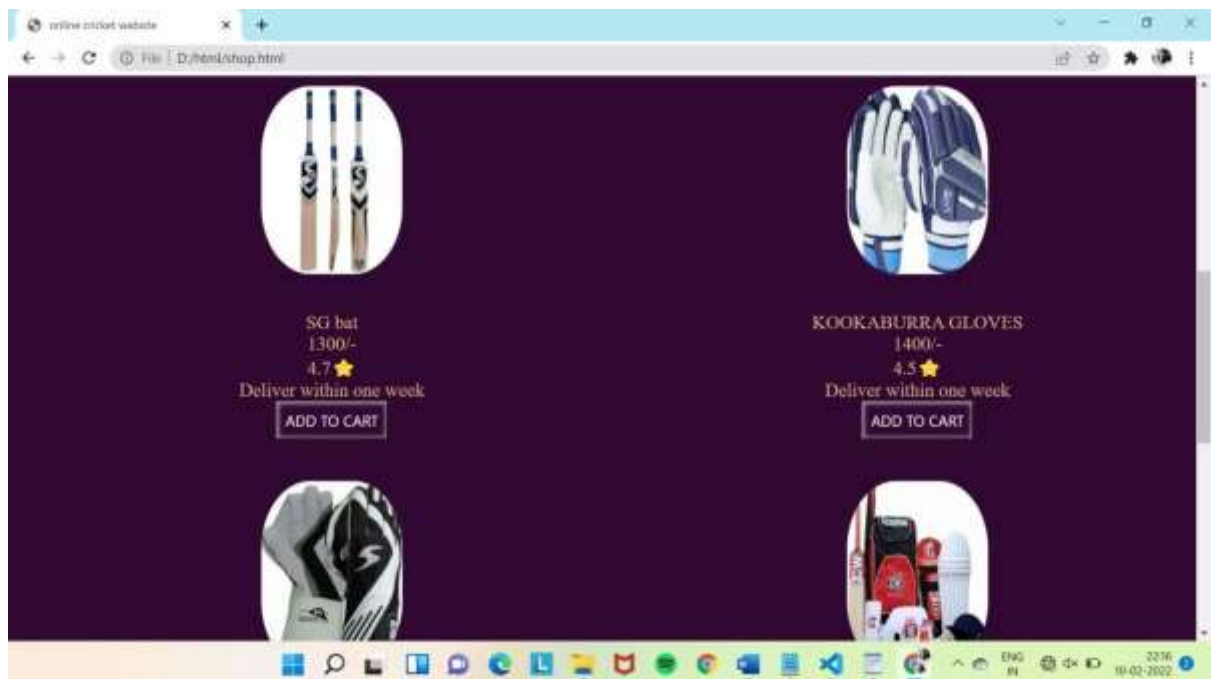
The screenshot shows the Hatrick website's matches page for Friday, December 3, 2021. The website has a dark purple header with the Hatrick logo on the left and navigation links (HOME, LOG IN, TEAMS, MATCHES, SHOP, CART) on the right. Below the header, the word "MATCHES" is displayed in a stylized font with cricket bats on either side. A white bar with the date "FRI, DEC 03 2021" in purple text separates the header from the match list. The match list is on a dark purple background with white text. It includes three matches: England vs England Lions at 5:30 AM, Sri Lanka vs West Indies at 1:30 AM, and Team Abu Dhabi vs Bangla Tigers at 7:30 AM. The Windows taskbar at the bottom shows the date as 19-02-2022.

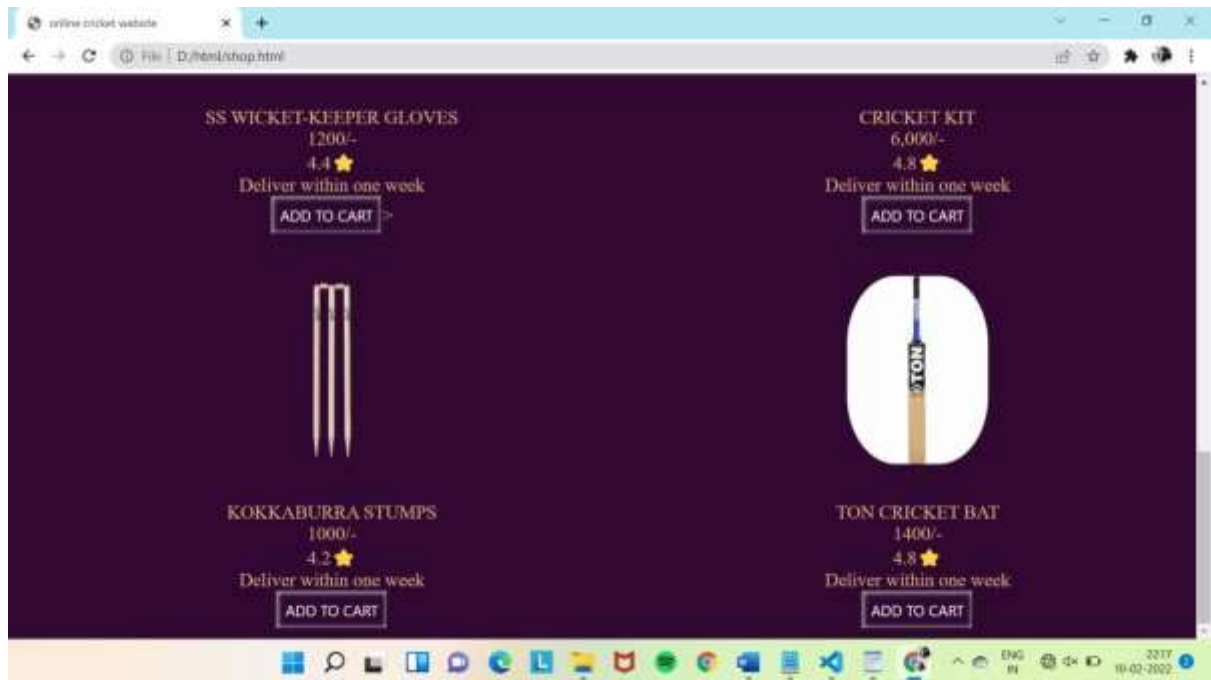
FRI, DEC 03 2021	
5:30 AM	England vs England Lions at Brisbane 4-day Warmup Match, Day 4, England lions tour of Australia, 2021
1:30 AM	Sri Lanka vs West Indies at Galle 2nd Test, Day 5 West Indies tour of Sri Lanka, 2021
7:30 AM	Team Abu Dhabi vs Bangla Tigers at Abhi Dhabhi Eliminator, T10 League 2021-22

The screenshot shows the Hatrick website's matches page for Saturday, December 4, 2021. The layout is identical to the previous screenshot, with the date "SAT, DEC 04 2021" displayed in a white bar. The match list includes three matches: Team Abu Dhabi vs Bangla Tigers at 7:30 AM, England vs England Lions at 5:30 AM, and Sri Lanka vs West Indies at 1:30 AM. The Windows taskbar at the bottom shows the date as 19-02-2022.

SAT, DEC 04 2021	
7:30 AM	Team Abu Dhabi vs Bangla Tigers at Abhi Dhabhi Eliminator, T10 League 2021-22
5:30 AM	England vs England Lions at Brisbane 4-day Warmup Match, Day 5, England lions tour of Australia, 2021
1:30 AM	Sri Lanka vs West Indies at Galle 2nd Test, Day 5 West Indies tour of Sri Lanka, 2021
7:30 AM	TBC VS TBC at Abhi Dhabhi 3rd Place Play-off, T10 League 2021-22

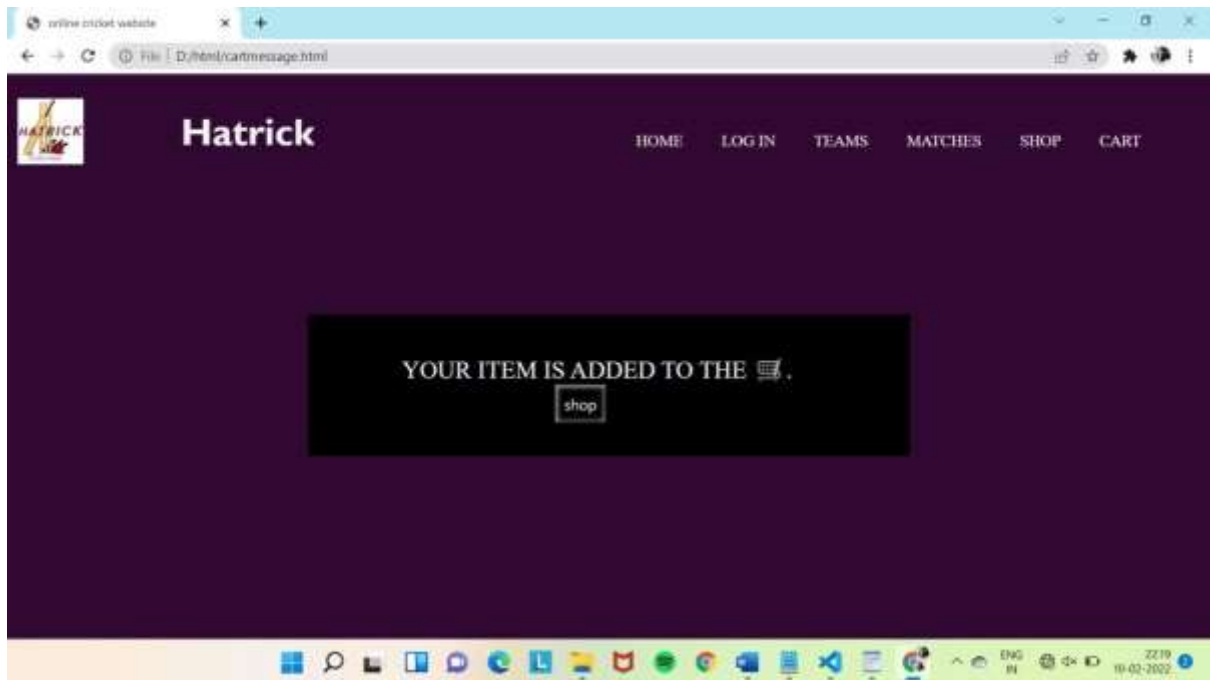
SHOP PAGE:



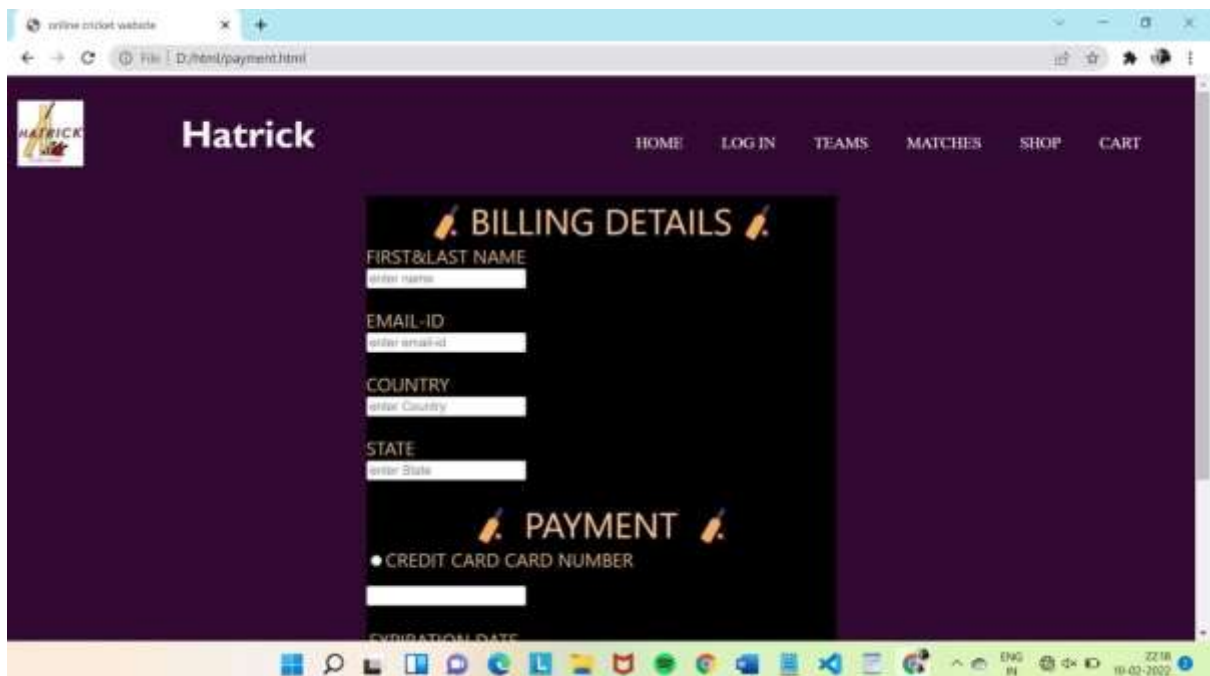


CART PAGE:





PAYMENT PAGE:



online cricket website

File D:/html/payment.html

EMAIL-ID

COUNTRY

STATE

PAYMENT

• CREDIT CARD CARD NUMBER

EXPIRATION DATE
MONTH YEAR
JAN 2020
CVV

• CASH ON DELIVERY

Windows taskbar: 22:18 10-02-2022

