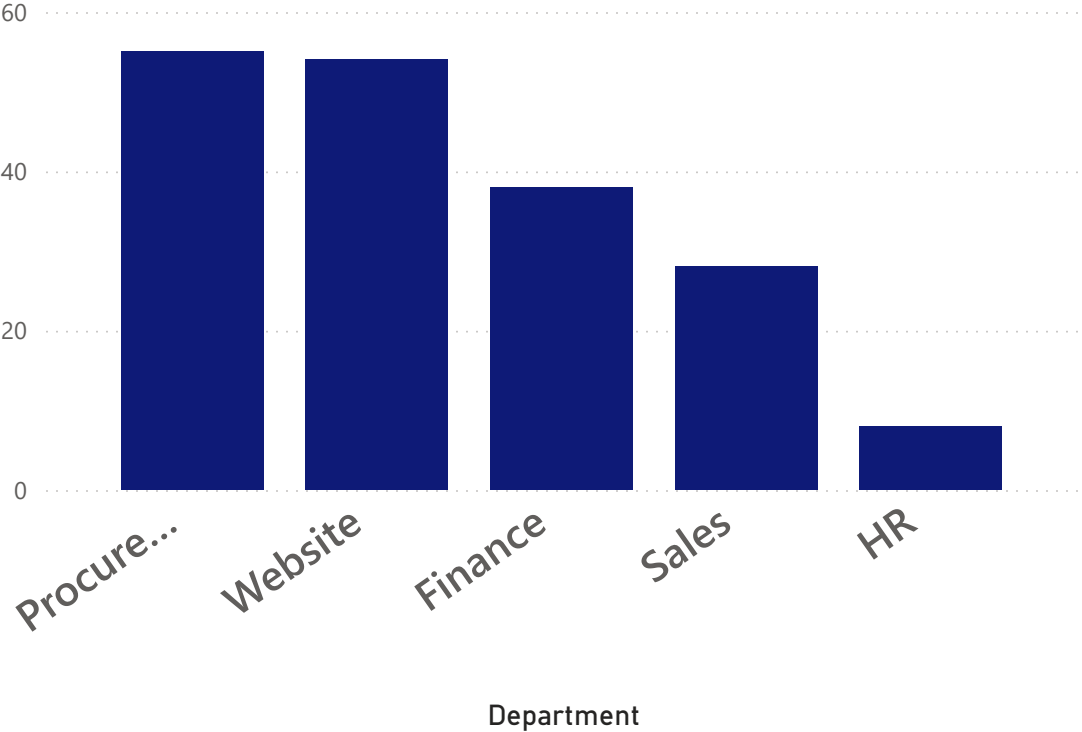
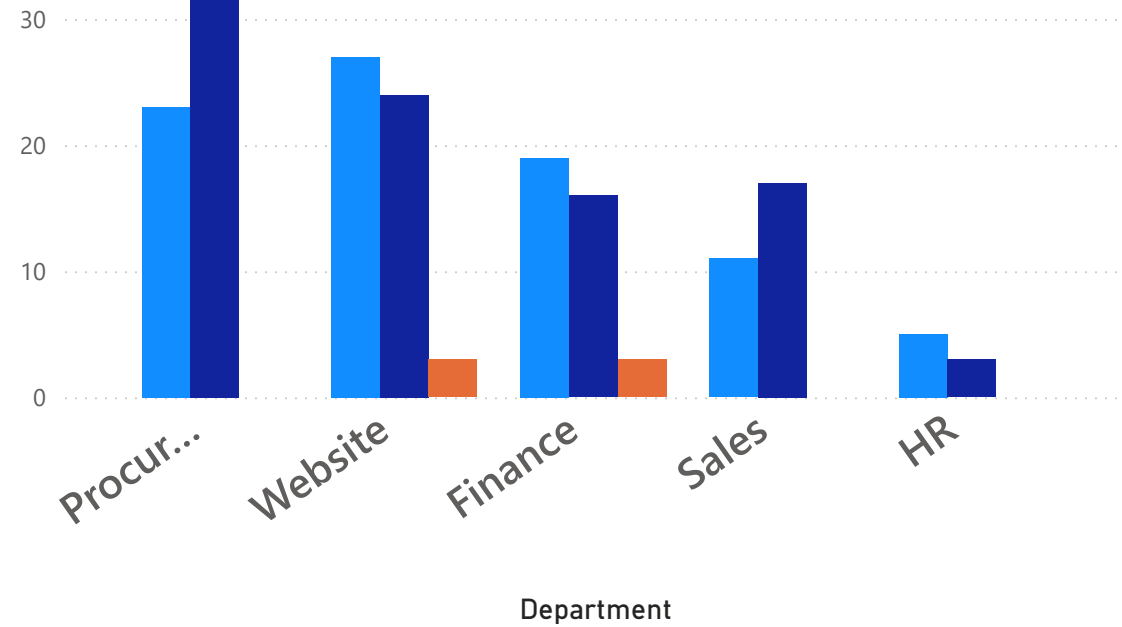


Head count by Department

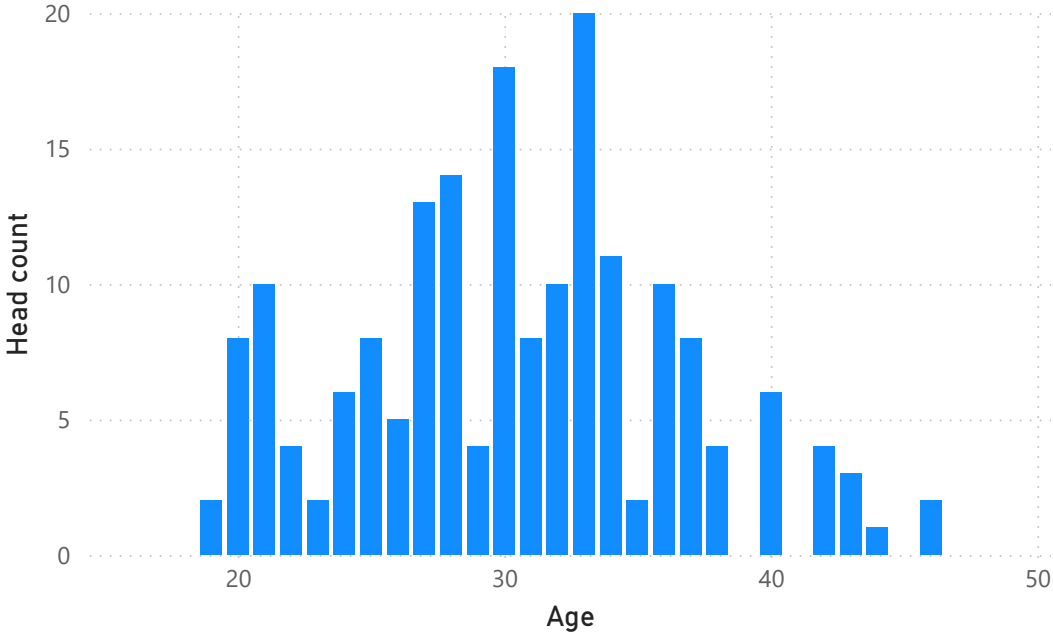


Head count by Department and Gender

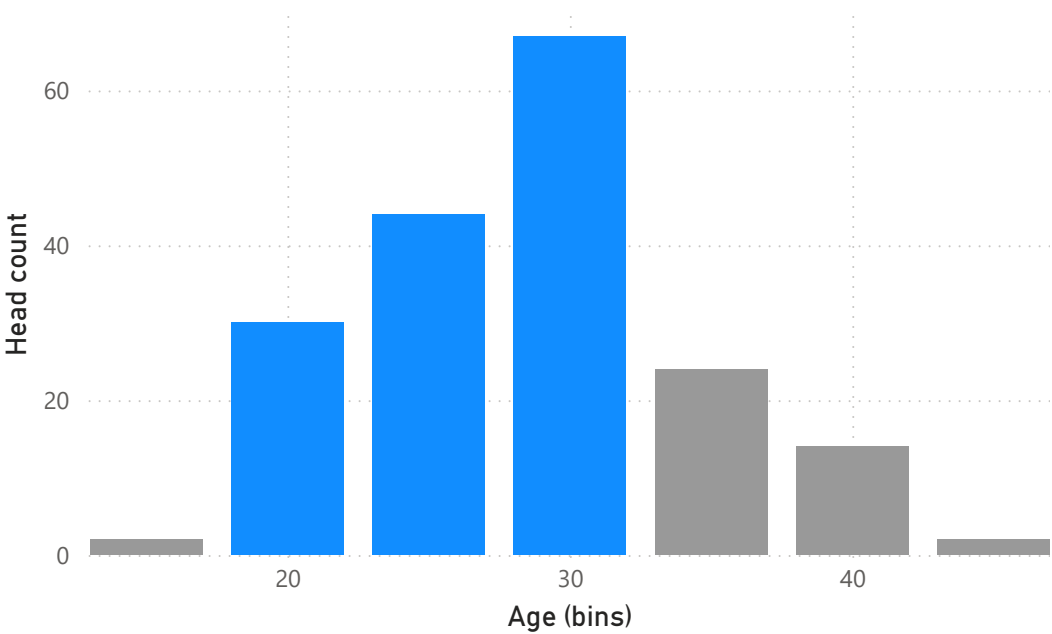
Gender ● Female ● Male ● Other



Head count by Age



Head count by Age (bins)



Department	Min Salary	Max Salary	Average salary
Finance	\$48,170	115440	72,472.63
HR	\$45,510	119110	89,650.00
Procurement	\$37,920	115920	82,345.00
Sales	\$36,040	112780	67,866.43
Website	\$33,920	118840	78,753.70
<b>Total</b>	<b>\$33,920</b>	<b>119110</b>	<b>77,366.52</b>

Country

☒ IND

☐ NZ



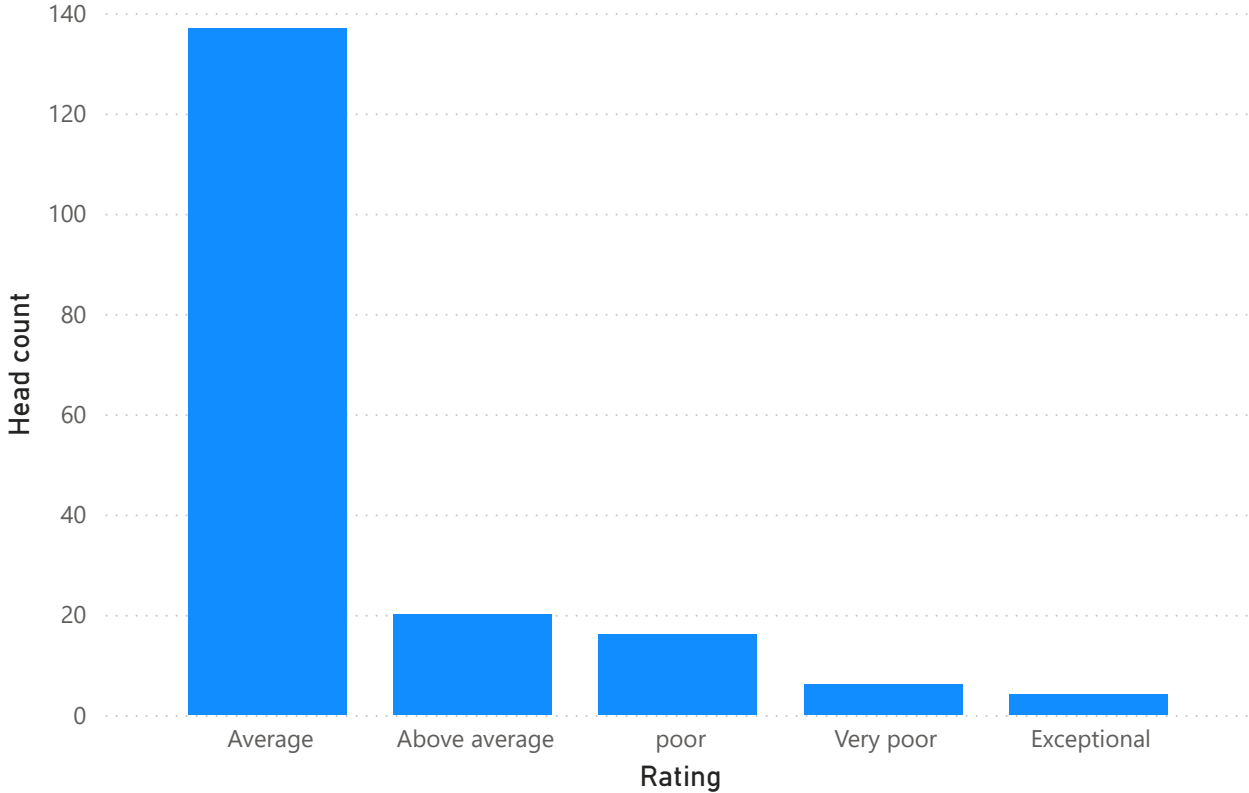
INDIA

Name	Sum of Salary	Gender
Anjushri Chandiramani	\$1,19,110	Female
Kaishori Harathi Kateel	\$1,18,100	Female
Lalitchandra Vadali	\$1,18,840	Male
Sarayu Ragunathan	\$1,15,920	Male
Vasavi Veeravasarpu	\$1,15,440	Female
Total	\$5,87,410	

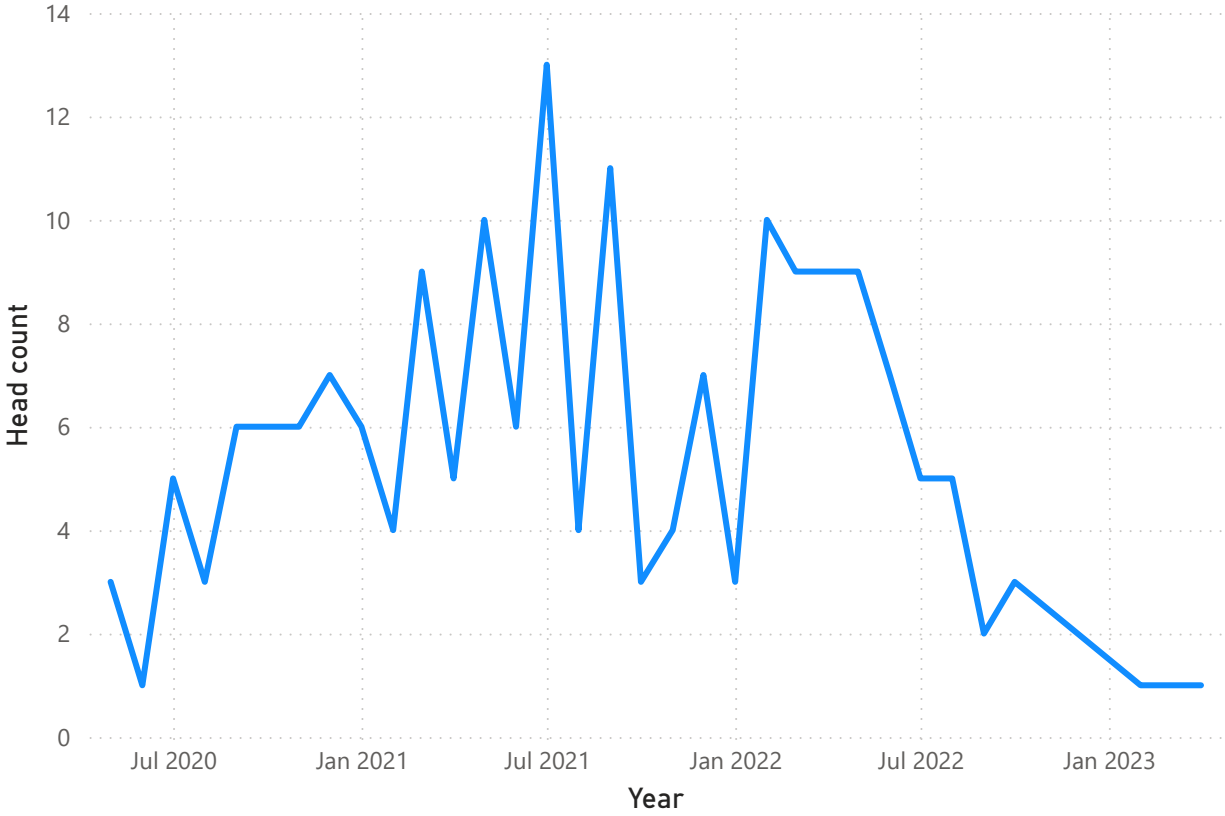
NZ

Name	Sum of Salary	Gender
Anjushri Chandiramani	\$1,19,110	Female
Ewart Laphorn	\$1,19,110	Female
Kaishori Harathi Kateel	\$1,18,100	Female
Lalitchandra Vadali	\$1,18,840	Male
Tawnya Tickel	\$1,18,840	Male
Valentia Etteridge	\$1,18,100	Female
Total	\$7,12,100	

Head count by Rating



Head count by Year, Quarter and Month



First Let... 

- ☐ A
- ☐ B
- ☐ C
- ☐ D
- ☐ E
- ☐ F
- ☐ G
- ☐ H
- ☐ I
- ☐ J
- ☐ K
- ☐ L
- ☐ M
- ☐ N
- ☐ O

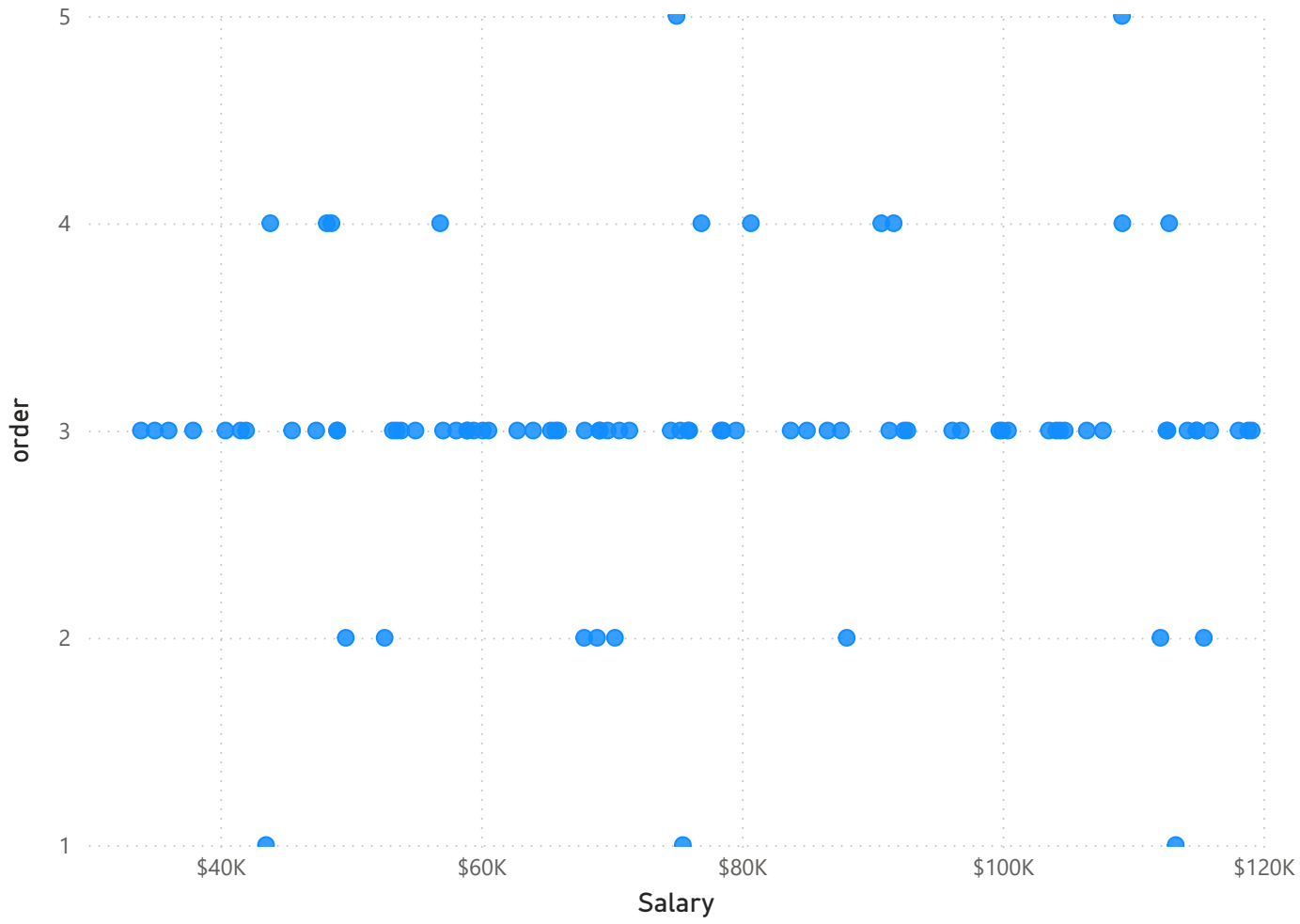
Name	Rating	Date Joined	Sum of Salary
Sahaj Jonnalagadda	Average	04 May 2021	\$1,04,410
Sahas Sanabhi Shrikant	Average	01 July 2021	\$1,06,460
Sameer Shashank Sapra	Average	15 December 2020	\$75,880
Sarayu Ragunathan	Average	29 September 2020	\$1,15,920
Sarojini Naueshwara	Average	16 August 2022	\$1,14,180
Sartaj Probal	Average	29 January 2022	\$1,04,120
Sawini Chandan	Exceptional	30 April 2021	\$1,09,160
Shari McNee	Average	15 February 2021	\$75,880
Shattesh Utpat	Average	20 May 2022	\$57,090
Shayne Stegel	poor	19 June 2022	\$70,270
Shevantilal Muppala	Average	17 August 2021	\$1,04,770
Shiuli Sapna	Average	29 November 2020	\$47,360
Shubhra Potla	Average	27 February 2022	\$33,920
Shulabh Qutub Sundaramoorthy	Average	25 August 2021	\$78,540
Sibyl Dunkirk	Average	05 September 2022	\$86,570
Simon Kembery	Average	08 March 2021	\$99,750
Sravanthi Chalaki	poor	22 March 2021	\$88,050
Sreenivasa Naik Gudiwada	Average	28 December 2021	\$36,040
Subbarao Malladi	Average	30 August 2020	\$54,970
Suchira Bhanupriya Tapti	Average	11 May 2020	\$34,980
Sukhdev Nageshwar	Average	25 October 2020	\$96,140
Suman Katte	Above average	29 May 2020	\$48,170
Total			\$17,42,630

22

Head count



Salary and order



92

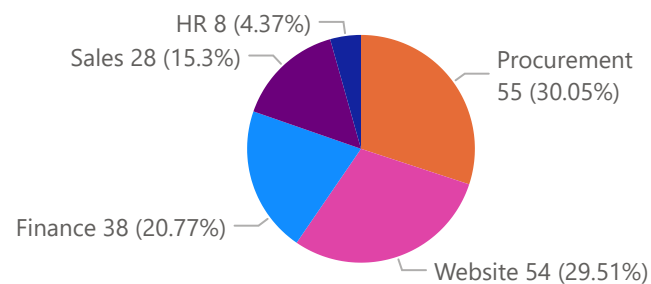
Head count

77.37K

Average salary

INDIA

### Head count by Department



Name	Sum of Salary	Gender
Anjushri Chandiramani	\$1,19,110	Female
Kaishori Harathi Kateel	\$1,18,100	Female
Lalitchandra Vadali	\$1,18,840	Male
Sarayu Ragunathan	\$1,15,920	Male
Vasavi Veeravasarpu	\$1,15,440	Female
Total	\$5,87,410	

91

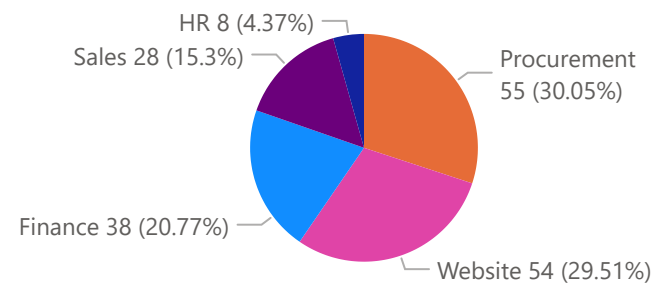
Head count

77.37K

Average salary

NEW ZEALAND

### Head count by Department



Name	Sum of Salary	Gender
Anjushri Chandiramani	\$1,19,110	Female
Ewart Laphorn	\$1,19,110	Female
Kaishori Harathi Kateel	\$1,18,100	Female
Lalitchandra Vadali	\$1,18,840	Male
Tawnya Tickel	\$1,18,840	Male
Valentia Etteridge	\$1,18,100	Female
Total	\$7,12,100	