

Credit Card Transaction Report

Q4

Q1

Q2

Q3

Week_Start_Date

All

Revenue

57M

Transaction Amount

46M

Total Interest

8M

Transaction Count

667K

Low

4.06K

Med

3.20K

High

3.03K

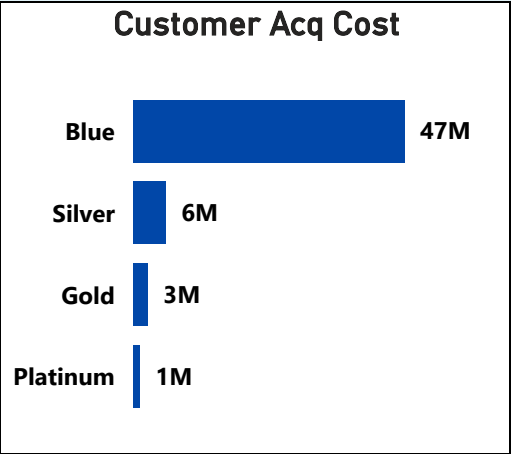
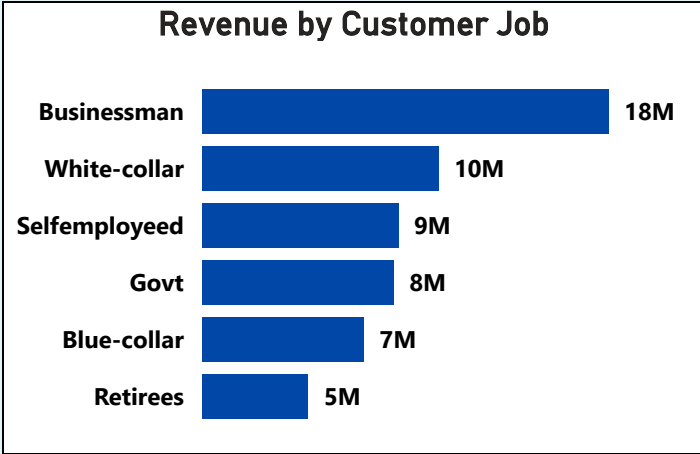
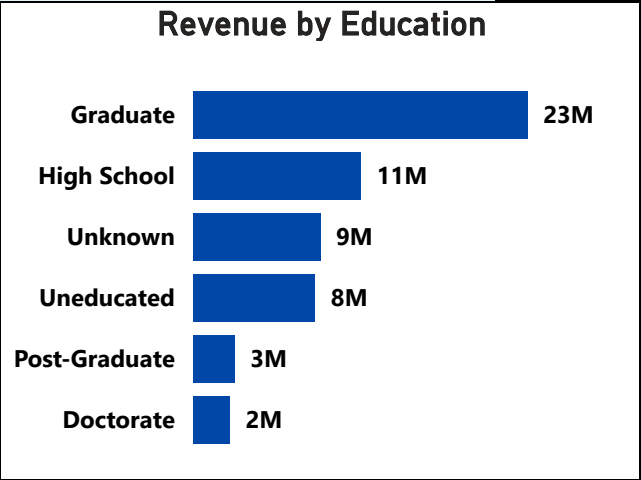
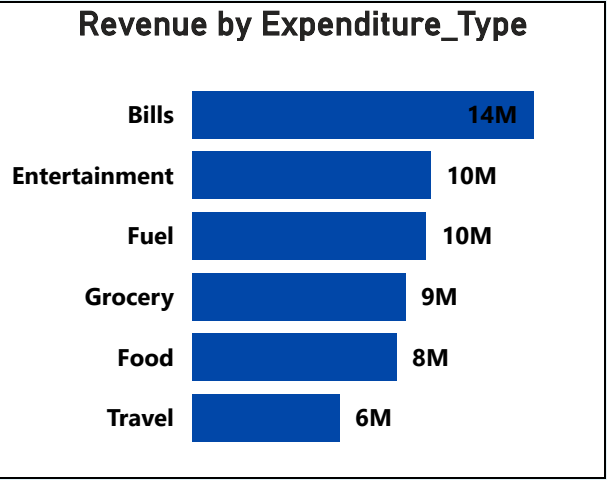
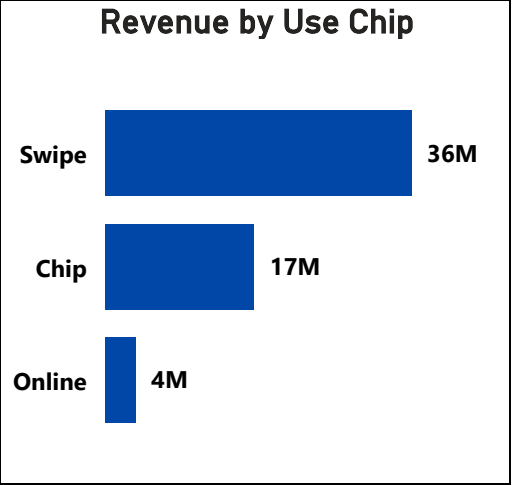
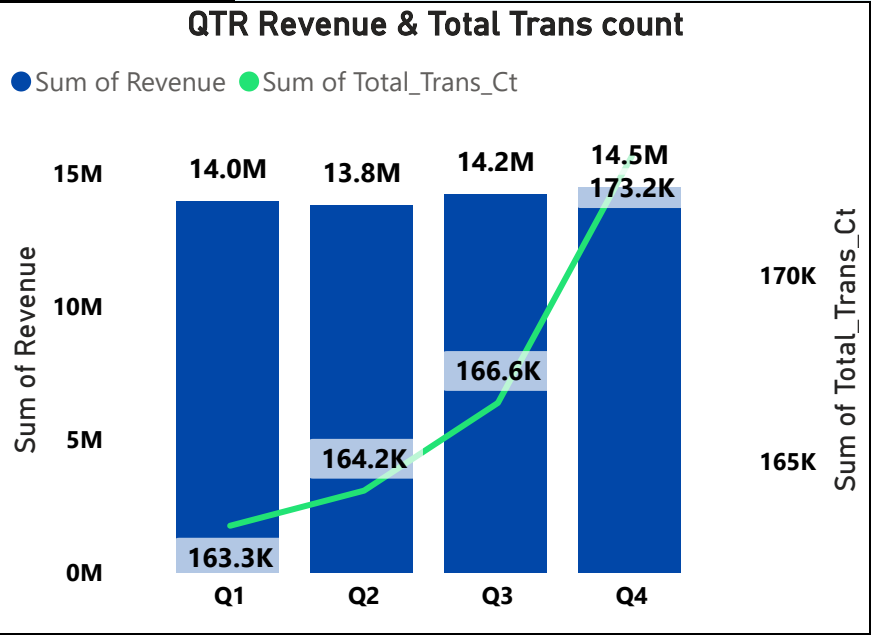
F

5.99K

M

4.31K

Card_Category	Sum of Revenue	Sum of Interest_Earned	Sum of Total_Trans_Amt
Blue	4,71,88,611.62	66,14,172.62	37840749
Silver	56,59,108.98	8,21,922.98	4647596
Gold	25,33,682.16	3,84,755.16	2091362
Platinum	11,35,608.05	1,61,629.05	953314
Total	5,65,17,010.81	79,82,479.81	45533021



Credit Card Customer Report

Q4

Q1

Q2

Q3

Week_Start_Date

All

Revenue

57M

Income

588M

Interest

8M

CSS

3.19

M

30.93M

F

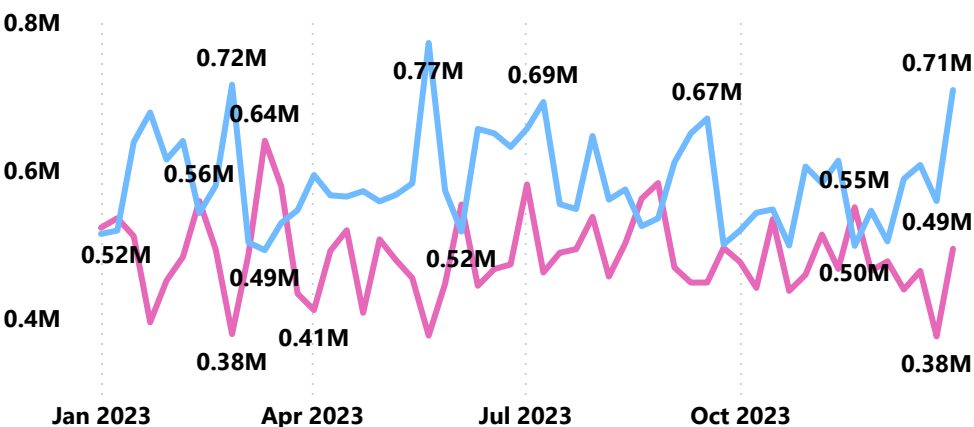
25.59M

Chip

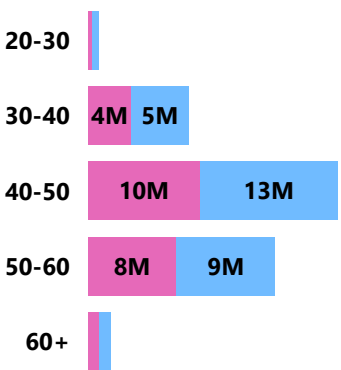
Online

Swipe

Revenue Vs Gender

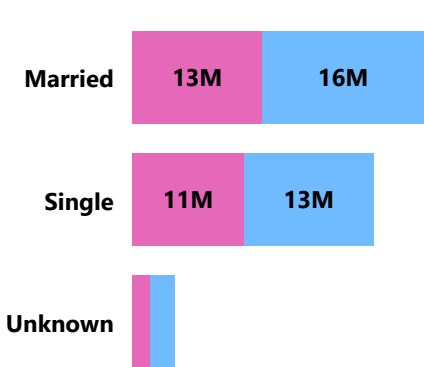


Age Group

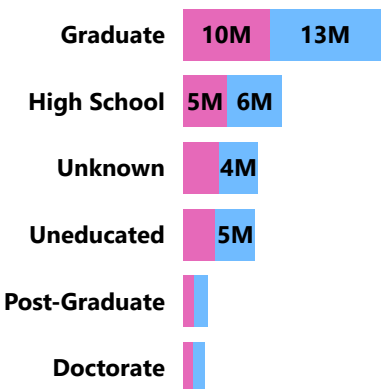


Customer_Job	Sum of Revenue	Sum of Income	Sum of Interest_Earned
Businessman	1,76,97,472.01	190350431	25,84,604.01
White-collar	1,02,83,123.92	105618475	14,64,690.92
Selfemployeed	85,42,826.40	77659931	11,41,510.40
Govt	83,35,533.84	90834727	11,82,230.84
Total	5,65,17,010.81	587599783	79,82,479.81

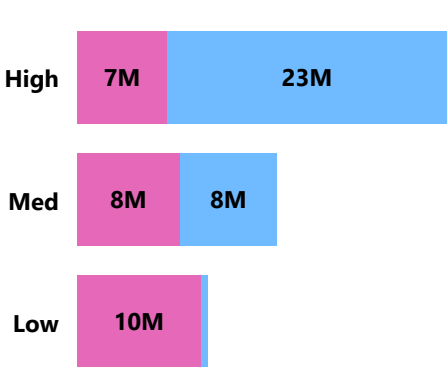
Marital Status



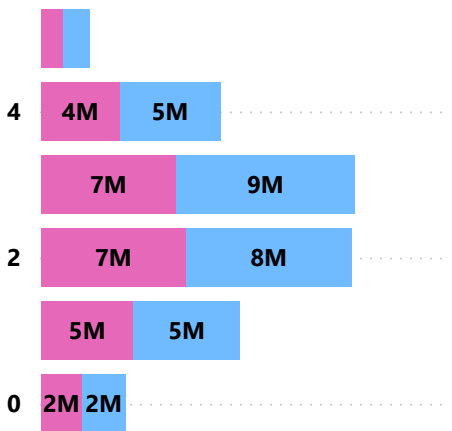
Education Level



Salary Group



Dependent Count



Top 5 States

