

# BANK FRAUD TRANSACTION ANALYSIS

Total count of Is\_Fraud

Total Count of Customer

Not Fraud And Fraud

Gender

2000

2000


0

1

Female

Male

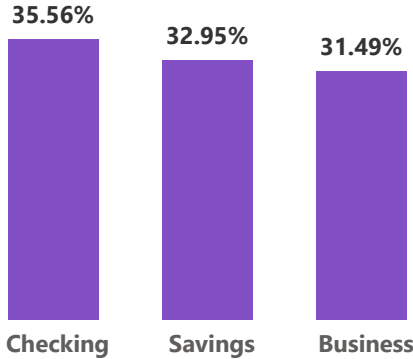
Total Transaction Amount By Transaction Type



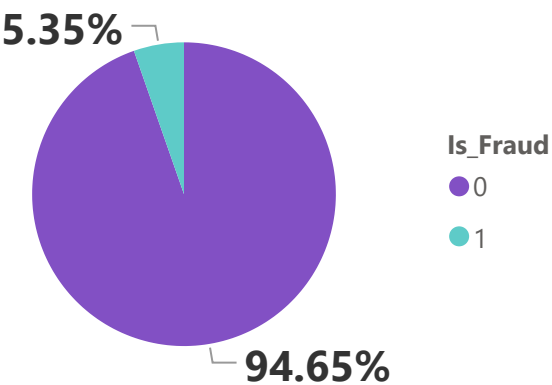
Total Transaction Amount By State



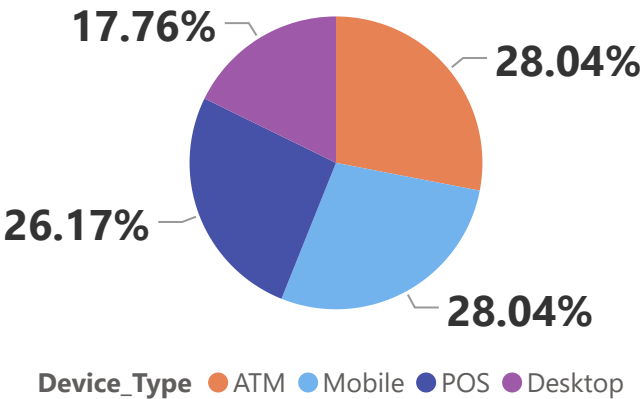
Percentage of Transaction Amount By Account Type



Percentage of FRAUD(1) vs NOT FRAUD(0)



Fraud Percentage By Device Type



Percentage Of Fraud Vs NOT Fraud By State

