

# Cucumber Report

15-Mar-2023, 11:31:21 AM

Start : Mar 15, 11:31:20.628 AM

End : Mar 15, 11:31:20.695 AM

Duration : 0.067 s

Features

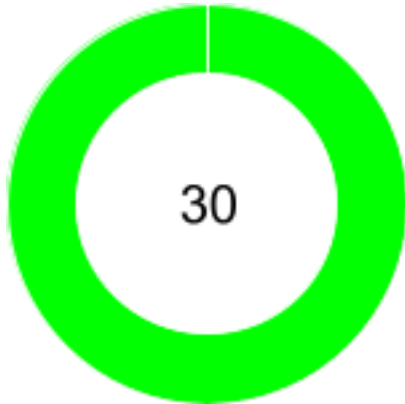
Scenarios

Steps

PASSED - 1  
FAILED - 0  
SKIPPED - 0

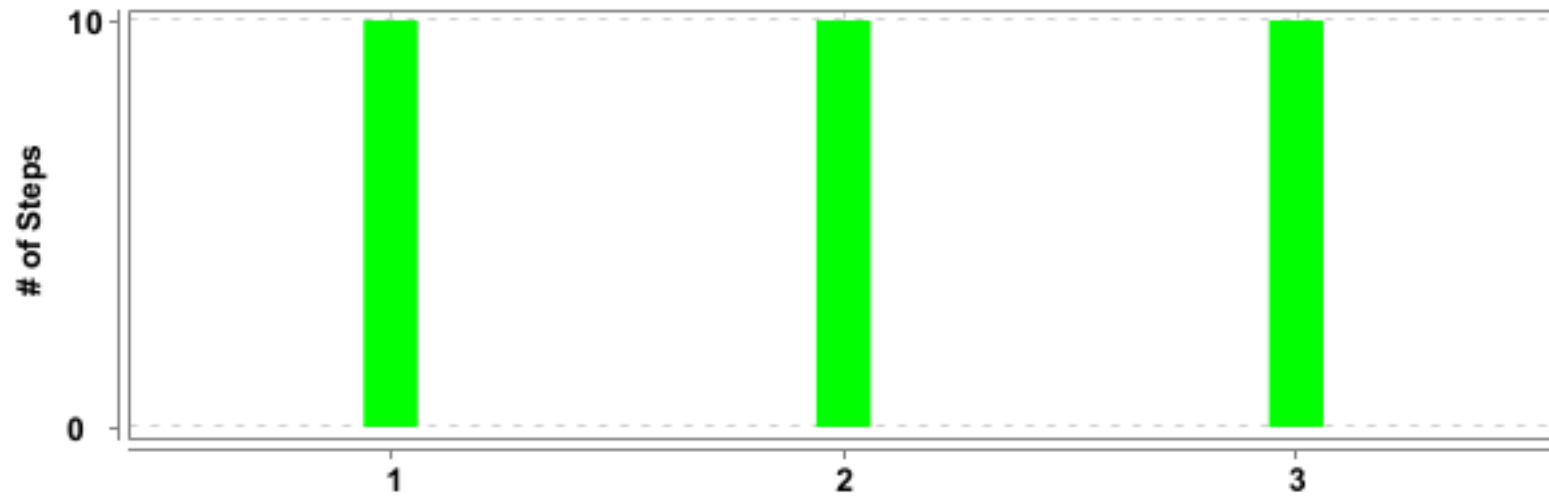
PASSED - 3  
FAILED - 0  
SKIPPED - 0

PASSED - 30  
FAILED - 0  
SKIPPED - 0







#	Feature Name	T	P	F	S	Duration
1	<u>It contains Tcs related to Actitime task Creation functionality</u>	3	3	0	0	0.067 s

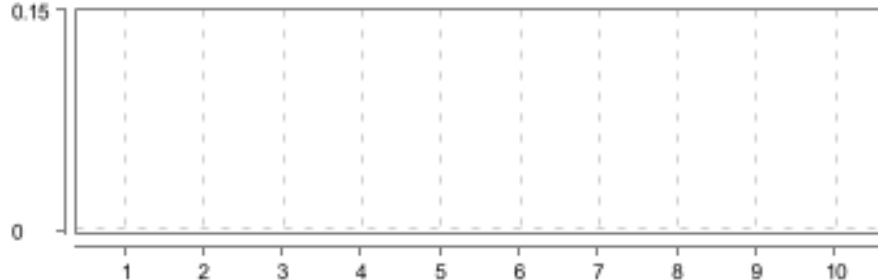
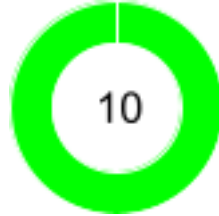


#	Feature Name	Scenario Name	T	P	F	S	Duration
1	<u>It contains Tcs related to Actitime task Creation functionality</u>	<u>Creat new task "positive" on "QA"</u>	10	10	0	0	0.033 s
2	<u>It contains Tcs related to Actitime task Creation functionality</u>	<u>Creat new task "negative" on "QA"</u>	10	10	0	0	0.017 s
3	<u>It contains Tcs related to Actitime task Creation functionality</u>	<u>Creat new task "positive" on "staging"</u>	10	10	0	0	0.009 s

**(F)- It contains Tcs related to Actitime task Creation functionality**

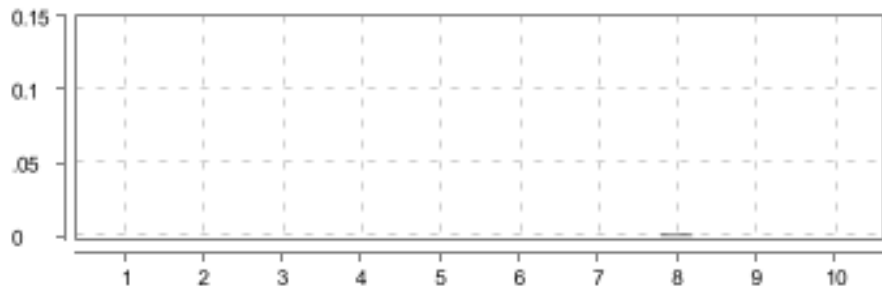
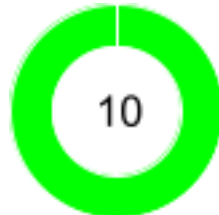
<b>PASSED</b>	<b>DURATION - 0.067 s</b>	Scenarios		Steps	
/ 11:31:20.628 AM // 11:31:20.695 AM /		Total - 3		Total - 30	
		Pass - 3		Pass - 30	
		Fail - 0		Fail - 0	
		Skip - 0		Skip - 0	

**(S)- Creat new task "positive" on "QA"**

<div>PASSED</div> <div>DURATION - 0.033 s</div>			Steps		
/ 11:31:20.628 AM // 11:31:20.661 AM /			Total - 10		
It contains Tcs related to Actitime task Creation functionality			Pass - 10		
@Smoke @Regression			Fail - 0		
			Skip - 0		

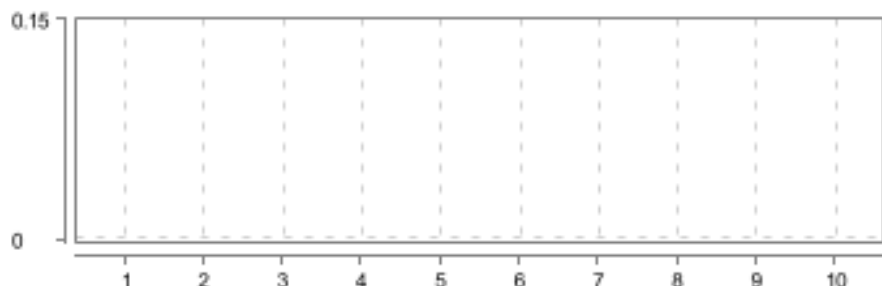
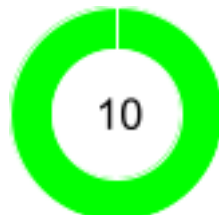
#	Step / Hook Details	Status	Duration
1	Given user is on actitime login page for task creation	PASSED	0.000 s
2	And user has enters username as "admin" and password as "manager"	PASSED	0.000 s
3	And user click on login button	PASSED	0.000 s
4	When click on the task tab	PASSED	0.000 s
5	And click on add new task button	PASSED	0.000 s
6	And select new task option	PASSED	0.000 s
7	And select project from project dropdown	PASSED	0.000 s
8	And enter the task name as "Testing"	PASSED	0.000 s
9	And click on the create task button	PASSED	0.000 s
10	Then User should be able to see the created task	PASSED	0.000 s

**(S)- Creat new task "negative" on "QA"**

<div>PASSED</div> <div>DURATION - 0.017 s</div>		<div>Steps</div> <div>Total - 10</div> <div>Pass - 10</div> <div>Fail - 0</div> <div>Skip - 0</div>	
<div>/ 11:31:20.669 AM // 11:31:20.686 AM /</div>			
<div>It contains Tcs related to Actitime task Creation functionality</div>			
<div>@Smoke @Regression</div>			

#	Step / Hook Details	Status	Duration
1	Given user is on actitime login page for task creation	PASSED	0.000 s
2	And user has enters username as "admin" and password as "test@123"	PASSED	0.000 s
3	And user click on login button	PASSED	0.000 s
4	When click on the task tab	PASSED	0.000 s
5	And click on add new task button	PASSED	0.000 s
6	And select new task option	PASSED	0.000 s
7	And select project from project dropdown	PASSED	0.000 s
8	And enter the task name as "Delopment"	PASSED	0.001 s
9	And click on the create task button	PASSED	0.000 s
10	Then User should be able to see the created task	PASSED	0.000 s

**(S)- Creat new task "positive" on "staging"**

<div><div>PASSED</div><div>DURATION - 0.009 s</div></div>			<div>Steps</div> <div>Total - 10</div> <div>Pass - 10</div> <div>Fail - 0</div> <div>Skip - 0</div>	
/ 11:31:20.686 AM // 11:31:20.695 AM /				
It contains Tcs related to Actitime task Creation functionality				
@Smoke @Regression				

#	Step / Hook Details	Status	Duration
1	Given user is on actitime login page for task creation	PASSED	0.000 s
2	And user has enters username as "trainee" and password as "trainee"	PASSED	0.000 s
3	And user click on login button	PASSED	0.000 s

#	Step / Hook Details	Status	Duration
4	When click on the task tab	PASSED	0.000 s
5	And click on add new task button	PASSED	0.000 s
6	And select new task option	PASSED	0.000 s
7	And select project from project dropdown	PASSED	0.000 s
8	And enter the task name as "Desingning"	PASSED	0.000 s
9	And click on the create task button	PASSED	0.000 s
10	Then User should be able to see the created task	PASSED	0.000 s