

Pizza's Sales Analysis Dashboard

817.86K

Total Revenue

21K

Total No Of Orders

38

Average Order Value

50K

Total pizza sold

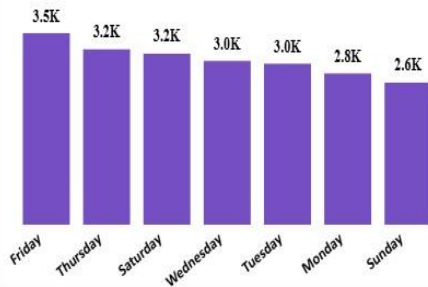
2

Average pizza per order

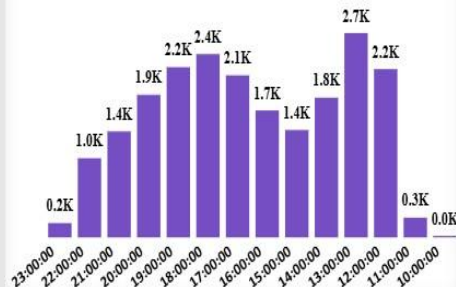
Category

All

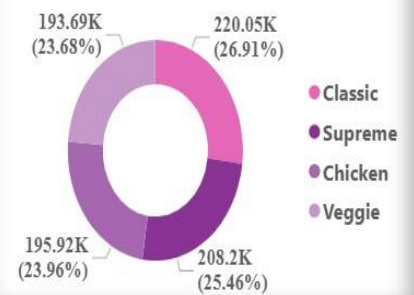
Total No Of Orders by Week_Days_Names



Total No Of Orders by Custom_time



Total Revenue by category



Bottom 5 Selling pizza's

The Brie Carre Pizza

11,588.50

Total Revenue

The Green Garden Pizza

13,955.75

Total Revenue

top 5 Selling pizza's

The Barbecue Chicken Pizza

42,768.00

Total Revenue

The California Chicken Pizza

41,409.50

Total Revenue

Total No Of Orders by size

