






# ring sizing chart




US PENNY




CA NICKEL



UK POUND



EU EURO



HK DOLLAR



5



5 1/2



6



6 1/2



7



7 1/2



8




8 1/2



9



9 1/2



10




10 1/2



11




11 1/2



12




12 1/2



13




13 1/2




14




14 1/2




15




15 1/2



16




16 1/2




17




17 1/2



18



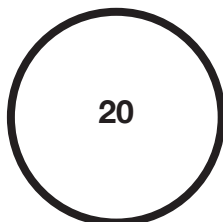
18 1/2



19



19 1/2



20

All Rings come in standard US sizes. Find yours in 2 easy steps:

1. Zoom in on this pdf using one of the coins listed above.
2. When the coin fits the circle, measure a ring you already like to wear by placing it over a circle where the INSIDE edge of the ring fits the circle. That is your size.

HALF Sizes: Please order the next larger size.