

mtry vs min.node.size

learner_status

□ Success

Area under the curve

0.9902104

Area under the curve

0.9896288

0.9892422

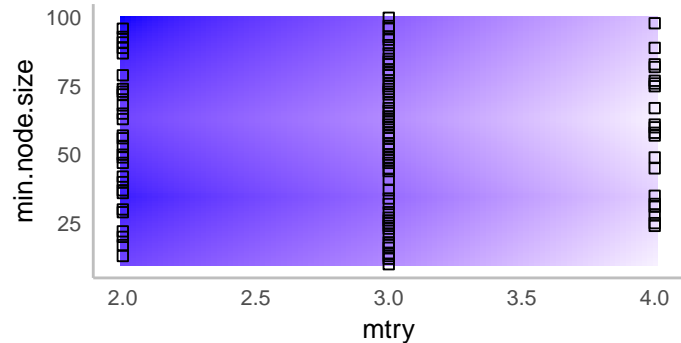
0.9888556

0.9884691

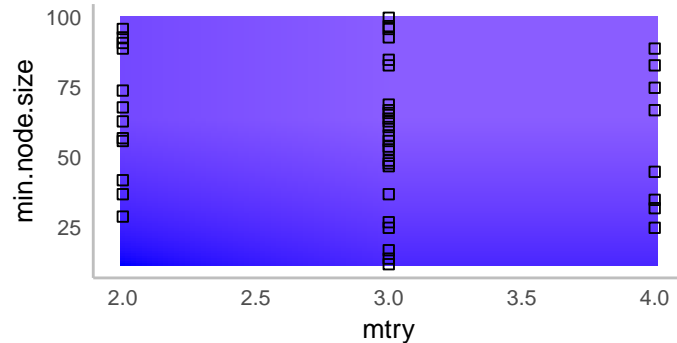
learner_status

□ Success

All outer folds combined



Outer fold 1



Area under the curve

0.9920653

0.9917924

learner_status

□ Success

Area under the curve

0.9897686

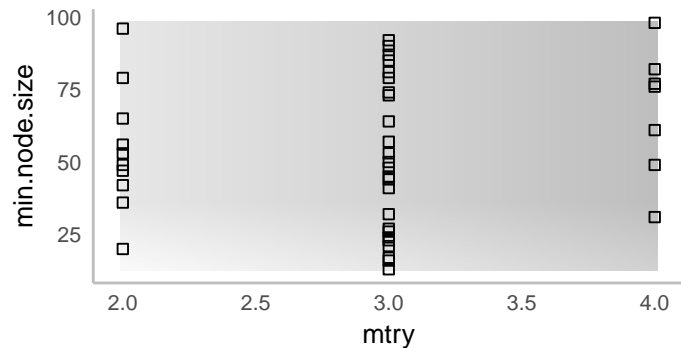
0.9892311

0.9886937

learner_status

□ Success

Outer fold 2



Outer fold 3

