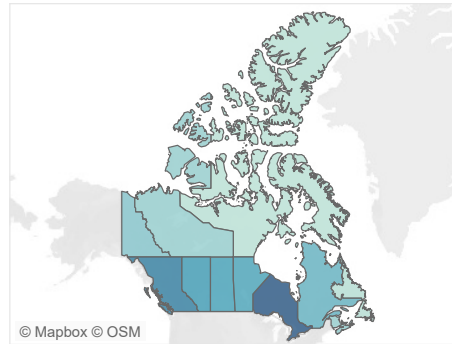
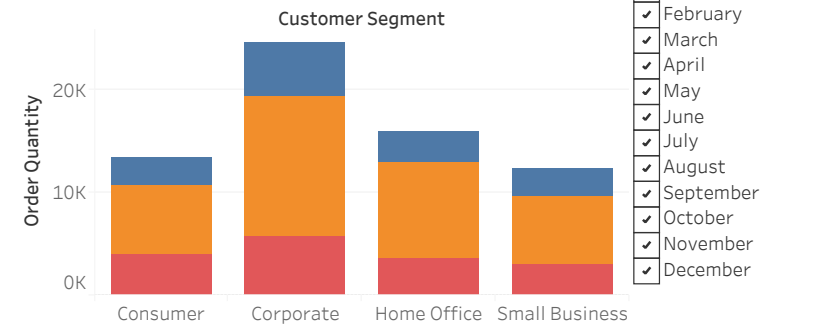


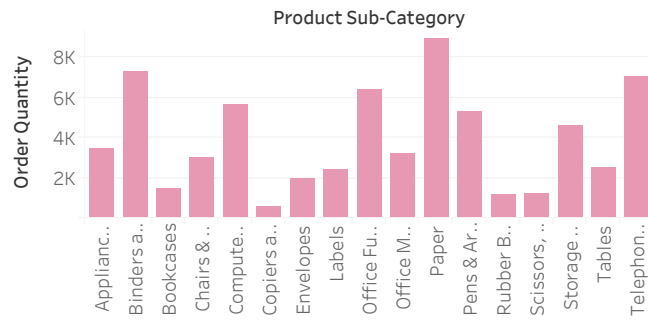
Sales in different provinces



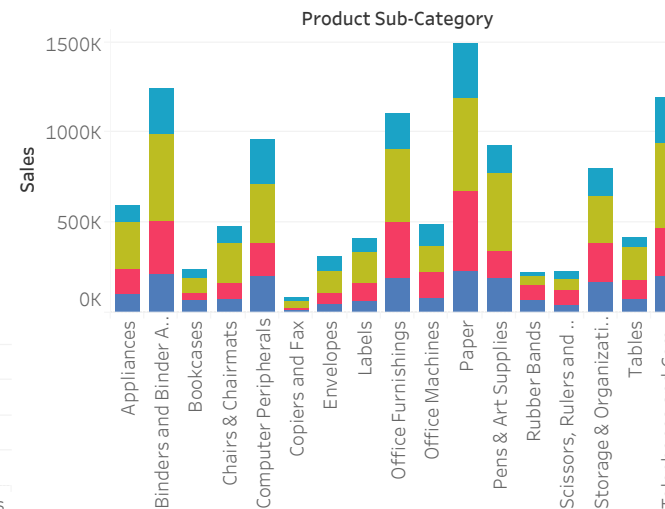
Product category by customer segment



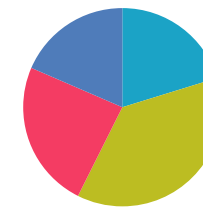
Order quantity for each sub product



Sales by Product sub category in different customer segments



Order qauntity by customer segment



Customer Segment

- Consumer
- Corporate
- Home Office
- Small Business

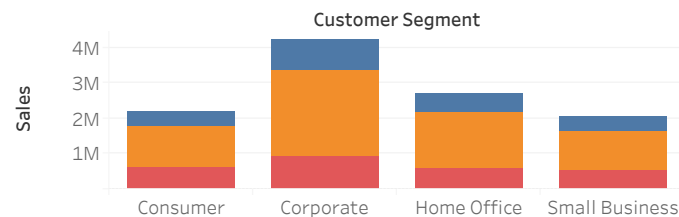
Product Category

- Furniture
- Office Supplies
- Technology

Month of Order Date

- ✓ January
- ✓ February
- ✓ March
- ✓ April
- ✓ May
- ✓ June
- ✓ July
- ✓ August
- ✓ September
- ✓ October
- ✓ November
- ✓ December

Sales by customer segment in different product sub category



Ship Mode

- ✓ Delivery Truck
- ✓ Express Air
- ✓ Regular Air

Sales

69,517 2,436,440