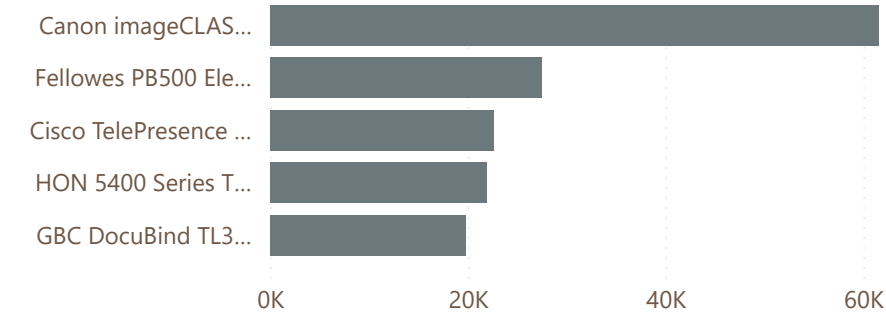


FINANCIAL ANALYSIS DASHBOARD

Top 5 Products By Revenue



Year

All

Region

All

Segment

All

State

All

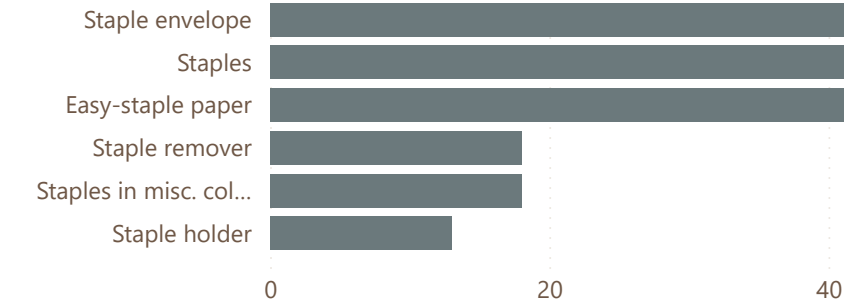
2.26M

Total Profit

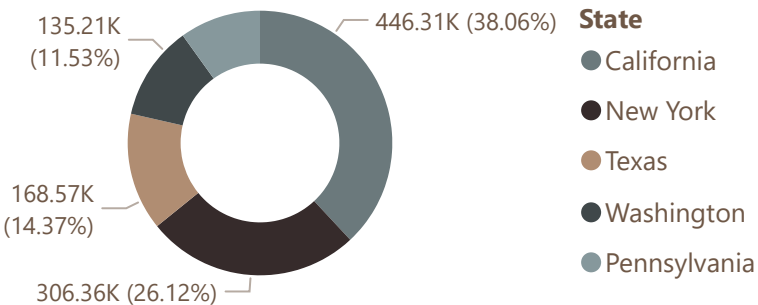
793

Customers

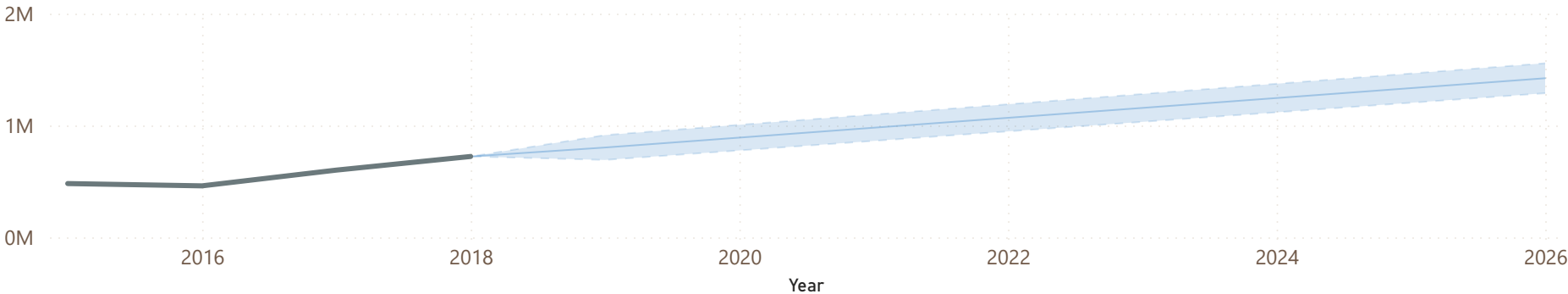
Top Products By Volume



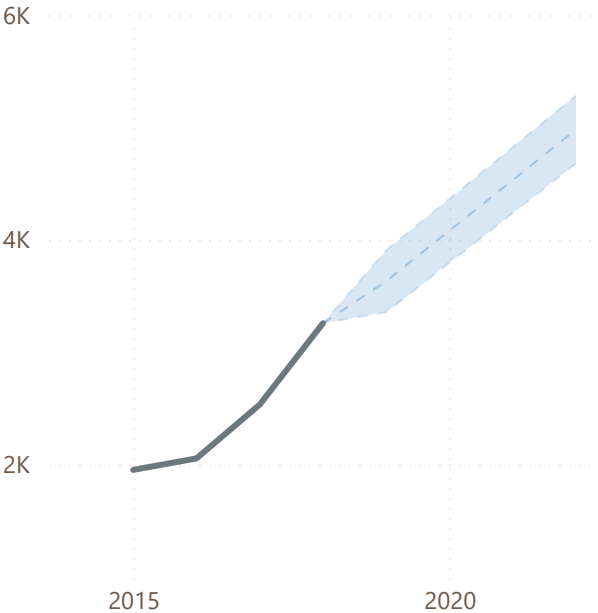
Top 5 States By Revenue



Sales Forecast



Projected Order Volume



DATASET

Year

All

Region

All

Segment

All

State

All

Order Date	Ship Date	Customer ID	State	Segment	Category	Sub-Category	Sum of Sales
01/07/15	01/12/2015	VS-21820	Texas	Consumer	Furniture	Furnishings	76.73
01/11/15	01/14/2015	SV-20365	Delaware	Consumer	Furniture	Furnishings	9.94
01/13/15	01/18/2015	BD-11605	California	Consumer	Furniture	Bookcases	334.00
01/13/15	01/16/2015	ND-18370	South Carolina	Consumer	Furniture	Chairs	545.94
01/16/15	01/18/2015	DL-13315	Pennsylvania	Consumer	Furniture	Furnishings	127.10
01/19/15	01/20/2015	TS-21340	Arizona	Consumer	Furniture	Bookcases	181.47
01/20/15	01/26/2015	HL-15040	Arkansas	Consumer	Furniture	Chairs	1,067.94
01/20/15	01/26/2015	HL-15040	Arkansas	Consumer	Furniture	Furnishings	38.60
01/20/15	01/25/2015	MV-17485	California	Consumer	Furniture	Furnishings	19.30
01/20/15	01/26/2015	XP-21865	Michigan	Consumer	Furniture	Furnishings	287.67
01/27/15	02/02/2015	EJ-13720	California	Consumer	Furniture	Tables	333.00
01/31/15	02/02/2015	LC-17050	California	Consumer	Furniture	Bookcases	290.67
02/11/15	02/15/2015	GA-14725	Missouri	Consumer	Furniture	Chairs	60.89
02/11/15	02/15/2015	GA-14725	Missouri	Consumer	Furniture	Furnishings	332.94
Total							2,261,536.78

3.90

Top 5 Customer Share %

9800

Orders

