



The Mercure London Staines-upon-Thames is a charming boutique hotel located right by the River Thames. It offers easy access to Central London and is conveniently close to popular attractions like Thorpe Park, Legoland, Windsor Castle, and Twickenham Stadium. With its scenic riverside setting, it's an ideal spot for both leisure and business travelers looking to explore the area.

ACCOMMODATION

With 88 spacious and beautifully appointed rooms, stunning suites and Family Rooms, we are the first choice for Business and Leisure travellers.

- Iron & Ironing Board
- Tea & Coffee Facilities
- Hair Dryer
- Nespresso Machine and MiniBar (Privilege Rooms only)



HOTEL FACILITIES AT A GLANCE:

- 88 spacious and modern bedrooms
- 1 Meeting Room
- Riverside Restaurant & Bar
- On-site Car Parking
- Central Location
- Complimentary Wi-Fi

GETTING HERE



City Centre Location



Twickenham
7.5 miles



Nearest Train Station
0.4m



30 Parking Spaces



Nearest Airport (LHR)
3.7 miles



















The Conservatory, located on the ground floor of the Mercure London Staines-upon-Thames, boasts stunning river views and abundant natural light. Its modern design creates a welcoming atmosphere, and the external patio provides additional breakout space during the summer months, perfect for enjoying the outdoors with stylish furniture. This versatile space is ideal for events, meetings, or simply relaxing by the river.

The Private Dining Room (PDR) offers a stunning panoramic view of the River Thames, flooded with natural daylight. Spread over two levels and fully air-conditioned, it provides a dedicated space for entertainment and private dining, making it perfect for special occasions or intimate gatherings. Guests can enjoy a refined atmosphere while taking in the beautiful riverside scenery.



| | Capacities | | | | | | Features | | | |
|---|---|---|---|---|---|---|---|---|---|---|
| | Theatre | U-Shape | Boardroom | Classroom | Banquet | Cabaret | Controls in Room | Natural Daylight | Air conditioning | WiFi |
| The Conservatory Surface area 30m ² , height 2.6m |  |  |  |  |  |  |  |  |  |  |
| | 40 | 18 | 20 | 12 | 24 | 30 | ✓ | ✓ | ✓ | ✓ |
| Private Dining Room Surface area 30m ² , height 2.6m | — | — | — | — | 70 | 70 | ✓ | ✓ | ✓ | ✓ |

IDEALLY PLACED FOR

-  Twickenham
-  Royal Ascot
-  Thorpe Park
-  Legoland

