

Patient in Wait List Summary

Date

31/1/2018

31/3/2021

Case Type

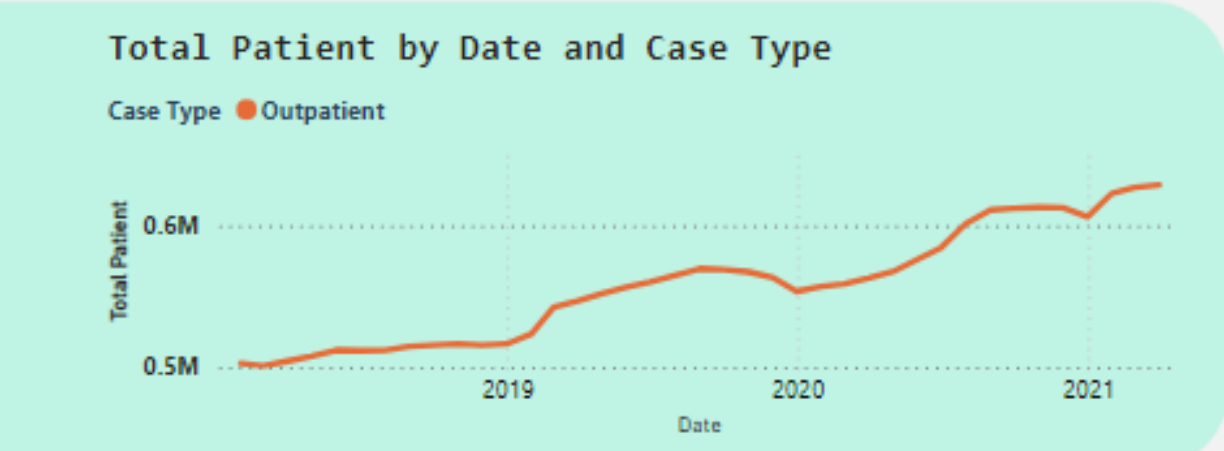
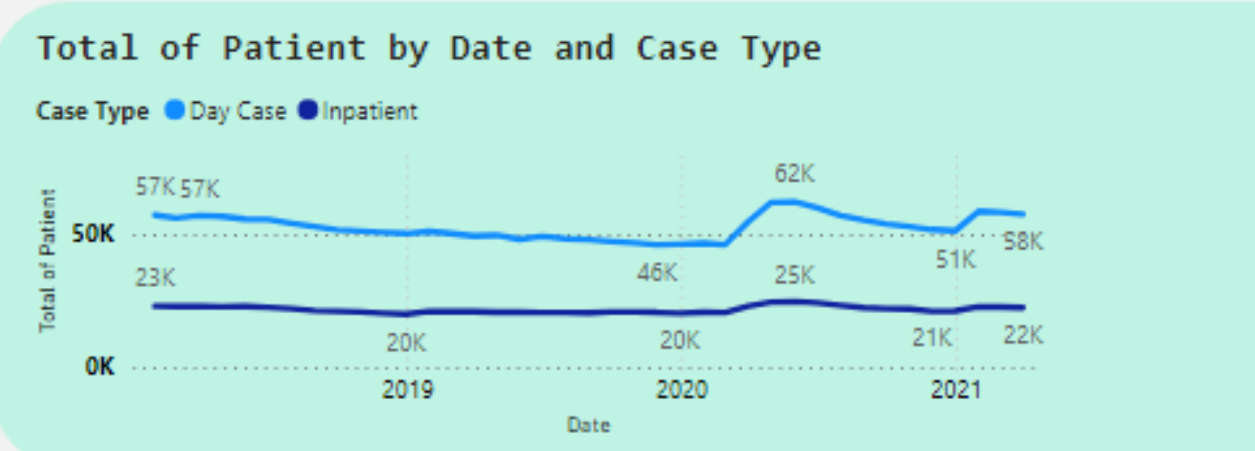
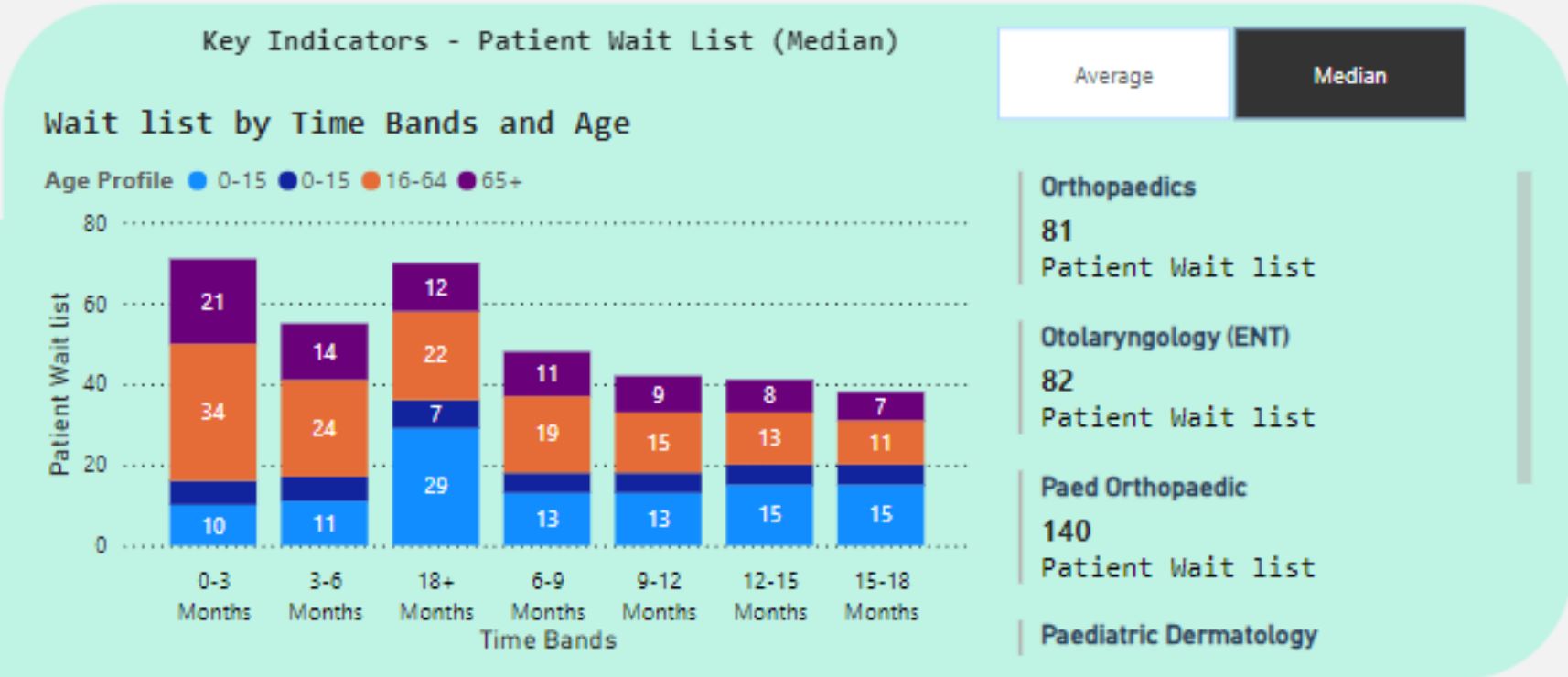
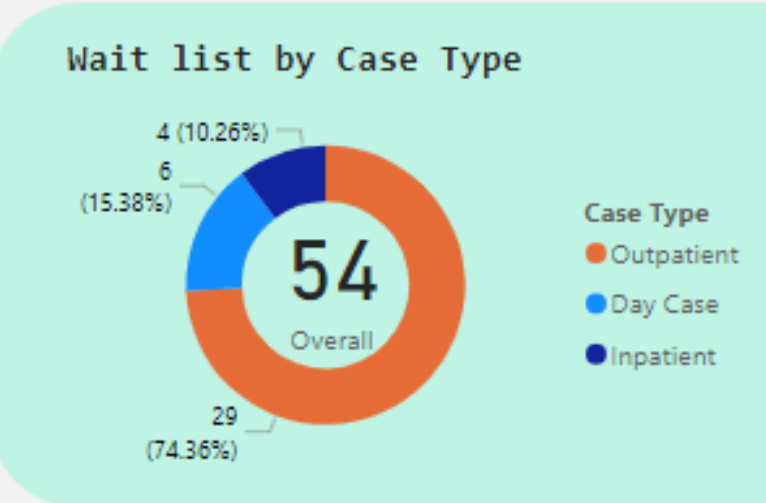
All

Speciality Name

All

709K | 640K

Latest Month Wait List | Previous Year Latest ...



Patient In Wait List Detail

Date

31/1/2018

31/3/2021

Case Type

All

Speciality_Name

All

Age_Profile

All

Time_Bands

All

Date	Speciality Name	Age Profile	Time Bands	Day Case	Inpatient	Outpatient	Total
Wednesday , 31 March, 2021		16-64	0-3 Months	9581	2917		12498
			3-6 Months	9448	2814		12262
			18+ Months	4405	2570		6975
			6-9 Months	3888	1457		5345
			12-15 Months	3073	1150		4223
			15-18 Months	2031	941		2972
			9-12 Months	1554	471		2025
			Total	33980	12320		46300
		65+	0-3 Months	6233	1600		7833
			3-6 Months	5248	1555		6803
			18+ Months	1957	1227		3184
			6-9 Months	2342	836		3178
			12-15 Months	1585	597		2182
			15-18 Months	1037	490		1527
			9-12 Months	835	271		1106
			Total	19237	6576		25813
		0-15	0-3 Months	1179	652		1831
			3-6 Months	1033	771		1804
			18+ Months	587	560		1147
			12-15 Months	564	440		1004
			6-9 Months	520	478		998
			15-18 Months	334	323		657
			9-12 Months	197	222		419
			Total	4414	3446		7860
		Total		57631	22342		79973
	Orthopaedics	16-64	18+ Months			13405	13405
			3-6 Months			8501	8501