

T11RFOP-457

🔒 👁 1 📌 🔗 ⋮ ✕

UC6-3h Editing product. Extra unit type options.

+ Add 📌 Apps

Description

Summary: In unit type dropdown, there are some extra unit type options which should not be there.

Environment:

App version: 0.0.3; Windows 11 Home; Chrome 123.0.6312.59

App version 0.0.3 Windows 11 Home; Firefox 124.0

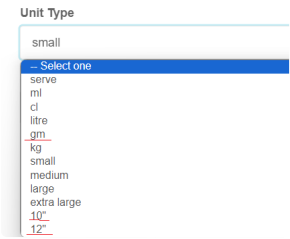
App version 0.0.3 Nothing Phone (1); OS 2.5.2; Chrome 122.0.6261.120

Steps:

1. Go to [🔗 Browse Menu - My food ordering \(full\) - fixed WS12 \(Project 1 Sprint 2\)](#)
2. Scroll down until “Access admin screen” and click on it
3. Enter your email ([admin@email.com](#)) and password (admin)
4. Click on log in
5. Choose a product and click on it
6. Click on Edit button
7. Choose a unit type dropdown

❌ Actual result:

When editing product and choose a unit type, there is some unit types what should not be there.



✅ Expected result:

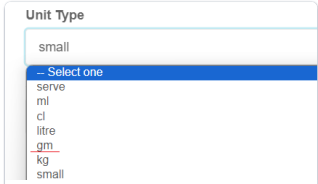
When selecting a unit type there should be only these options: “serve”, “ml”, “cl”, “litre”, “kg”, “small”, “medium”, “large”, “extra large”.

Assignee Unassigned
[Assign to me](#)

Labels [Team3](#)

Parent ⓘ None





Attachments 1 ⋮ +



unittype.png
09 Apr 2024, 04:47 PM


Confluence content

mentioned on

-  Team 3. 2. Fin... Updated on Apr 11, 2024 
-  Team 3. 1.... Updated on Apr 10, 2024 

Activity

Show: Comments Newest first ⌵



Add a comment...

Pro tip: press **M** to comment