

Blinkit

\$1.2M

Total Sales



\$141.0

Avg Sales



\$8.523K

No of items

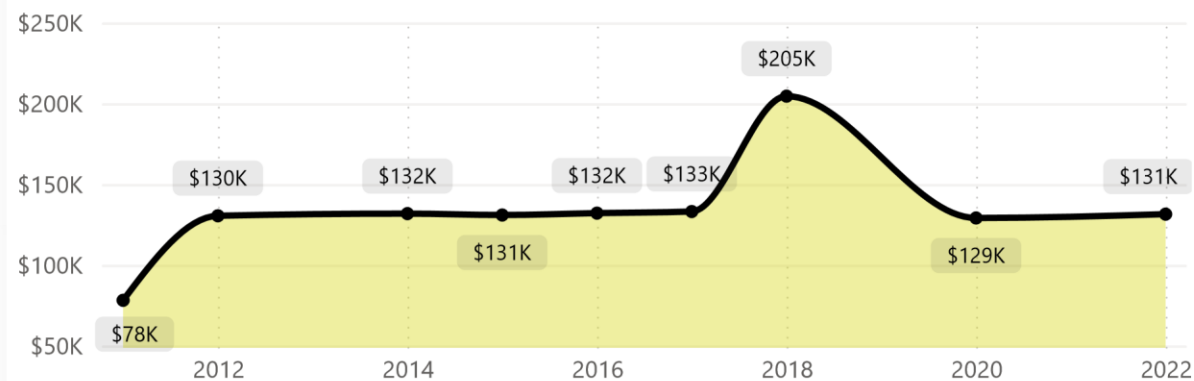


\$3.9

Avg rating

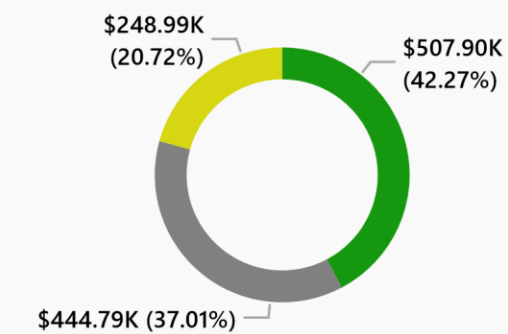


Total Sales by Outlet Establishment Year

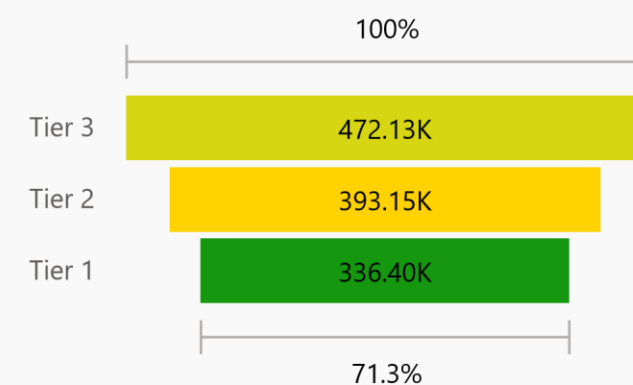


OUTLET SIZE

● Medium ● Small ● High



OUTLET LOCATION

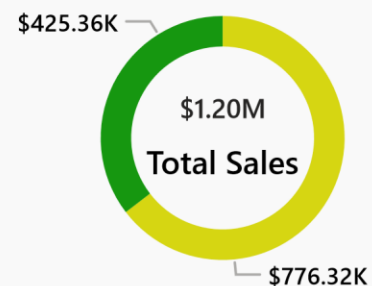


OUTLET TYPE

Outlet Type	Total Sales1	Avg rating	Avg Sales	No of items	Item Visibility
Supermarket Type3	\$1,30,714.67	\$3.9	\$139.8	\$935	54.80
Grocery Store	\$1,51,939.15	\$3.9	\$140.3	\$1,083	113.57
Supermarket Type1	\$7,87,549.89	\$3.9	\$141.2	\$5,577	338.65
Supermarket Type2	\$1,31,477.78	\$3.9	\$141.7	\$928	56.62

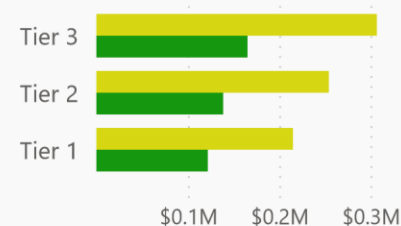
FAT CONTENT

● Low Fat ● Regular



FAT BY OUTLET

Item ... ● Low Fat ● Regular



Item Type

