

Total No. of Passengers

98.62k

Number of Male Passengers

49.6k

Number of Female Passengers

49.02k



🕒 Passengers effected by Delay of Flights

32.83k

✗ Effected by Cancelled Flight

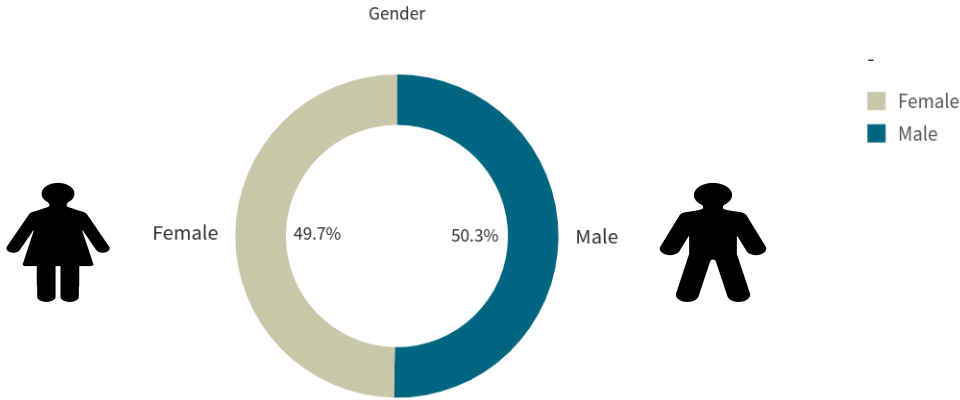
32.94k

✓ Number of Flights-On-Time

32.85k



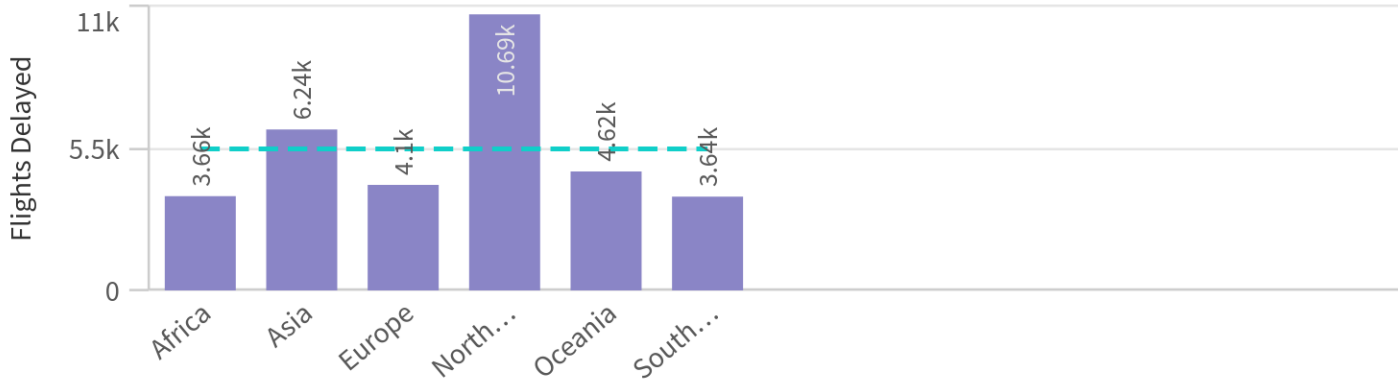
Ratio of Female to Male




The above relationship states that the passengers travelling are almost in the equal ratio.

Delay of Flights based on different continent is given below.

No. of Asian pilots  
**18.64k**

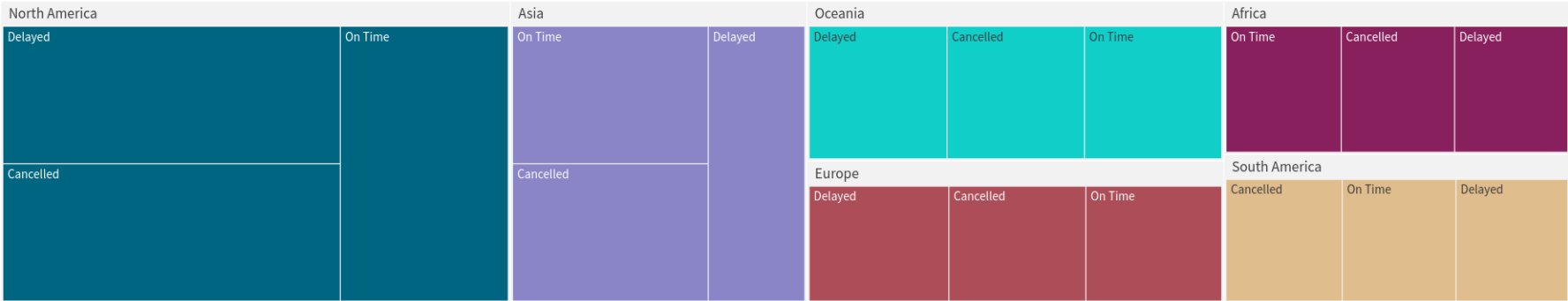


No.of Airports per Continent



1. This Above tree graph shows that the No.of flights have been taken in North america among all the continents.

Flight Status based on Continent



2.Each Continent is Further divided into 3 halves based on their Flight status i.e Cancelled , Delay or On-Time



The Below Map shows the density of airports spread all over the world with exact airport code.

Airports all over the world



Number of Passengers Nationality Wise

