

Gourmet Gastronomy Hub Dashboard

186

Total Sales

12

Avg Order Value


15

Total Ord...

56

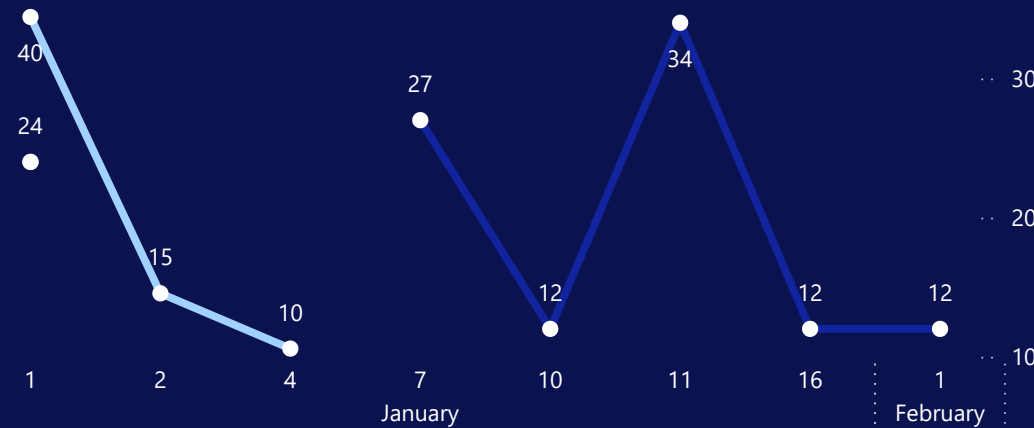
Sales Change

Total Sales by Month and Day



Sales Change Loyalty Program Impact

Total sales Before join Total sales after Join



Order Date

01 January 2021

02 January 2021

04 January 2021

07 January 2021

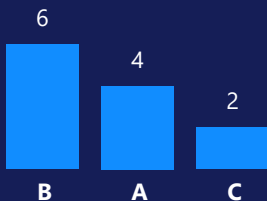
10 January 2021

11 January 2021

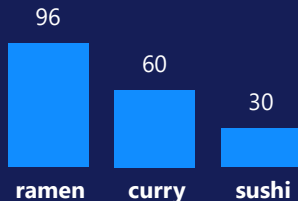
16 January 2021

01 February 2021

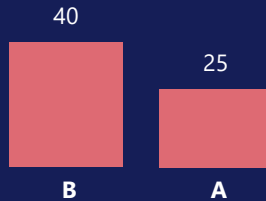
Total Visit by Customer



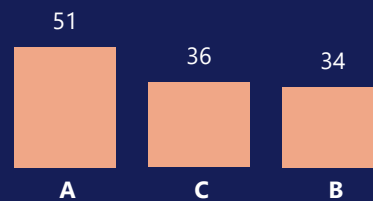
Total Sales



Sales Before join Loyalty Program



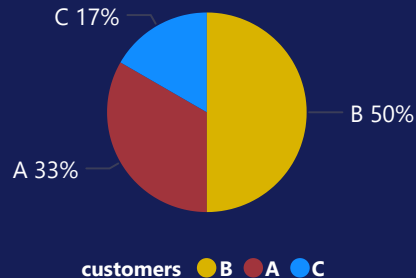
Sales After join Loyalty Program



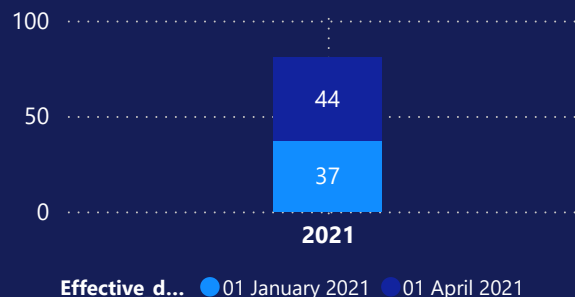
Menu

Product Name	Code	Price
sushi	1	10
curry	2	15
ramen	3	12

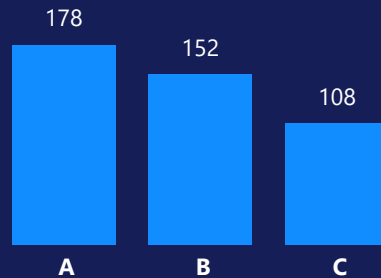
Total Visit Days by customers



Loyalty Program Impact



Total Spending by customers



Total Sales by products

