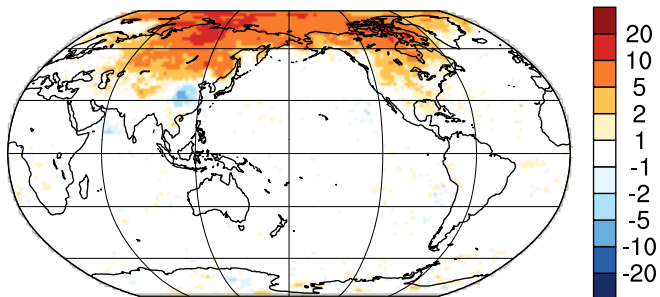


LW ACI (SRF)

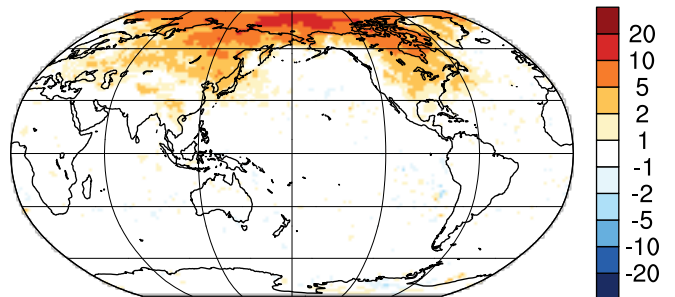
DJF

LWACIs 0.649 W m^{-2}



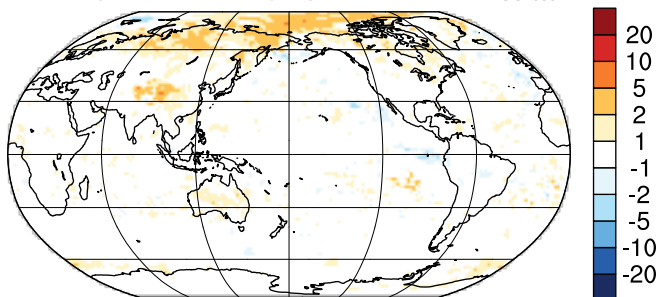
MAM

LWACIs 0.611 W m^{-2}



JJA

LWACIs 0.257 W m^{-2}



SON

LWACIs 0.349 W m^{-2}

