

HR ANALYTICS DASHBOARD

Human Resources

Research &
Development

Sales

Count of Employee

1470

Attrition

237

Attrition rate

16.1%

Avg Age

37

Avg Salary

6.5K

Avg Years

7.0

Attrition by Age

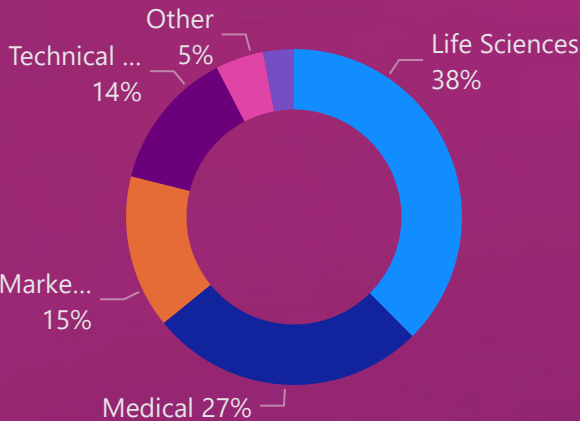
Male

Female

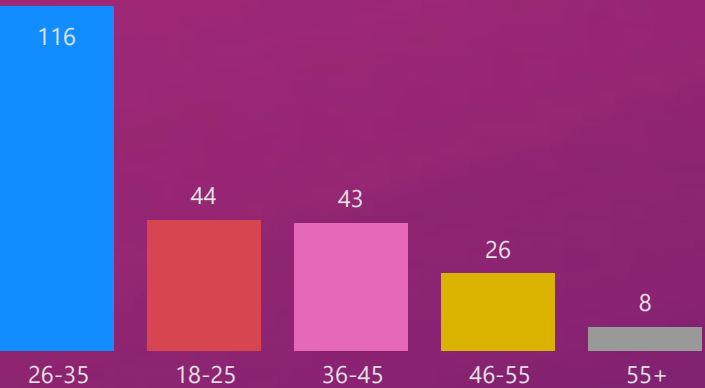
140.00

79.00

Attrition by Education



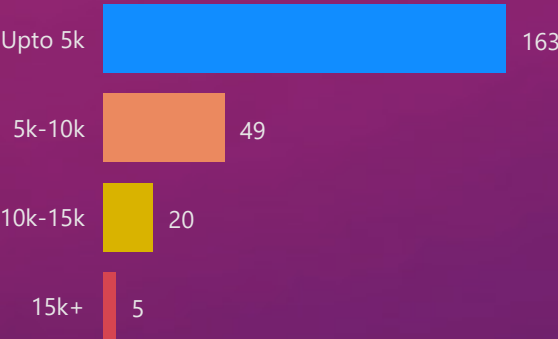
Attrition by Age



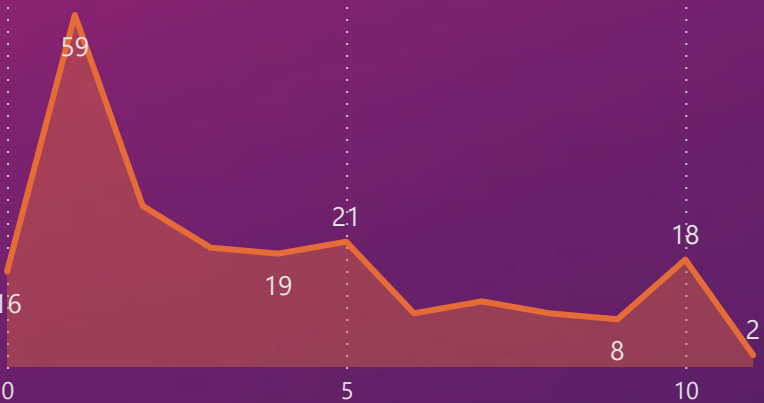
Attrition by Job Satisfaction

JobRole	1	2	3	4	Total
Healthcare Representative	2.00	2.00	1.00	4.00	9.00
Human Resources	5.00	2.00	3.00	2.00	12.00
Laboratory Technician	20.00	8.00	21.00	13.00	62.00
Manager	1.00	2.00	1.00	1.00	5.00
Manufacturing Director	2.00	2.00	4.00	2.00	10.00
Research Director	0.00	1.00	1.00	0.00	2.00
Research Scientist	13.00	10.00	15.00	9.00	47.00
Sales Executive	16.00	9.00	18.00	14.00	57.00
Sales Representative	7.00	10.00	9.00	7.00	33.00
Total	66.00	46.00	73.00	52.00	237.00

Attrition by Salary Slab



Attrition by Years at Company



Attrition by Job role

