

Food and Beverage Sales Analysis Dashboard

Total Revenue

3.42M

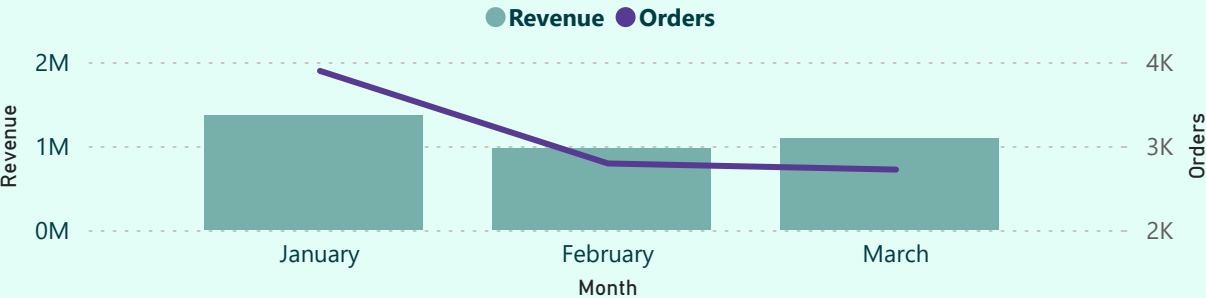
Average Ticket Price

363.46

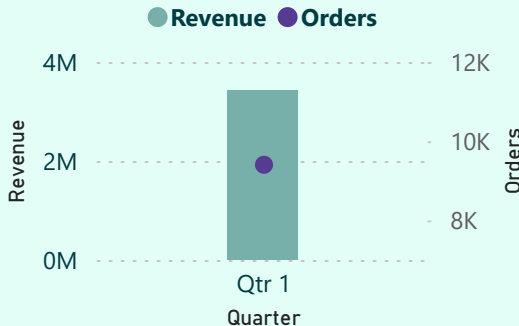
Total Orders

9405

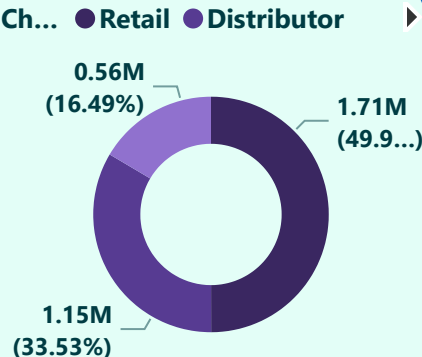
Revenue and Orders by Month



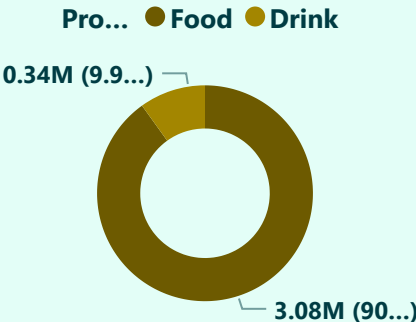
Revenue and Orders by Quarter



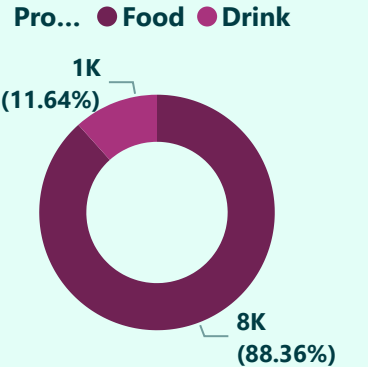
Revenue by Channel



Revenue by ProductCategory



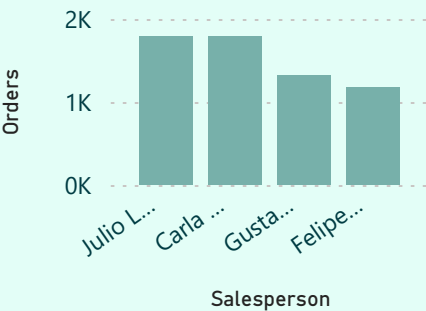
Orders by ProductCategory



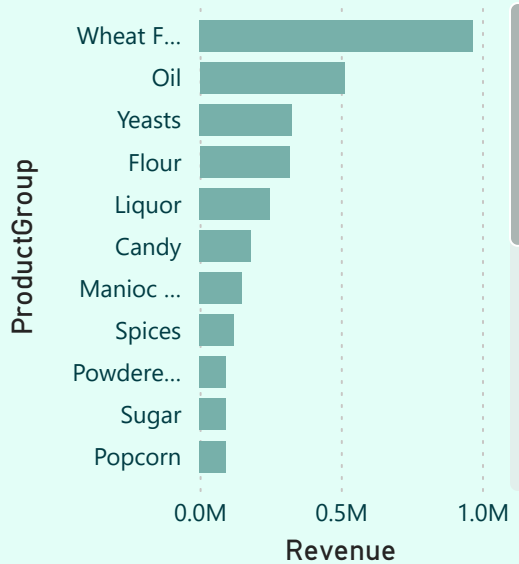
Revenue by Salesperson



Orders by Salesperson



Revenue by ProductGroup



ProductCategory

Drink

Food

Channel

Distributor

Online

Retail

Quarter

Qtr 1

Qtr 2

Qtr 3

Qtr 4

Salesperson	Orders	ATP	Revenue
Carla Ferreira	1787	516.50	922,987.22
Estevan Souza	343	216.73	74,339.77
Felipe Goncalves	1176	274.08	322,314.40
Gustavo Barros	320	284.94	91,179.70
Gustavo Gomes	1324	340.61	450,966.00
Isabella Sousa	430	506.60	217,838.30
Julia Silva	353	267.06	94,272.04
Julieta Gomes	59	269.18	15,881.90
Julio Lima	1793	346.23	620,793.88
Kaua Araujo	541	346.68	187,556.10
Leonardo Cardoso	963	283.54	273,044.94
Mateus Costa	316	465.87	147,213.93
Total	9405	363.46	3,418,388.18