

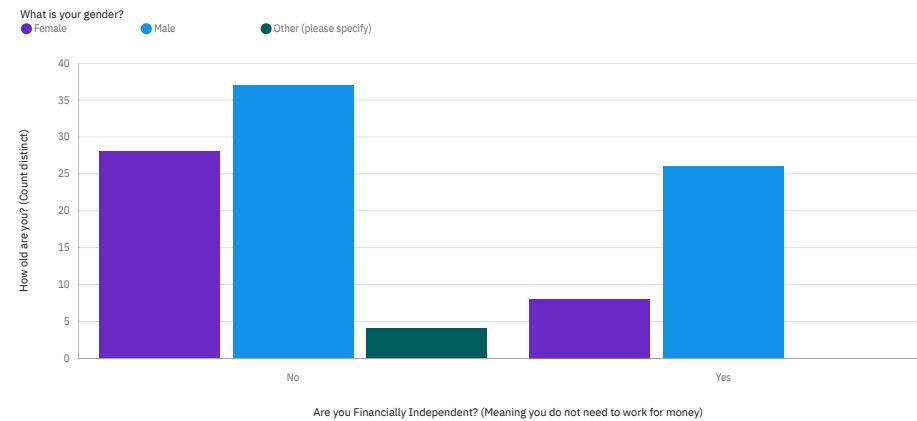
FINANCIAL INDEPENDENCE STORY



FINANCIAL INDEPENDENCE BY AVERAGE AGE AND

- The shown graph is demonstrated by the financial independence by age and gender
- The most frequently occurring category gender is male
- in United States of America. the highest financial independent wage is higher to male
- Male has the highest at 63

Financial Independence By Average Age And Gender



Filter(s) applied to the visualization(s) on the previous page:

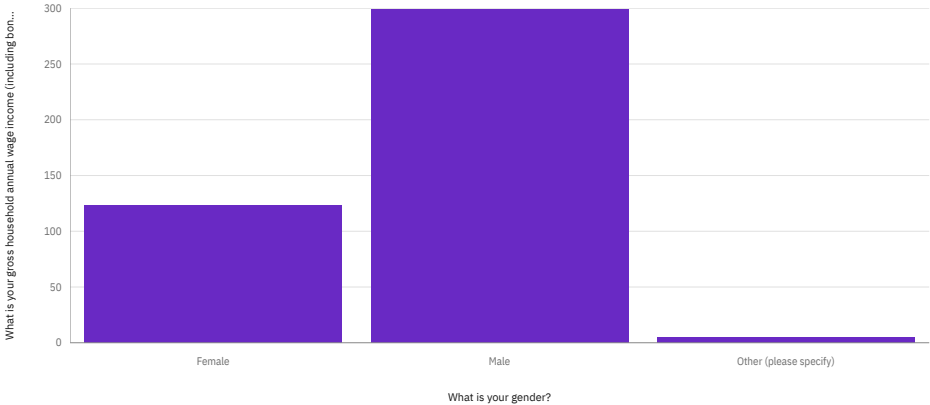
Widget 1

Do you consent to your individual responses being released? If you select no, your responses will only be released in aggregate, not as individual data. IF YOU SELECT YES, you are consenting to your responses being made available on their own. Excludes: Response

AVARAGE WAGE BY GENDER

- the below graph denotes about the average wage by gender
- in united states of america the hight house hold income of male is 389
- The total number of results is 1500

Average Wage By Gender



Filter(s) applied to the visualization(s) on the previous page:

Widget 1

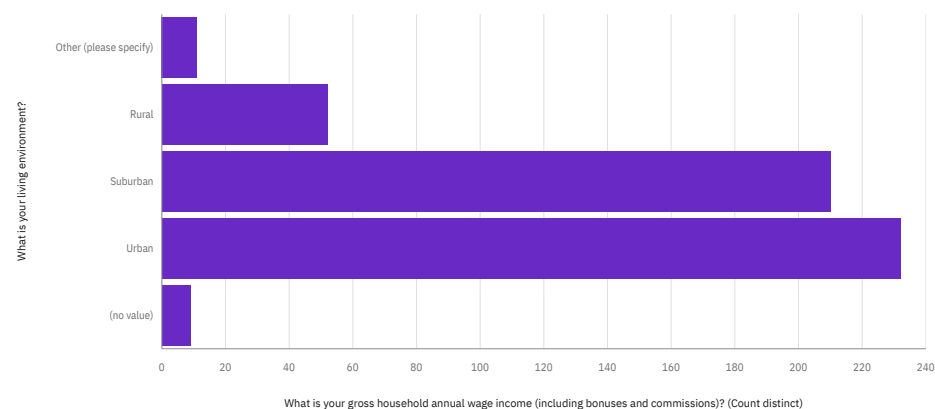
Do you consent to your individual responses being released? If you select no, your responses will only be released in aggregate, not as individual data. IF YOU SELECT YES, you are consenting to your responses being made available on their own. Excludes: Response

WAGE BY LIVING ENVIRONMENT

- estimated the wage by living environment
- Urban contributed the most at 205
- nited States of America is 205, whereas Suburban is only 201
- Suburban (47.2 %) and Urban (45.9 %) are the most frequently occurring categories

Wage By Living Environemt

1



Filter(s) applied to the visualization(s) on the previous page:

Widget 1

Do you consent to your individual responses being released? If you select no, your responses will only be released in aggregate, not as individual data. IF YOU SELECT YES, you are consenting to your responses being made available on their own. Excludes: Response

FINANCIAL INDEPENDENCE BY RELATIONSHIP STATUS

- the given packed bubblechart is denoted the financial independence by relationship status
- contributed the most at 36
- Married contributed the most at 32
- 32, whereas Single, never married is only 28.

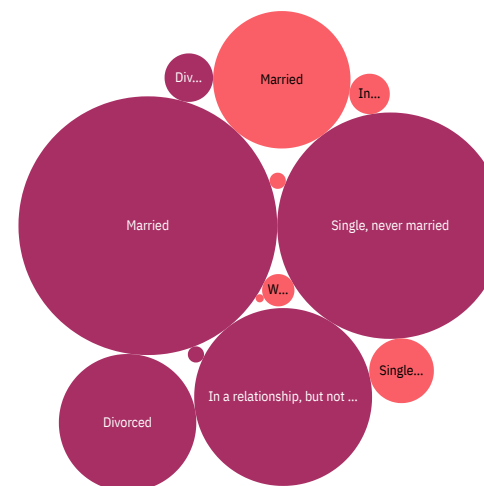
Financial Independence By Relationship Status

How old are you? (...)

Are you Financially Independent? (Meaning you do not need to work for money)

1 32

● No ● Yes



Filter(s) applied to the visualization(s) on the previous page:

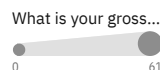
Widget 1

Do you consent to your individual responses being released? If you select no, your responses will only be released in aggregate, not as individual data. IF YOU SELECT YES, you are consenting to your responses being made available on their own. Excludes: Response
How old are you? Top 10

TOP 10 COUNTRIES BY ANNUAL SIDE GIG INCOME

- the world cloud defines the annual side gig income by top 10 countries
- at 99, out of country do you United States of America contributed the most at 50.
- (non-real estate) values (84.6 % of the total).
- non-real estate), across all over country

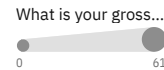
Top 10 countries By Annual Side gig Income



TOP 10 COUNTRIES BY ANNUAL INVESTMENT INCOME

- estimation about the annual investment by top 10 countries
- United States of America contributed the most at 50.
- whereas Canada is only 4.
- The total number of results is over a thousand.

Top 10 Countries By Annual Investment Income



Filter(s) applied to the visualization(s) on the previous page:

Widget 1

In what country do you live? Includes: United States of America

TOP PAYING OCCUPATION

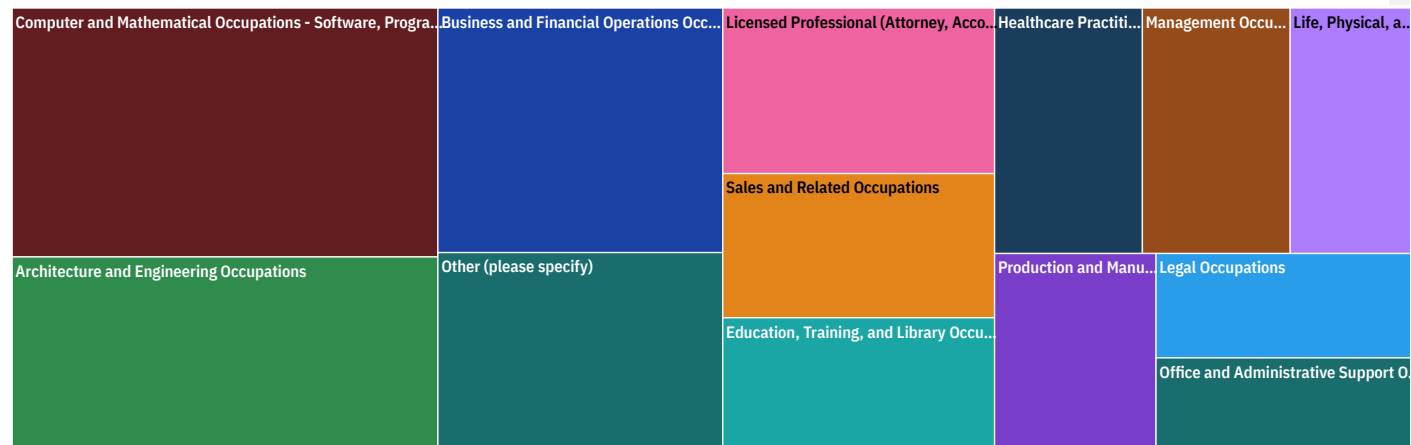
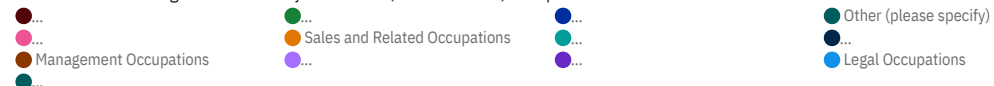
- top paying occupation
- Software, Programming is the most frequently occurring category
- the most frequently occurring category is computer and mathamatics

Top Paying Occupation

Using the followin...



Which of the following best describes your current (or most recent) occupation?



Filter(s) applied to the visualization(s) on the previous page:

Widget 1

Using the following formula, what is your savings rate?
Savings Rate = (Retirement Account Contributions + Taxable Account Contributions + Equity Building Payments) / (Gross Annual Income - Taxes) Top 10

TOP 10 COUNTRIES BY ANNUAL WAGES

- Estimation of top 10 countries annual wages
- the hight country with wages is united sates
- and the least country is norway sweden seitzerland

Top 10 Countries By Annual Wages

In what country do you live?	What is your gross household annual wage income (including bonuses and commissions)?
United States of America	1,148
Canada	69
Australia	25
United Kingdom of Great Britain and Northern Ireland	21
(no value)	14
Germany	12
Netherlands	8
Denmark	7
New Zealand	6
Norway	5
Sweden	5
Switzerland	5
Summary	1,325

Filter(s) applied to the visualization(s) on the previous page:

Widget 1

What is your gross household annual wage income (including bonuses and commissions)? Top 10

FINANCIAL INDEPENDENCE BY LOAN DEBT & HOUSING SITUATION

- estimation of financial independence by loan debt & house situation
- The overall number of results for What is your household's total outstanding auto loan debt is almost 1500
- values (96.7 % of the total)
- contribute to your household income

Financial Independence By Loan Debt & Housing Situation

What is your housing situation?

(no value)

Homeless

Live with family

Other (please specify)

Own

Rent

