

# Modular To-do lists documentation

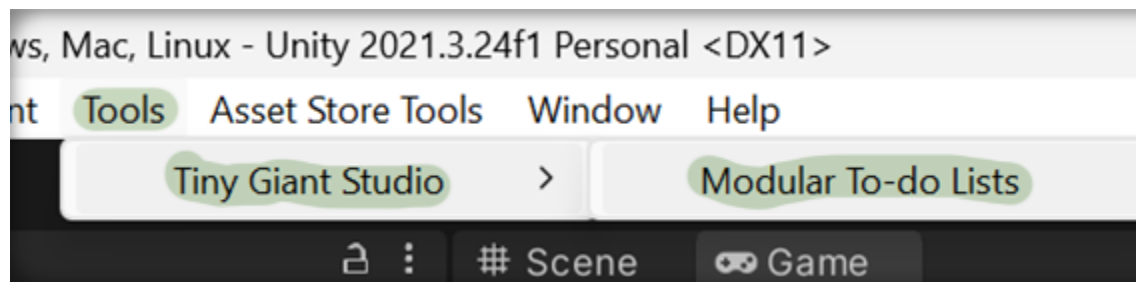
*Please review the asset if you found it useful. As a solo developer with zero marketing skills, reviews are the only way for me to get discovered in the asset store.*

## Getting started

*There is no need for a setup. Just import and enjoy.*

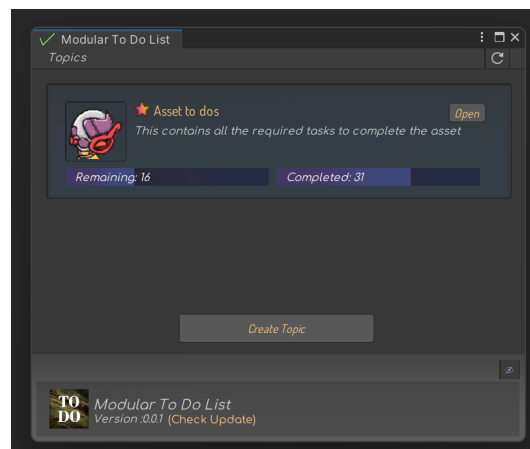
## Find the asset window

The asset window is found in: Tools>Tiny Giant Studio>Modular To-do lists



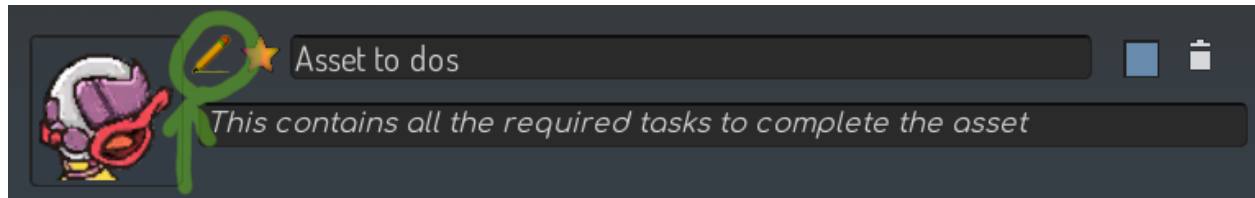
## Create Topic

Topics hold all the to-do lists regarding a single subject. You can create new topics by pressing the button at the bottom of the window.



## Modifying a topic

After opening a topic, you can modify it by clicking the edit icon. The icon for the topic can be changed on this page by clicking on it.

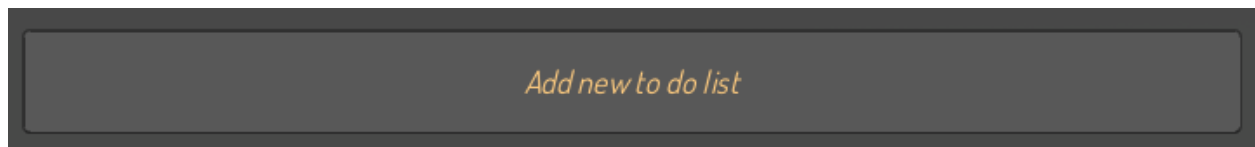


## To-do lists

Each topic can have unlimited to-do lists. Similar to a topic, to-do lists can be modified by clicking the edit icon beside its name.

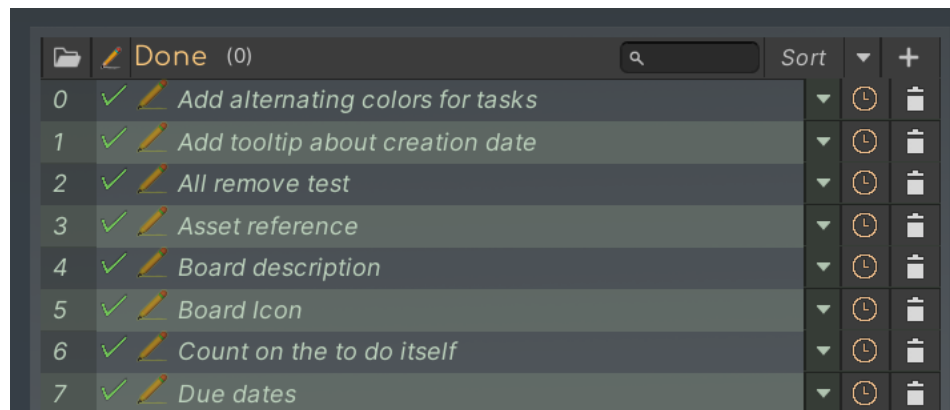


New to-do lists can be created by clicking the button at the bottom of the page after opening a topic.



## Tasks

Tasks can be created by clicking the plus icon. Tasks can have references, and descriptions and be filtered according to their state.



## Filters

The filters sidebar can be opened/closed by clicking the arrow icon at the left-top side of to-do lists.



Sidenote:

you can use this button to find more options.



**Note:**

You can delete the folder **Assets/Tiny Giant Studio/Modular to-do lists**.

This just contains this documentation, which can be found [online](#), and a sample scene because of asset store requirements.

All the files required to function are inside the plugins folder.