

# Credit Card Transaction Report

Med

High

Low

F

M

Silver

Blue

Gold

Platinum

Q4

Q3

Q2

Q1

Revenue

55M

Amount

45M

Total Interest

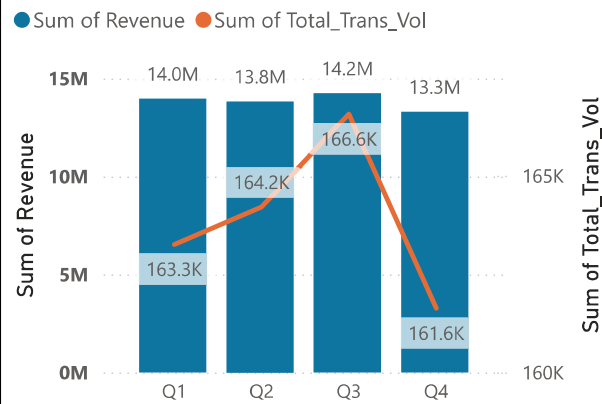
7.8M

Count

655.7K

Card_Category	Sum of Revenue	Sum of Total_Trans_Amt	Sum of Interest_Earned
Blue	46139398	36957875	6495888
Silver	5586332	4586746	812081
Gold	2454072	2024078	373784
Platinum	1135608	953314	161629
<b>Total</b>	<b>55315410</b>	<b>44522013</b>	<b>7843382</b>

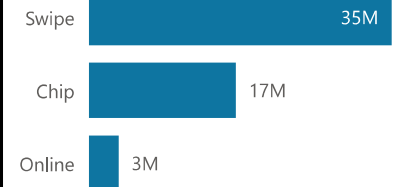
Qtr Revenue and total trans cost



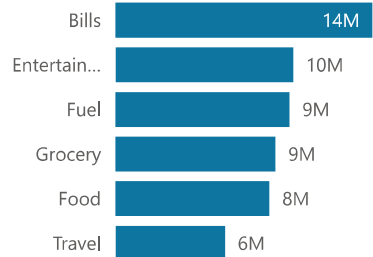
Week\_Start\_Date

01 January 2023

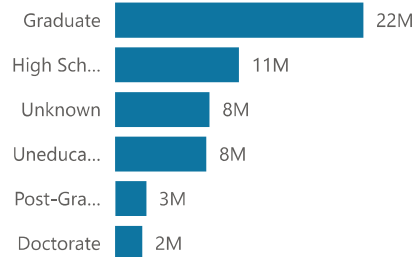
Revenue by Use type



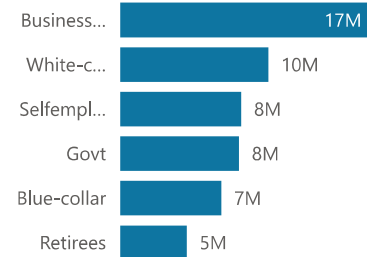
Revenue by Expenditure Type



Revenue by Education Type



Revenue by Customer Job type



Revenue by Card type

