

# CREDIT CARD TRANSACTION REPORT

Revenue

55M

Total Interest

7.84M

Amount

45M

Count

656K

## Filter Panel

Week\_Start\_Date

All

Q4

Q3

Q2

Q1

Silver

Blue

Gold

Platinu...

Medium

Low

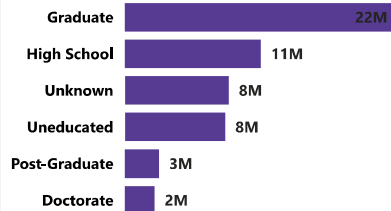
High

F

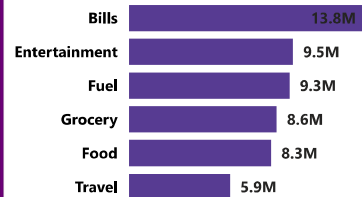
M

→ CC\_Customer

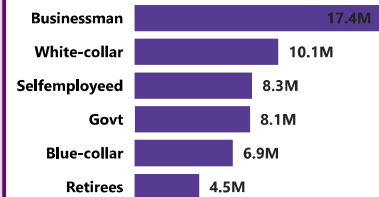
## Revenue by Education



## Revenue by Expenditure Type

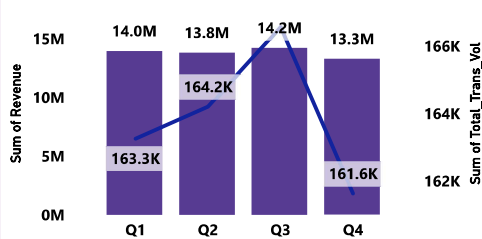


## Revenue by Job

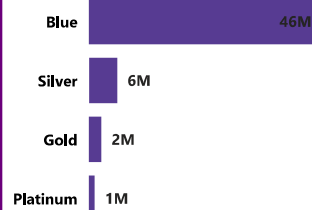


## QTR Revenue and Total Trans count

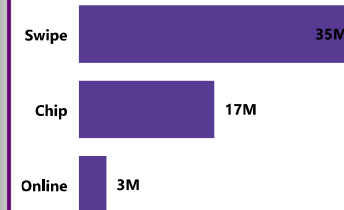
● Sum of Revenue ● Sum of Total\_Trans\_Vol



## Revenue by Card Type



## Revenue by Expenditure Type



Card_Category	Sum of Revenue	Sum of Total_Trans_Amt	Sum of Interest_Earned
Blue	46139398	36957875	64,95,887.74
Gold	2454072	2024078	3,73,784.16
Platinum	1135608	953314	1,61,629.05
Silver	5586332	4586746	8,12,081.28
Total	55315410	44522013	78,43,382.23