

# OPD & IPD Summary



Details

Archive\_Date

31-01-2018

31-03-2021

Case\_type

All

Specialty\_Name

All

## Total Wait List Comparison

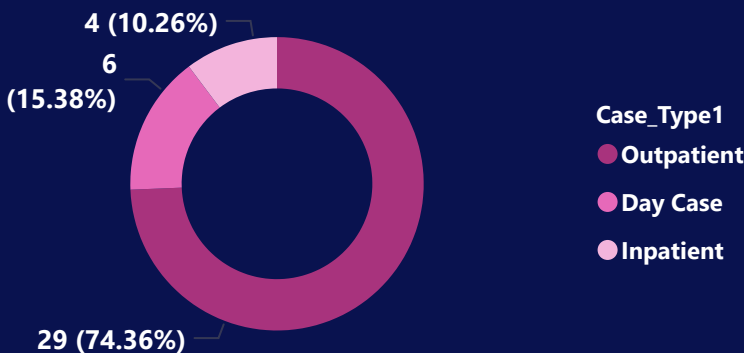
709K

Latest Month Wait List

640K

PY Latest Month Wait List

## Wait List bifurcation (by Case Type)



## Key Indicators - Patient Wait List (Median)

Average

Median

Rheumatology

4.00

Small Volume Specialities

1.00

Urology

8.00

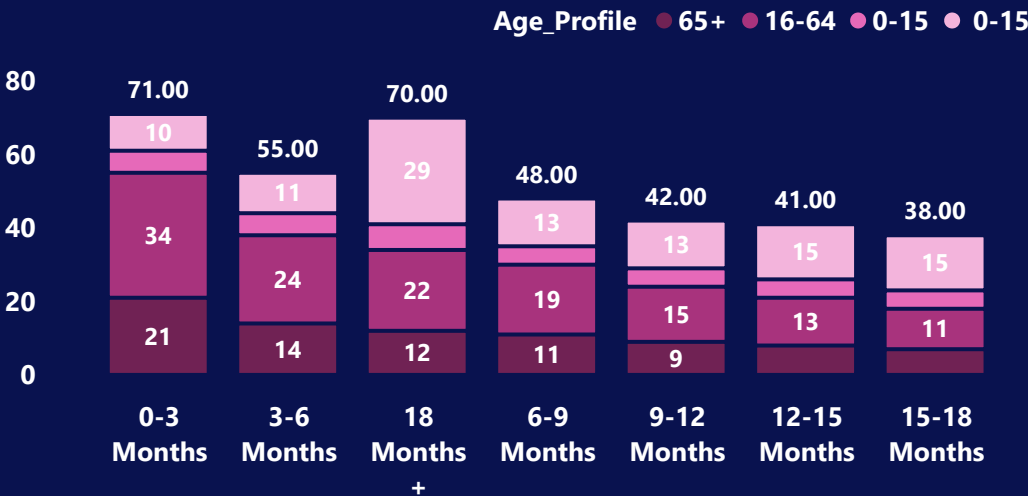
Vascular Surgery

4.00

Vitro-Retinal Surgery

1.00

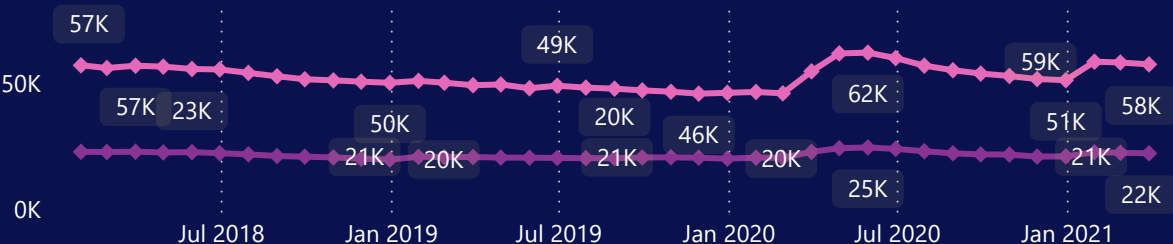
## Wait List Analysis - Time Bands Vs Age Profile



## Monthly Trend Analysis - Day Case / Inpatient vs. Outpatients

Sum of Total by Archive\_Date and Case\_type

Case\_type ◆ Day Case ◆ Inpatient



Sum of Total by Archive\_Date and Case\_type

Case\_type ◆ Outpatient

