

Credit Card Transaction Report

Total Interest
24M

Trans. Amount
134M

revenue
166M

trans. count
2M

Q4 Q3 Q2 Q1

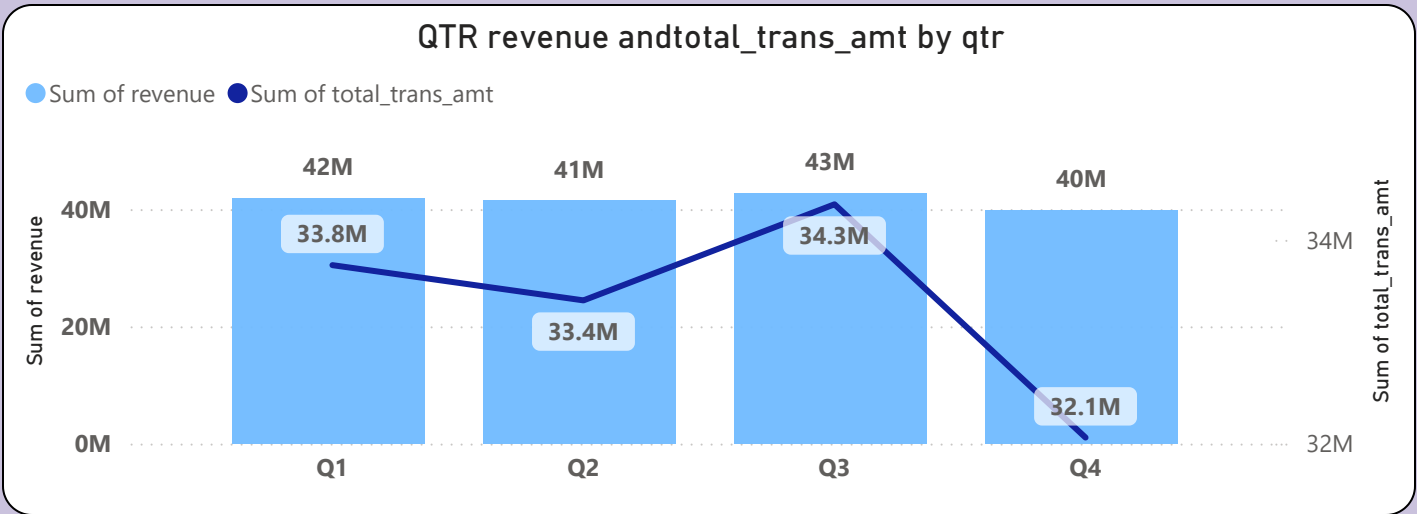
week_start_date
All

Silver Blue Gold Platinum

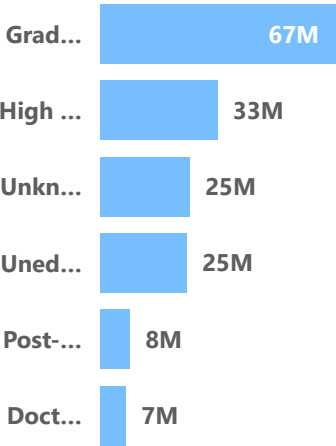
F M

medium 739.67M Low 739.10M High 738.20M


card_category	Sum of revenue	Sum of interest_earned	Sum of total_trans_amt
Blue	138418193	1,94,87,663.22	110873625
Gold	7362216	11,21,352.48	6072234
Platinum	3406824	4,84,887.15	2859942
Silver	16758997	24,36,243.84	13760238
Total	165946231	2,35,30,146.69	133566039



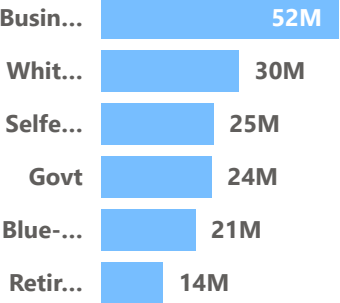
revenue by education type



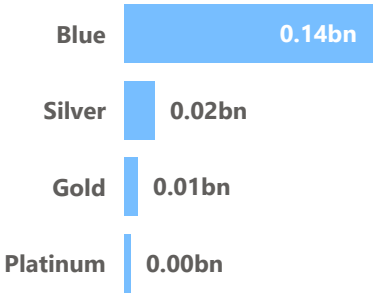
revenue by exp_type



revenue by customer job



revenue by card category



revenue by use chip

