

PPP Loan Population

Number of Approved	Approved Amount	Average loan size	Amount Forgiven	% of Total Amount Forgiven along Table (Across)
4,918,482	516,210,603,395	62,007,496,569	483,427,636,822	73.76%
6,333,410	271,075,977,724	52,727,370,610	171,971,438,214	26.24%

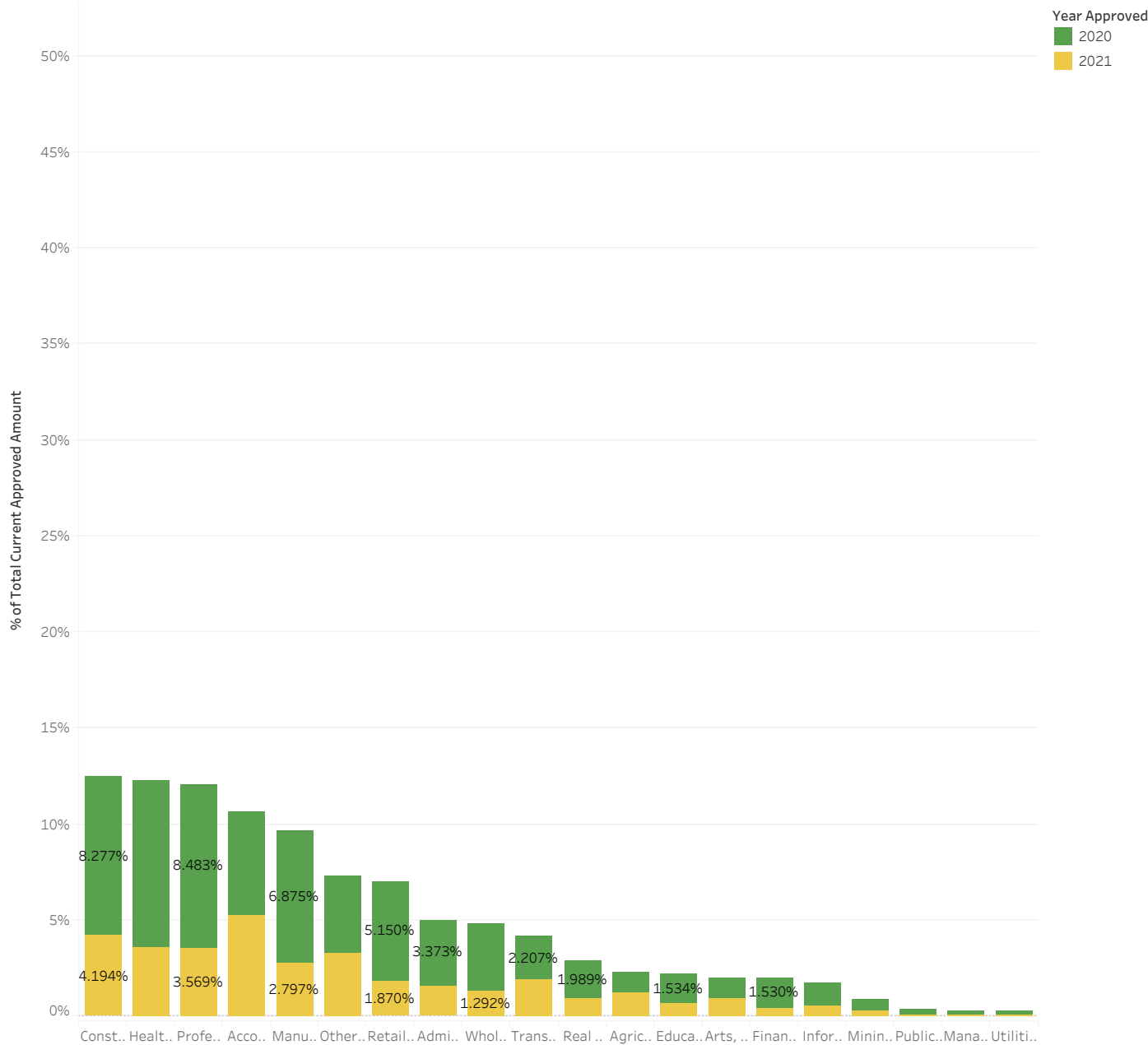
Year Approved

2020

2021

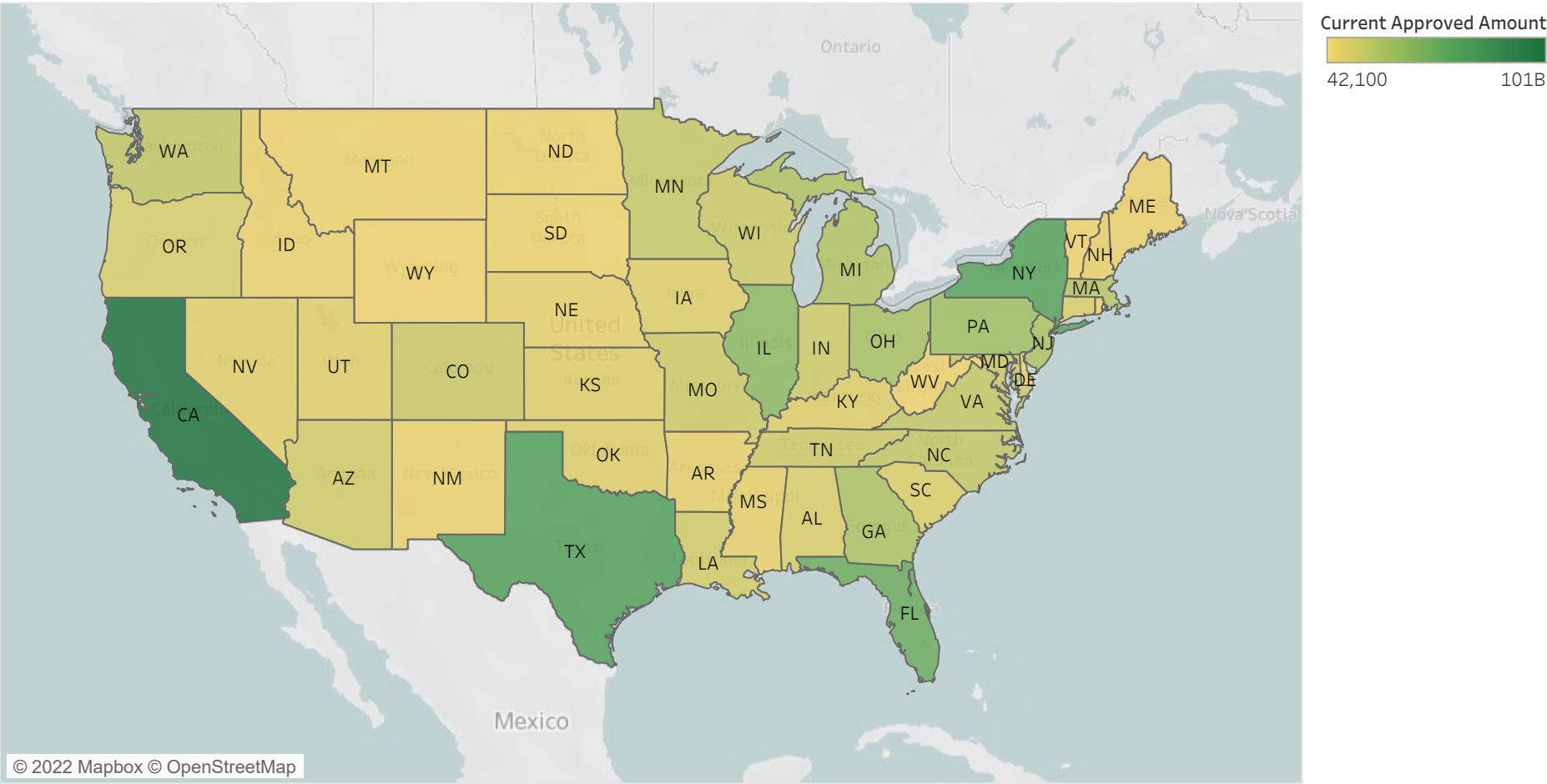
Number of Approved,Approved Amount,Average loan size,Amount Forgivenand% of Total Amount Forgiven along Table (Across). Colour shows details about Year Approved.The view is filtered on Year Approved, which keeps 2020and2021.

Percent Total By Sector



% of Total Current Approved Amount for each Sector. Colour shows details about Year Approved. The view is filtered on Year Approved, which keeps 2020 and 2021.

Amount Approved By Borrower State



Map based on Longitude (generated) and Latitude (generated). Colour shows sum of Current Approved Amount. The marks are labelled by Borrower State. The data is filtered on Year Approved, which keeps 2020 and 2021.

Top 10 by Originating Lender

Subsets Label	Originating Lender Calc	
Top 10 Originating Lender	Bank of America, National Association	
	Cross River Bank	
	JPMorgan Chase Bank, National Association	
	KeyBank National Association	
	PNC Bank, National Association	
	TD Bank, National Association	
	The Huntington National Bank	
	Truist Bank d/b/a Branch Banking & Trust Co	
	U.S. Bank, National Association	
	Wells Fargo Bank, National Association	
Others	Others	

In/Out of Top N Originating Lender by Current Approved

In

Out

Sum of Current Approved Amount broken down by In/Out of Top N Originating Lender by Current Approved,Subsets LabelandOriginating Lender Calc. Colour shows details about In/Out of Top N Originating Lender by Current Approved.The data is filtered on Year Approved, which keeps 2020and2021.

Top 10 by Originating Lender

Subsets Label	Originating Lender Calc	
Top 10 Originating Lender	Bank of America, National Association	32,710,176,518
	Cross River Bank	12,651,798,442
	JPMorgan Chase Bank, National Association	38,855,972,139
	KeyBank National Association	11,086,804,155
	PNC Bank, National Association	20,888,911,788
	TD Bank, National Association	11,492,611,128
	The Huntington National Bank	10,991,005,466
	Truist Bank d/b/a Branch Banking & Trust Co	16,193,309,481
	U.S. Bank, National Association	10,376,795,790
	Wells Fargo Bank, National Association	12,991,480,364
Others	Others	604,885,431,445

In/Out of Top N Originating Lender by Current Approved

In

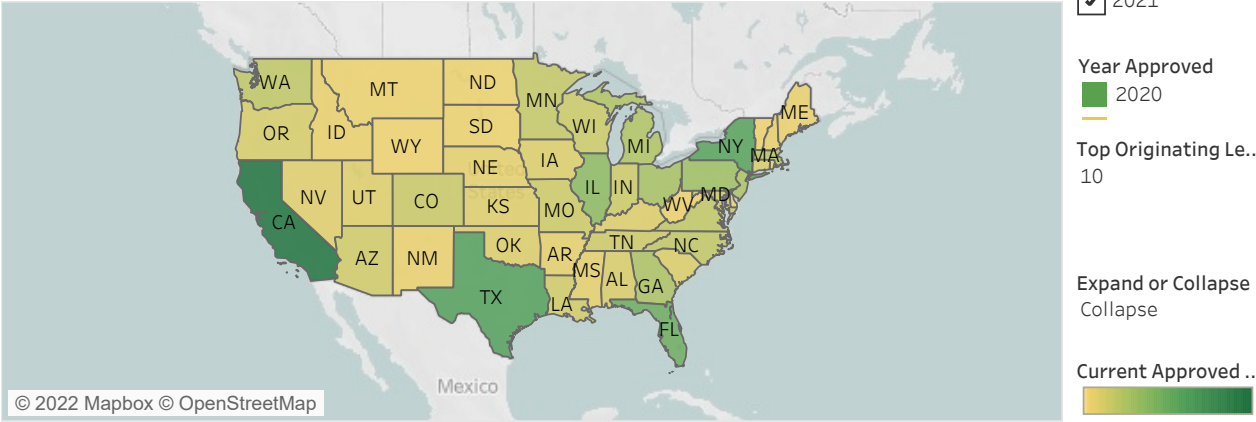
Out

Sum of Current Approved Amount broken down by In/Out of Top N Originating Lender by Current Approved,Subsets LabelandOriginating Lender Calc. Colour shows details about In/Out of Top N Originating Lender by Current Approved.The data is filtered on Year Approved, which keeps 2020and2021.

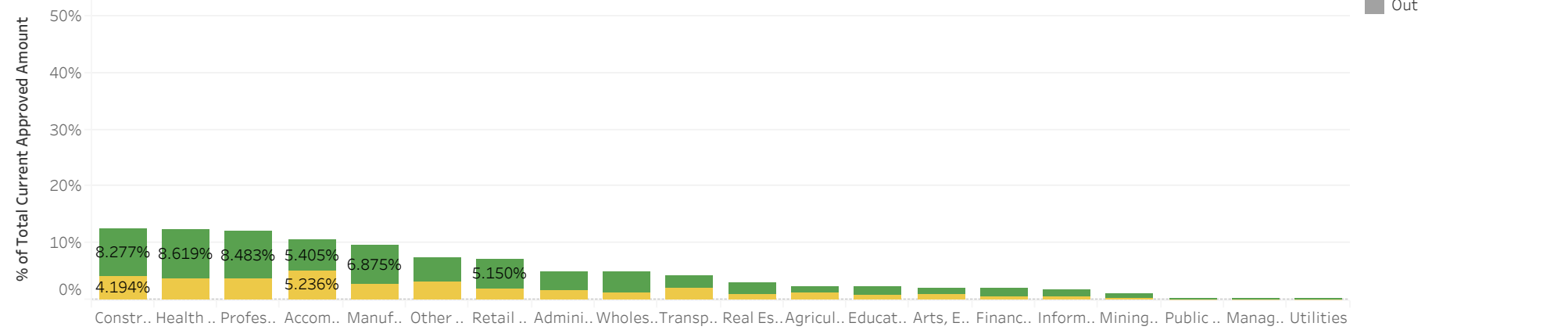
Top 10 by Originating Lender

Subsets Label	Originating Lender Calc	
Top 10 Originating Lender	Bank of America, National Association	32,710,176,518
	Cross River Bank	12,651,798,442
	JPMorgan Chase Bank, National Asso..	38,855,972,139
	KeyBank National Association	11,086,804,155
	PNC Bank, National Association	20,888,911,788
	TD Bank, National Association	11,492,611,128
	The Huntington National Bank	10,991,005,466
	Truist Bank d/b/a Branch Banking & T..	16,193,309,481
	U.S. Bank, National Association	10,376,795,790
	Wells Fargo Bank, National Associati..	12,991,480,364
Others	Others	604,885,431,445

Amount Approved By Borrower State



Percent Total By Sector



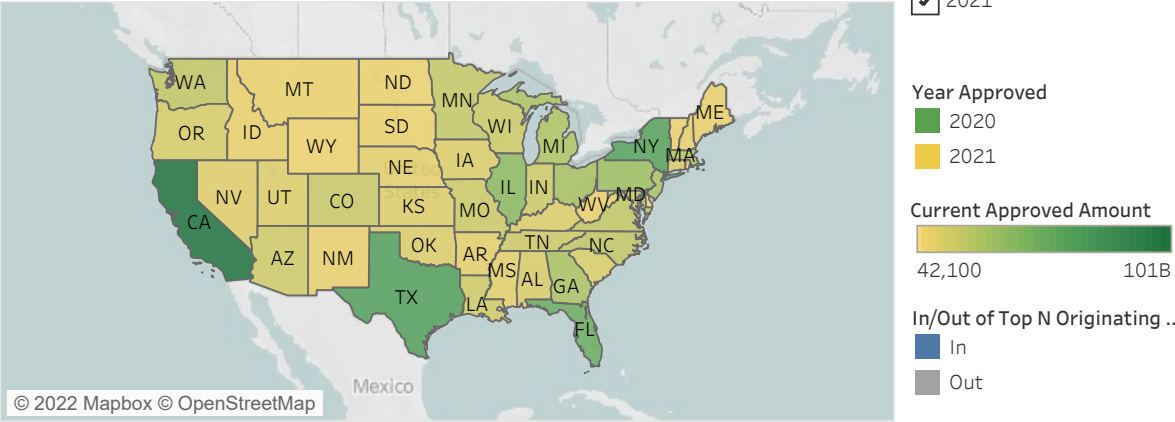
PPP Loan Population

Number of Approved	Approved Amount	Average loan size	Amount Forgiven	% of Forg
4,918,482	516,210,603,395	62,007,496,569	483,427,636,822	
6,333,410	271,075,977,724	52,727,370,610	171,971,438,214	

Top 10 by Originating Lender

Subsets Label	Originating Lender Calc	
Top 10 Originating Lender	Bank of America, National Association	32,710,176,518
	Cross River Bank	12,651,798,442
	JPMorgan Chase Bank, National Asso..	38,855,972,139
	KeyBank National Association	11,086,804,155
	PNC Bank, National Association	20,888,911,788
	TD Bank, National Association	11,492,611,128
	The Huntington National Bank	10,991,005,466
	Truist Bank d/b/a Branch Banking & T..	16,193,309,481
	U.S. Bank, National Association	10,376,795,790
	Wells Fargo Bank, National Associati..	12,991,480,364
Others	Others	604,885,431,445

Amount Approved By Borrower State



Percent Total By Sector

