



Overall



Vehicle Type



Revenue



Cancellation



Ratings

Date

01 July ...	02 July ...	03 July ...
04 July ...	05 July ...	06 July ...
07 July ...	08 July ...	09 July ...

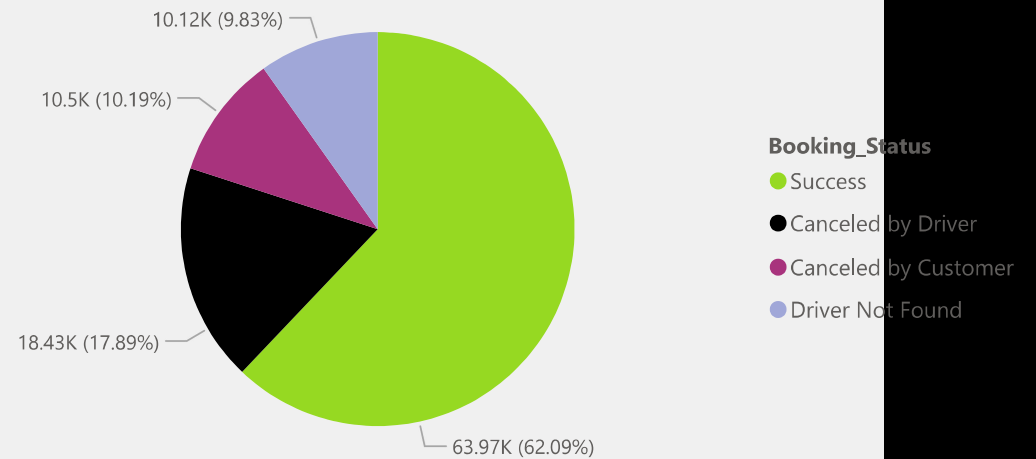
Total Bookings

103024

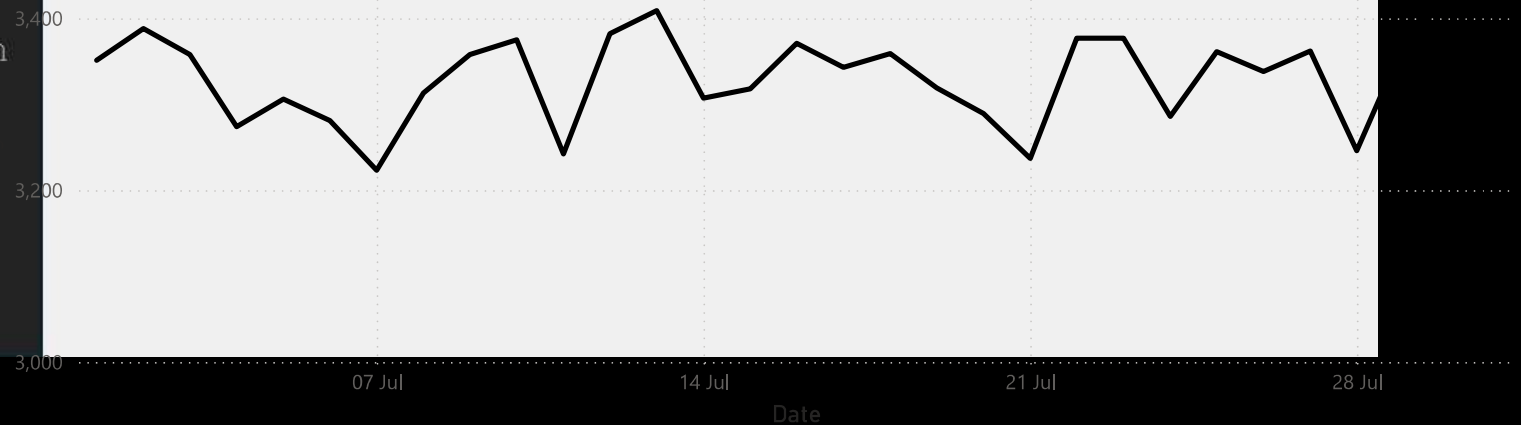
Total Bookings Value

35M

Booking Status Breakdown



Ride Volume Over Time





Overall



Vehicle Type



Revenue



Cancellation



Ratings

01 July 2024

02 July 2024

03 July 2024

Vehicle Type	Total Booking Value	Success Booking Value	Avg. Distance Travelled	Total Distance Travelled
 Prime Sedan	8.30M	5.22M	25.01	235K
 Prime SUV	7.93M	4.88M	24.88	224K
 Prime Plus	8.05M	5.02M	25.03	227K
 Mini	7.99M	4.89M	24.98	226K
 Auto	8.09M	5.05M	10.04	92K
 Bike	7.99M	4.97M	24.93	228K
 E-Bike	8.18M	5.05M	25.15	231K



Overall



Vehicle Type



Revenue

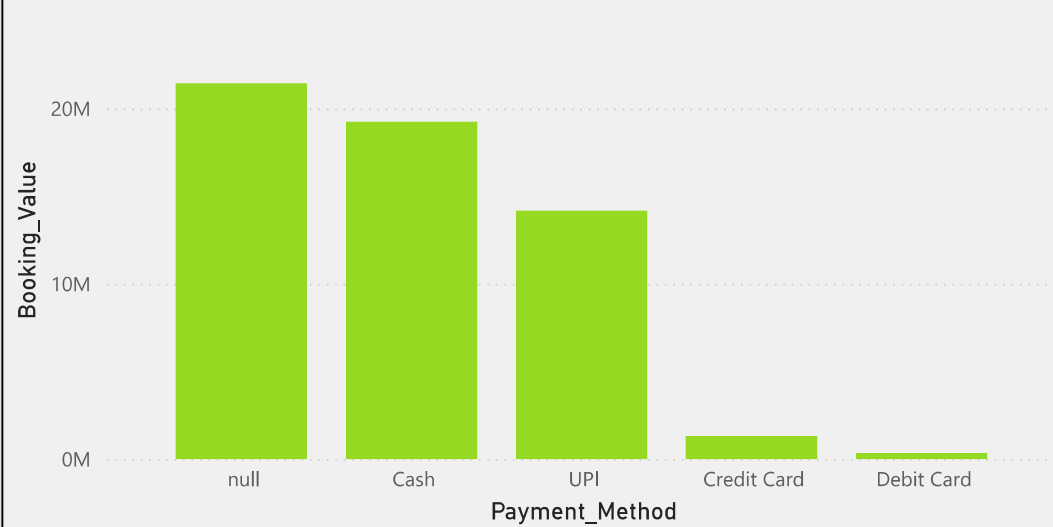


Cancellation



Ratings

Revenue by Payment\_Method



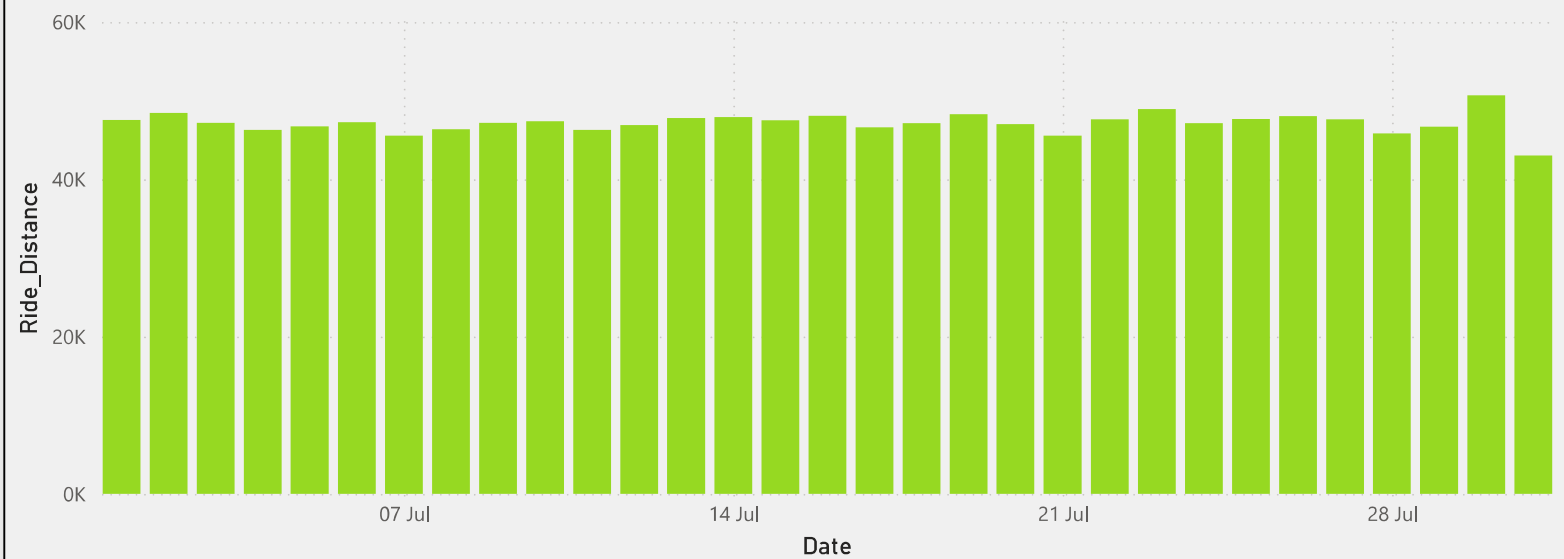
Date

01 July ...	02 July ...	03 July ...

Top 5 Customers

Customer_ID	Sum of Booking_Value
CID308763	6281
CID353074	6110
CID734557	6177
CID785112	8025
CID836942	6019
<b>Total</b>	<b>32612</b>

Revenue by Payment\_Method





Overall



Vehicle Type



Revenue



Cancellation



Ratings

Date

01 July ...

02 July ...

03 July ...

Total Bookings

103024

Succeeded Bookings

63967

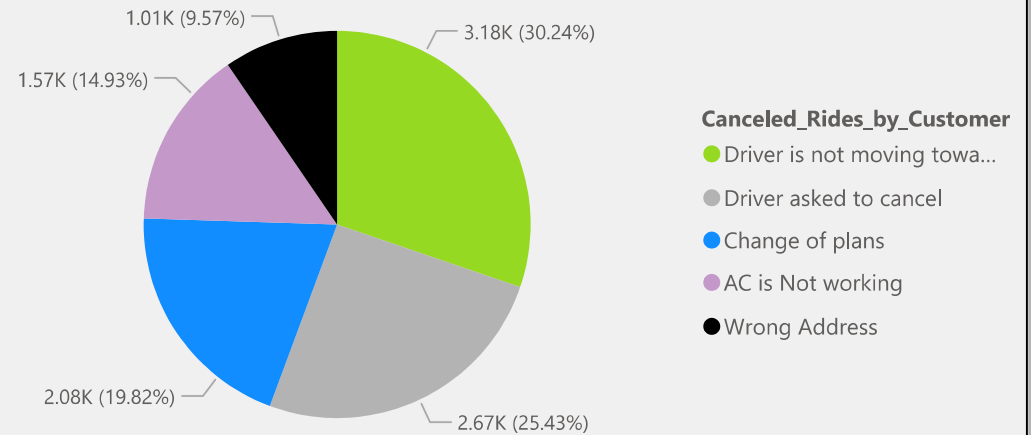
Cancelled Bookings

28933

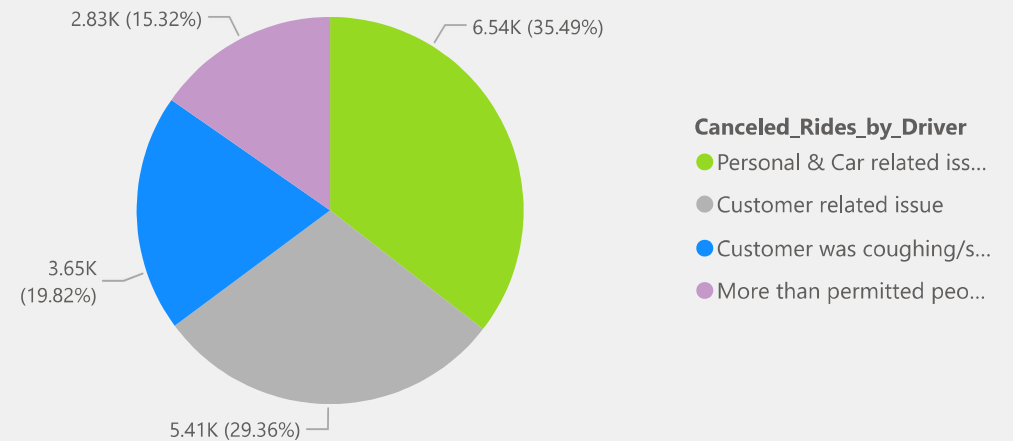
Cancellation Rate

28.08

Cancelled Rides By Customers



Cancelled Rides By Drivers





Overall



Vehicle Type



Revenue



Cancellation



Ratings

01 July 2024

02 July 2024

03 July 2024

### Driver Ratings

Prime Sedan	Prime SUV	Prime Plus	Mini	Auto	Bike	E-Bike
3.99	4.01	4.00	3.99	4.00	3.98	4.01

### Customer

Prime Sedan	Prime SUV	Prime Plus	Mini	Auto	Bike	E-Bike
4.00	4.01	4.00	3.99	4.00	3.98	4.01