

HR ANALYTICS DASHBOARD

MANAGEMENT HR

Education
All

Employee Count

1,470

Attrition Count

237

Attrition Rate

16.12%

Active Employees

1,233

Avg. Age

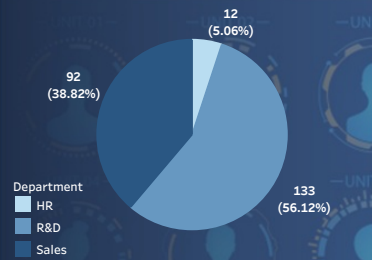
37

Attrition By Gender

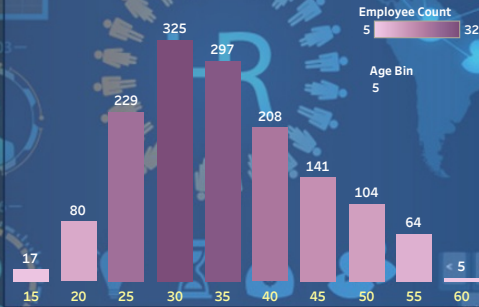
Female 87

Male 150

Department wise Attrition



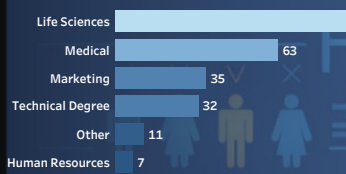
No of Employees By Age Group



Job Satisfaction Rating

	1	2	3	4	Grand Tot..
Healthcare Repr..	26	19	43	43	131
Human Resources	10	16	13	13	52
Laboratory Tech..	56	48	75	80	259
Manager	21	21	27	33	102
Manufacturing D..	26	32	49	38	145
Research Director	15	16	27	22	80
Research Scienti..	54	53	90	95	292
Sales Executive	69	54	91	112	326
Sales Represent..	12	21	27	23	83
Grand Total	289	280	442	459	1,470

Education wise Attrition



Attrition Rate By Gender for Different Age Group

