

Credit Card Transaction Report

Q4	Q3	Q2	Q1
806.4M	734.0M	715.4M	710.6M

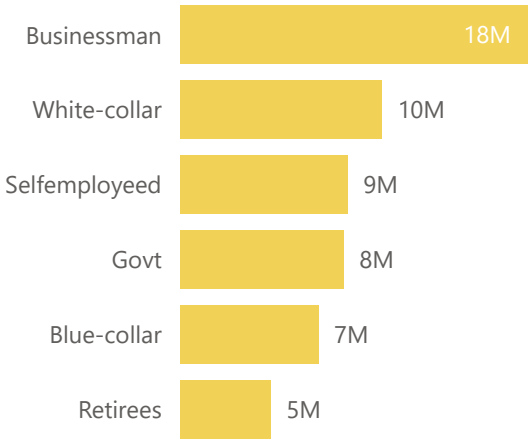
F	M
742.7M	742.5M

Gold	Silver	Blue	Platinum
743.6M	743.6M	742.6M	729.9M

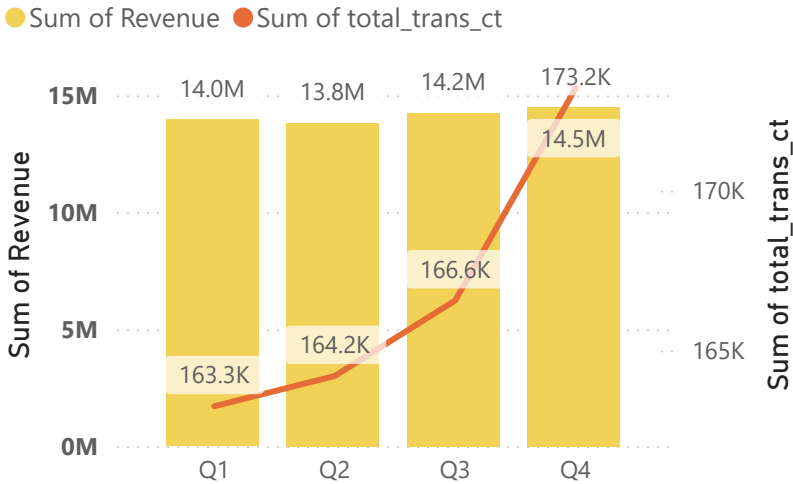
Low	Mid	High
742.8M	742.8M	742.1M

Week Start Date
All

Revenue by Customer job



QTR Revenue and Total Txn count



Revenue

56.5M

Total Interest

8.0M

Txn Amount

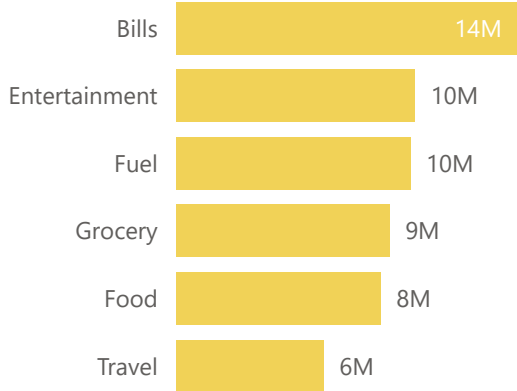
45.5M

Txn Count

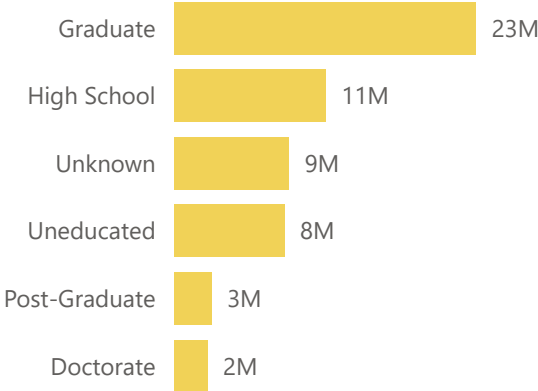
667.2K

card_category	Sum of Revenue	Sum of total_trans_amt	Sum of interest_earned
Blue	47188612	37840749	6614173
Gold	2533682	2091362	384755
Platinum	1135608	953314	161629
Silver	5659109	4647596	821923
Total	56517011	45533021	7982480

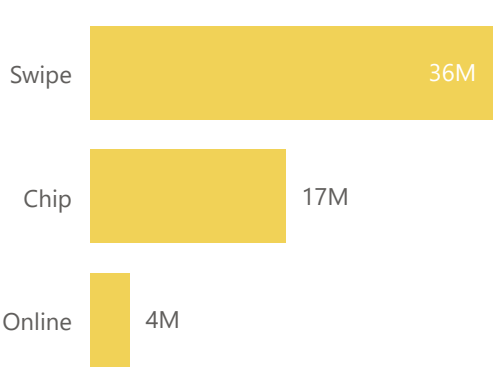
Revenue by Expenditure type



Revenue by Education level



Revenue by Usage/Mode



Revenue by Card category

