

Financial Analysis Dashboard

Years			Quarter			Rank		
Select all	2019	2020	QTR 1	QTR 2	QTR 3	Store 1	Store 2	Store 3
			QTR 4			Store 4	Store 5	

Total Revenue (USD)

127.41M

Total Average Revenue...

39.04K

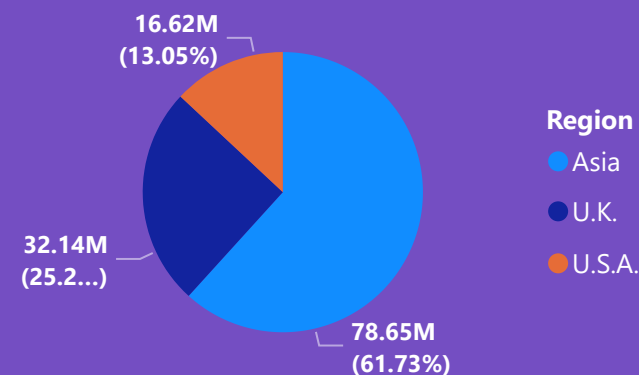
Total Country

3.264K

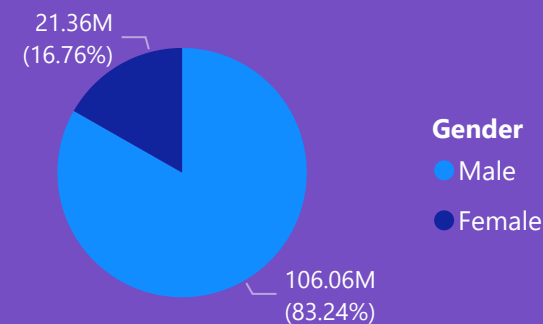
Total Transaction

3.264K

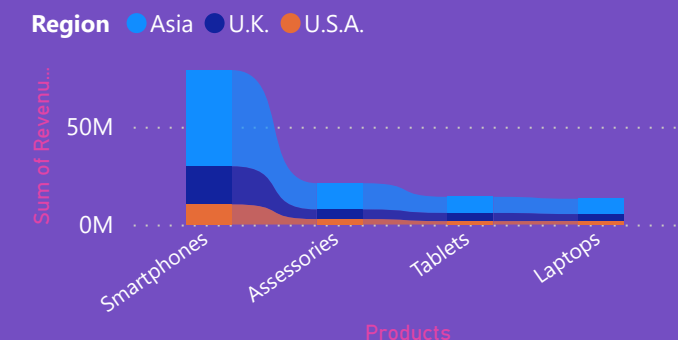
Total Revenue by Region



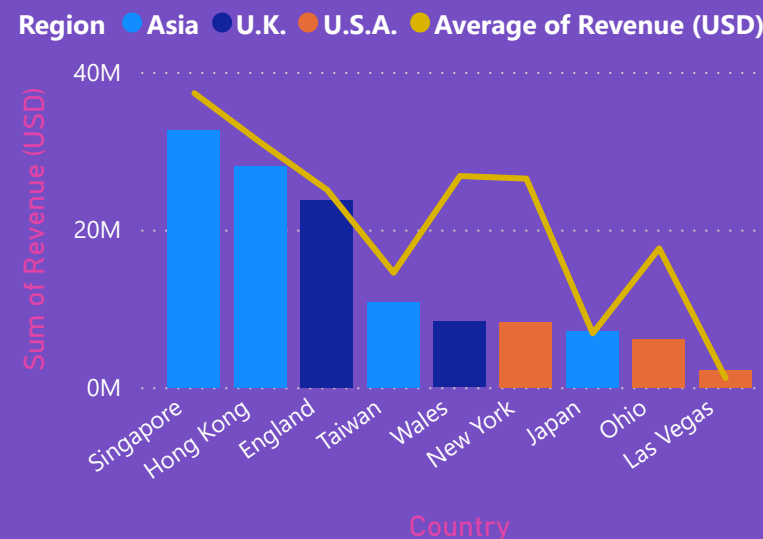
Sum of Revenue (USD) by Gender



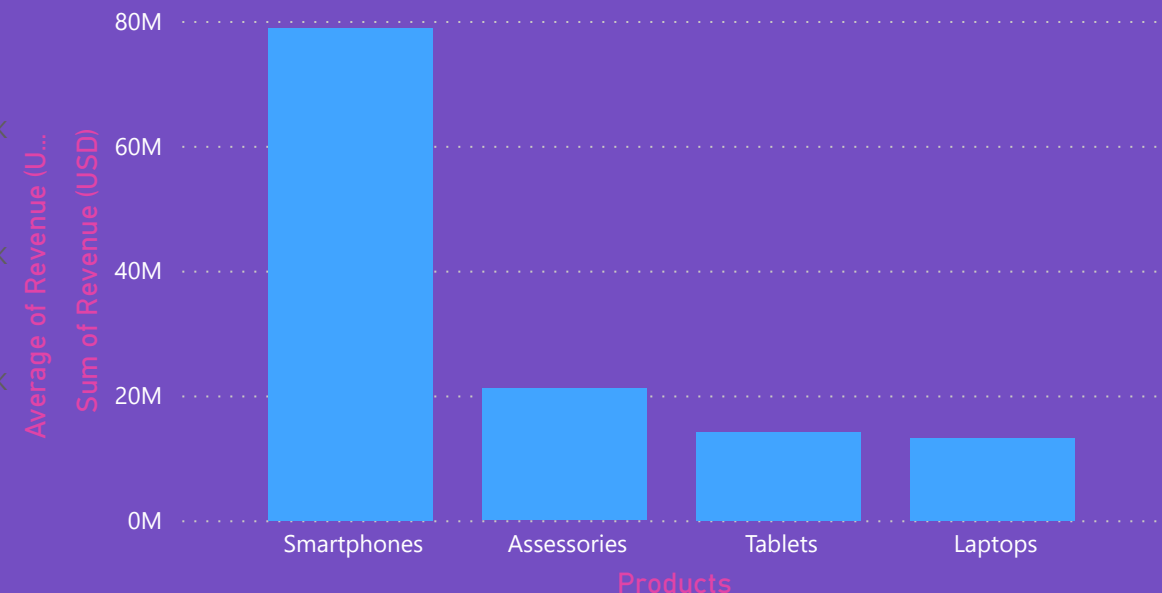
Sum of Revenue (USD) by Products and Region



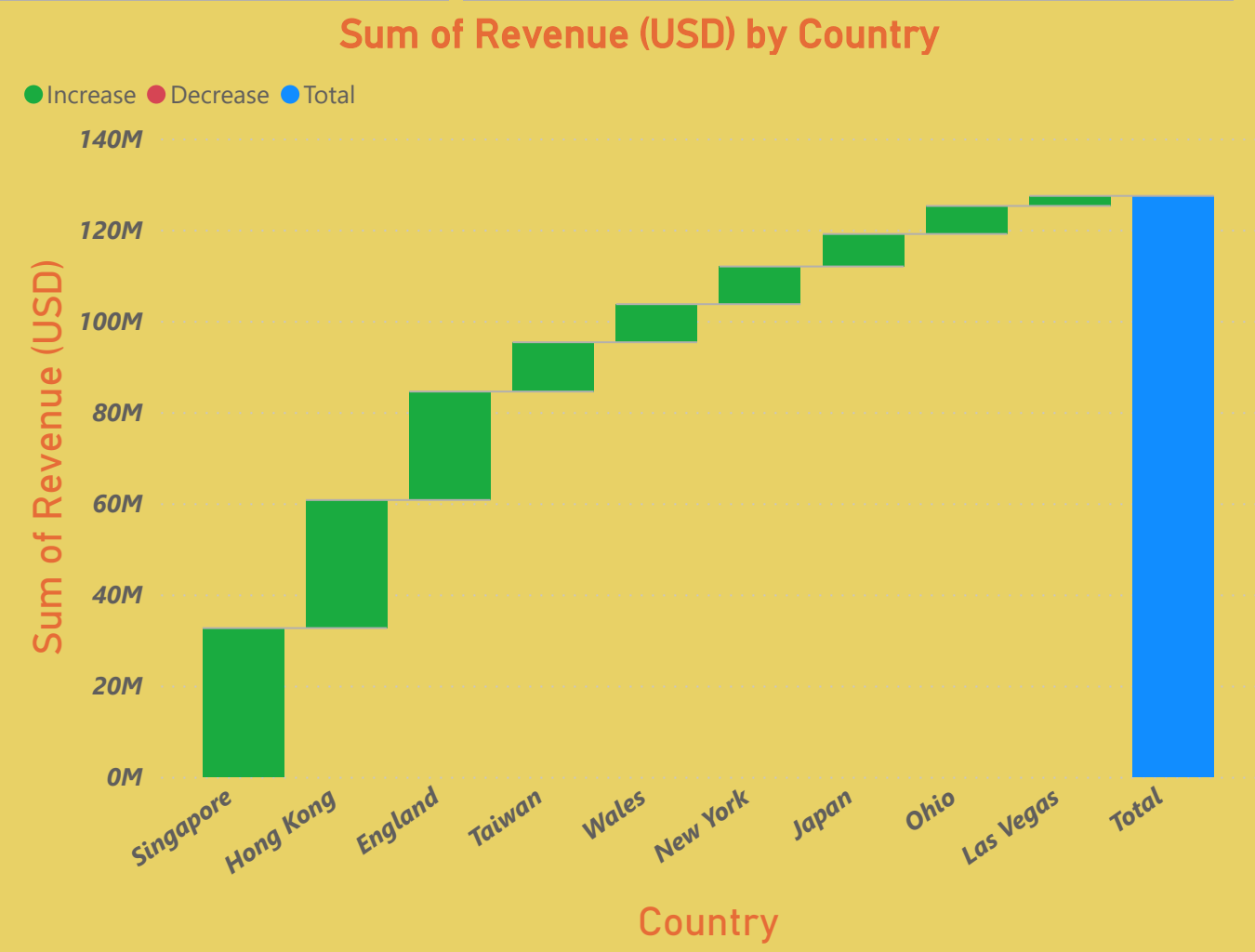
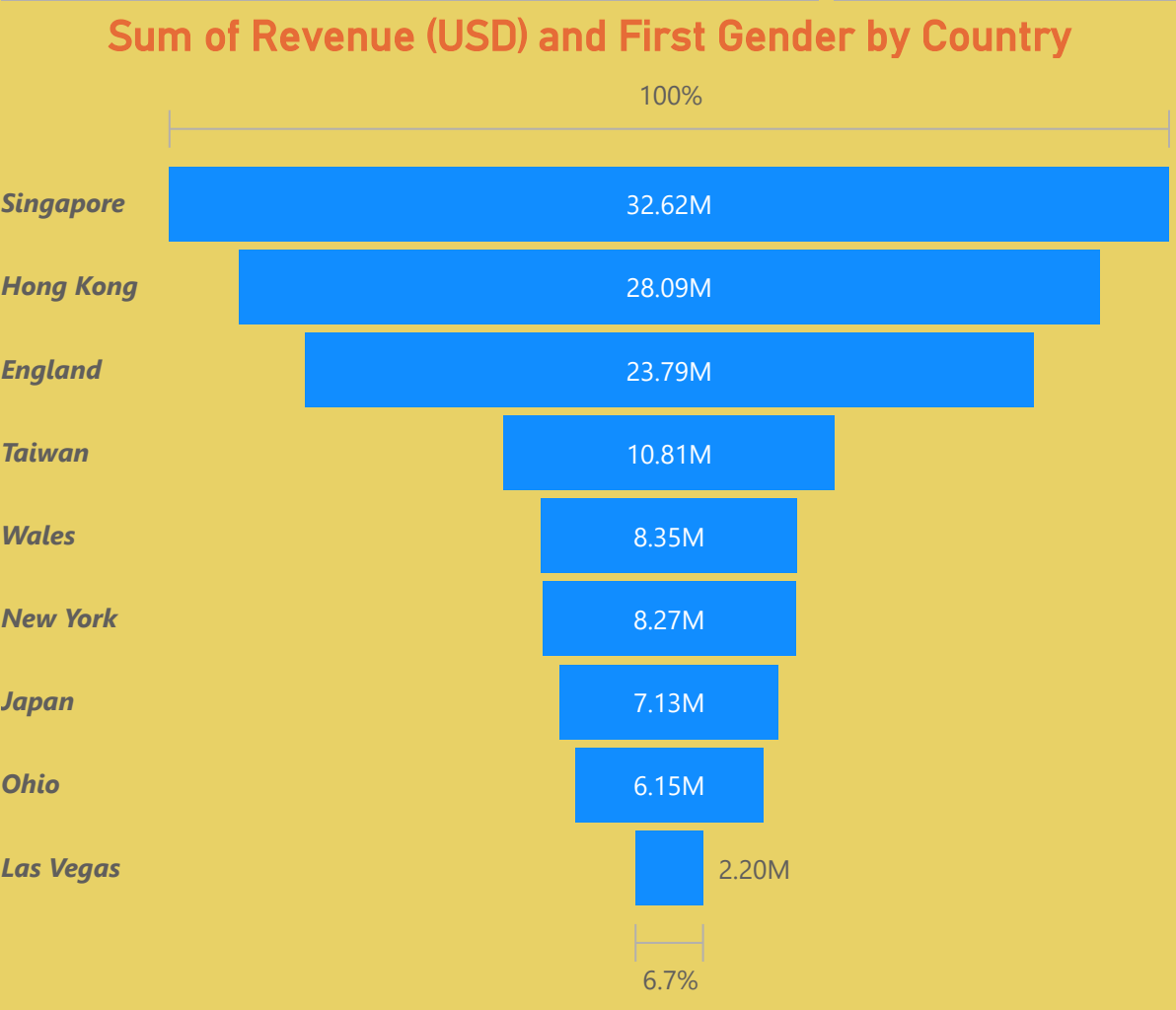
Sum of Revenue (USD) and Average of Revenue (USD) by Country and Region



Sum of Revenue (USD) by Products



Country		
Select all	England	Hong Kong
Japan	Las Vegas	New York
Ohio	Singapore	Taiwan



First Name	Last Name	Gender	Age	Sales Reps	Country	Rank Levels	Region	Sum of Revenue (USD)
Aaron	Cheng	Male	32	Aaron C.	Taiwan	D4	Asia	2,163,330.71
Andrew	Tan	Male	45	Andrew T.	Singapore	A1	Asia	20,920,686.97
Bryan	Kingston	Male	27	Bryan K.	New York	A1	U.S.A.	8,273,187.89
Claire	Pullman	Female	38	Claire P.	England	B2	U.K.	6,930,946.28
Dennis	Cheng	Male	35	Dennis C.	Taiwan	B2	Asia	8,649,488.06
Edson	Lau	Male	28	Edson L.	Hong Kong	D5	Asia	3,453,300.71
Emma	Jones	Female	28	Emma J.	Las Vegas	D5	U.S.A.	2,200,990.77
George	Campbell	Male	32	George C.	Ohio	D4	U.S.A.	6,147,842.04
Jansen	Brown	Male	46	Jansen B.	England	A1	U.K.	13,743,773.06
Jason	Wong	Male	38	Jason W.	Singapore	B2	Asia	8,313,976.45
Louis	Ng	Male	44	Louis N.	Hong Kong	A1	Asia	19,008,610.84
Michelle	Lim	Female	29	Michelle L.	Singapore	D5	Asia	3,384,749.78
Simon	Walsh	Male	25	Simon W.	England	D5	U.K.	3,112,132.04
Toshiro	Takuji	Male	36	Toshiro T.	Japan	B2	Asia	3,919,573.19
Trevor	Parr	Male	32	Trevor P.	Wales	D4	U.K.	8,352,822.38
Winnie	Cheung	Female	35	Winnie C.	Hong Kong	C3	Asia	5,632,002.98
Yui	Matsuko	Female	32	Yui M.	Japan	D4	Asia	3,206,644.79
Total								127,414,058.93