

# Superstore Sales United States 2019-2021

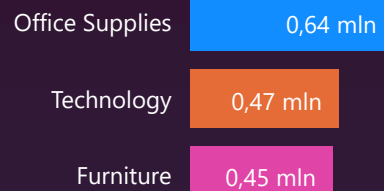
Central

East

South

West

## Sales by Category



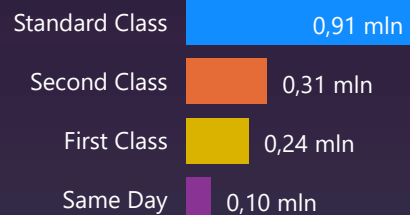
Sales  
2 mln

Profit  
175 tys.

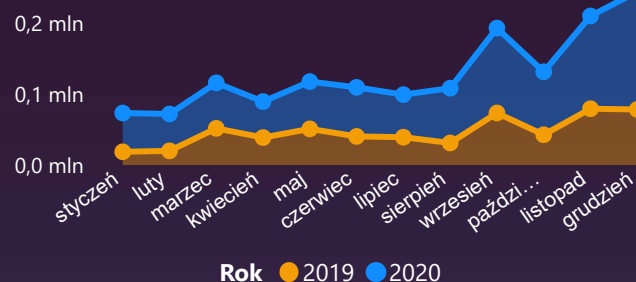
Last Order  
31 grudnia 2020

First Order  
1 stycznia 2019

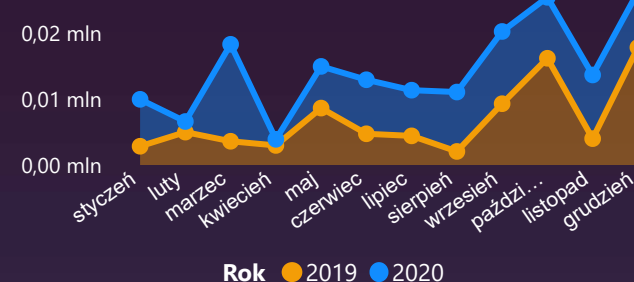
## Sales by Ship Mode



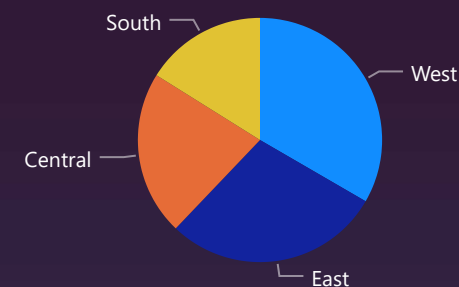
## Sales by Month



## Profit by Month



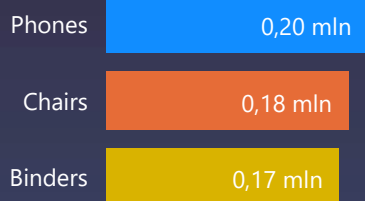
## Sales by Region



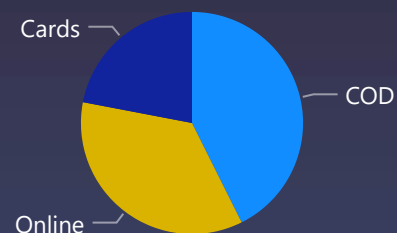
Average Delivery Time  
4

Quantity  
22 tys.

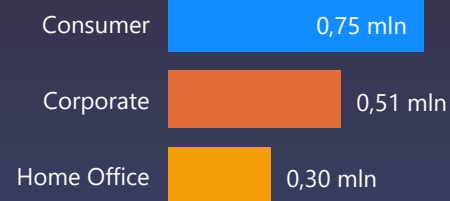
## Sales by Sub-Category



## Sales by Payment Mode



## Sales by Segment



## Sales & Profit by State

