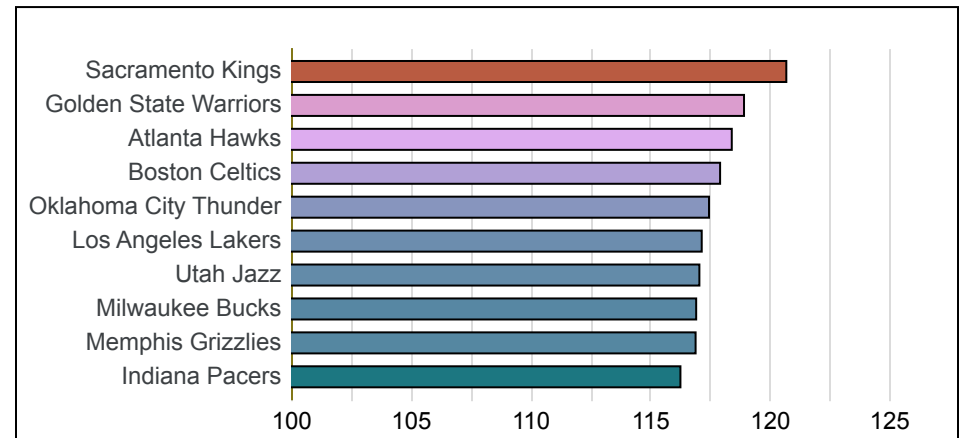


NBA Players and Teams statistics

Points per player

	Player Name	Avg points per game
1.	Jayson Tatum	35
2.	James Harden	35
3.	Jaylen Brown	35
4.	Stephen Curry	33
5.	LeBron James	31
6.	Paulo Banchero	27
		1 - 65 / 65 < >

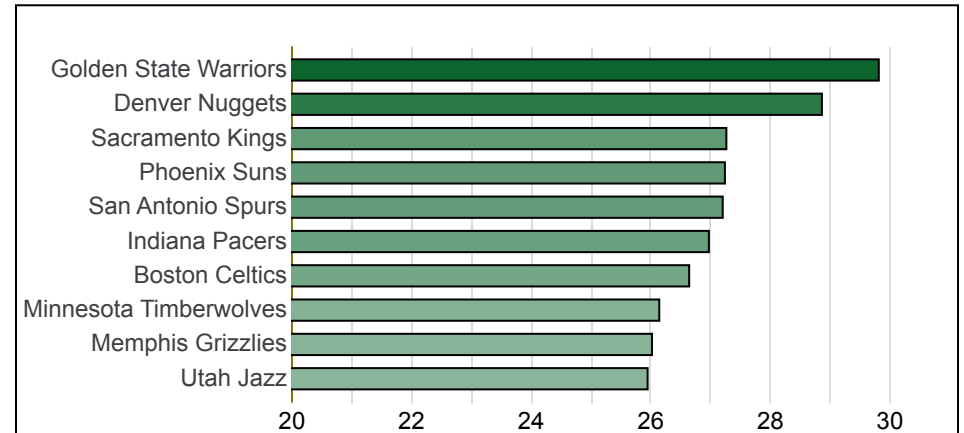
Average points per Team



Assists per player

	Player Name	Avg points per game
1.	Jayson Tatum	35
2.	James Harden	35
3.	Jaylen Brown	35
4.	Stephen Curry	33
5.	LeBron James	31
6.	Paulo Banchero	27
		1 - 65 / 65 < >

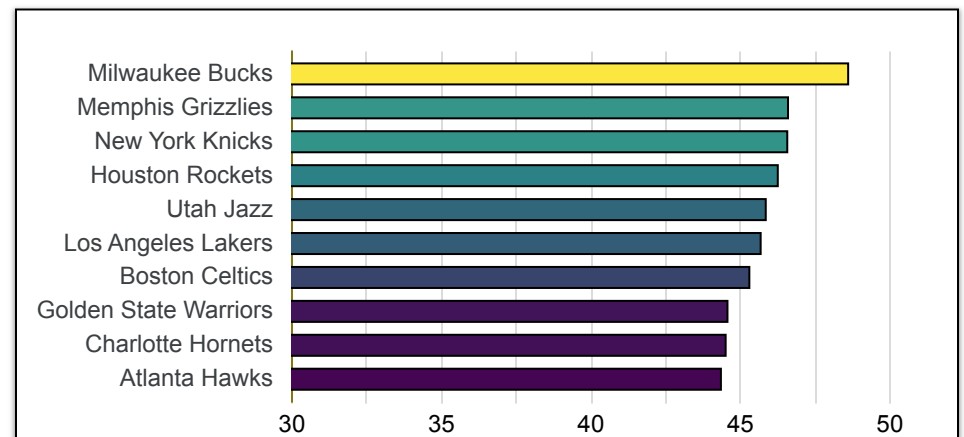
Average assists per Team



Rebounds per player

	Player Name	Avg points per game
1.	Jayson Tatum	35
2.	James Harden	35
3.	Jaylen Brown	35
4.	Stephen Curry	33
5.	LeBron James	31
6.	Paulo Banchero	27
		1 - 65 / 65 < >

Average rebounds per Team



NBA Teams past seasons statistics

Team

Season

	Team	Season	AST	BLK	FG	FGA	FT	G	MP	ORB	PF	PTS	Rk	STL	ThreeP	TwoP	TOV
1.	Houston Rockets	2023	1835	374	3329	7287	1567	82	19755	1100	1679	9081	28	600	856	2473	1332
2.	Orlando Magic	2023	1906	382	3323	7074	1607	82	19780	833	1652	9136	26	603	883	2440	1236
3.	Utah Jazz	2023	2129	429	3485	7365	1536	82	19805	968	1679	9600	7	500	1094	2391	1259
4.	Toronto Raptors	2023	1961	424	3434	7489	1506	82	19805	1043	1641	9254	24	772	880	2554	956
5.	Miami Heat*	2023	1955	243	3215	6991	1567	82	19805	796	1516	8977	30	655	980	2235	1106
6.	League Average	2023	2076	382	3442	7241	1508	82	19828	856	1638	9404	null	598	1012	2430	1156
7.	Sacramento Kings*	2023	2237	275	3573	7232	1624	82	19830	782	1616	9898	1	574	1128	2445	1106
8.	Milwaukee Bucks*	2023	2115	403	3504	7411	1364	82	19830	914	1481	9589	8	521	1217	2287	1199
9.	Minnesota Timberwol...	2023	2145	444	3515	7167	1467	82	19830	749	1768	9494	13	657	997	2518	1258
10.	Los Angeles Clippers*	2023	1959	364	3370	7059	1533	82	19830	803	1598	9314	18	580	1041	2329	1167
11.	Charlotte Hornets	2023	2062	425	3385	7413	1447	82	19830	901	1661	9098	27	634	881	2504	1164
12.	Oklahoma City Thunder	2023	2002	341	3533	7590	1572	82	19855	934	1722	9633	5	676	995	2538	1069
13.	New Orleans Pelicans	2023	2122	337	3447	7180	1585	82	19855	866	1678	9378	15	681	899	2548	1196
14.	San Antonio Spurs	2023	2232	322	3533	7593	1292	82	19855	965	1630	9269	23	572	911	2622	1253
15.	Los Angeles Lakers*	2023	2072	378	3516	7298	1691	82	19880	818	1466	9608	6	526	885	2631	1154
16.	Philadelphia 76ers*	2023	2063	389	3347	6870	1719	82	19880	715	1675	9448	14	635	1035	2312	1121
17.	Cleveland Cavaliers*	2023	2045	384	3408	6984	1439	82	19880	795	1560	9205	25	586	950	2458	1094
18.	Chicago Bulls	2023	2006	371	3488	7116	1446	82	19905	694	1551	9276	22	644	854	2634	1097
19.	Dallas Mavericks	2023	1880	304	3283	6909	1554	82	19930	625	1697	9366	16	514	1246	2037	1002
20.	New York Knicks*	2023	1880	340	3444	7328	1589	82	19955	1031	1666	9514	11	527	1037	2407	1065

1 - 93 / 93<>

Last Name ▾

Team ▾

Season Dict

	Season...	Season Label	Start Year	End Year
1.	2020	2020-2021	2020	2021
2.	2021	2021-2022	2021	2022
3.	2022	2022-2023	2022	2023
1 - 3 / 3 < >				

Players Dict

	Player ID ▾	Name	Surname	Active?
1.	1643141	Jahmyl	Telfort	true
2.	1643047	CJ	Huntley	true
3.	1643024	Chris	Mañon	true
4.	1643007	Taelon	Peter	true
5.	1642964	Brooks	Barnhizer	true
6.	1642962	Drake	Powell	true
7.	1642959	Chris	Youngblood	true
8.	1642954	Will	Richard	true
9.	1642950	Lachlan	Olbrich	true
10.	1642949	Yanic Konan	Niederhäuser	true
11.	1642948	Ryan	Nembhard	true
12.	1642947	Eli John	Ndiaye	true
13.	1642939	Miles	Kelly	true
14.	1642938	Curtis	Jones	true
1 - 100 / 5103 < >				

Teams Dict

	Team ID	Abbrev	City	State	Team name	Founding
1.	1610612758	SAC	Sacramento	California	Sacramento Kings	1948
2.	1610612764	WAS	Washington	District of ...	Washington Wizards	1961
3.	1610612741	CHI	Chicago	Illinois	Chicago Bulls	1966
4.	1610612760	OKC	Oklahoma ...	Oklahoma	Oklahoma City Th...	1967
5.	1610612749	MIL	Milwaukee	Wisconsin	Milwaukee Bucks	1968
6.	1610612756	PHX	Phoenix	Arizona	Phoenix Suns	1968
7.	1610612739	CLE	Cleveland	Ohio	Cleveland Cavaliers	1970
8.	1610612746	LAC	Los Angeles	California	Los Angeles Clipp...	1970
1 - 30 / 30 < >						

	Abbreviation	Description
1.	FG%	Field Goal Percentage
2.	3P%	3-Point Field Goal Percentage
3.	2P	2-Point Field Goals
4.	2PA	2-point Field Goal Attempts
5.	FT	Free Throws
6.	FTA	Free Throw Attempts
7.	FT%	Free Throw Percentage
8.	DRB	Defensive Rebounds
9.	TDB	Total Rebounds
1 - 24 / 24 < >		