

Operating Systems EE431L

Complex Engineering Problem - Report



Parallelized implementation of Gauss-Seidel method using OpenMP and POSIX Threads

Submitted by:

2016-EE-189 Muhammad Kamil

Submitted to:

Mr. M. Usama Zubair

CEP Report

Parallelized implementation of Gauss-Seidel
method using OpenMP and POSIX Threads

Muhammad Kamil 2016-EE-189 kamiljaved98@gmail.com

December 2020

*Department of Electrical Engineering
University of Engineering & Technology, Lahore*

Table of Contents

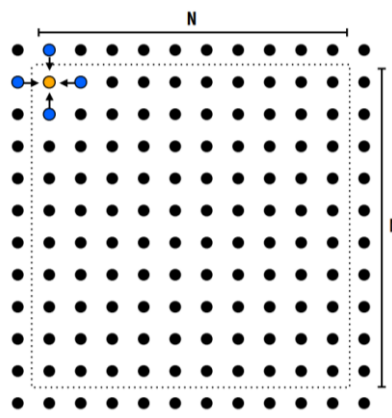
<i>Section</i>	<i>Part</i>	<i>Title</i>	<i>Page No.</i>
I		PROBLEM STATEMENT	4
II		RED-BLACK CELLS APPROACH	
	1	Sequential Implementation	5
	2	Parallel Implementation with OpenMP	
		(a) using pragma omp critical	7
		(b) using per-thread diff (no padding)	9
		(c) using per-thread diff (with padding)	11
	3	Parallel Implementation with Pthreads	
		(a) using mutex lock	13
		(b) using per-thread diff (no padding)	15
		(c) using per-thread diff (with padding)	17
III		ANTI-DIAGONALS APPROACH	
	1	Sequential Implementation	19
	2	Parallel Implementation with OpenMP	
		(a) using pragma omp critical	21
		(b) using per-thread diff (no padding)	23
		(c) using per-thread diff (with padding)	25
	3	Parallel Implementation with Pthreads	
		(a) using mutex lock	27
		(b) using per-thread diff (no padding)	29
		(c) using per-thread diff (with padding)	31
IV		SUMMARY OF RESULTS	33

Section I

Problem Statement

The task is to solve a partial differential equation on $(N+2) \times (N+2)$ grid (2D), in a parallel fashion, that is, to perform Gauss-Seidel sweeps over the grid until convergence. For a cell at point $[i, j]$, the new value is calculated using the formula:

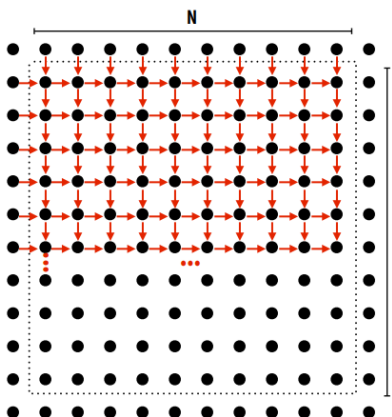
$$A[i, j] = 0.2 \times (A[i, j] + A[i, j - 1] + A[i - 1, j] + A[i, j + 1] + A[i + 1, j])$$



The simplest method to do a sweep would be to start at the first cell (indicated in yellow above), and move through the row, and then onto the next row. Repeat the process until convergence occurs.

To implement this in a parallelized method, some dependencies (per iteration over entire grid) must be taken care of, enumerated below.

1. Each row element depends on element to left.
2. Each row depends on previous row.



In this report, two approaches, namely (1) Red-Black Cells Approach, and (2) Anti-Diagonals Approach, are discussed, and the results of their implementation have been shared.

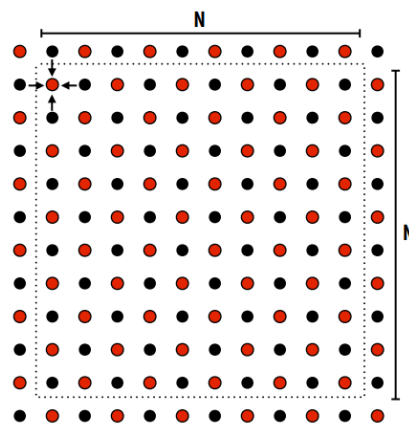
Section II.1

RED-BLACK CELLS APPROACH

Sequential Implementation

Methodology

In this approach, the alternate grid cells are bunched into red and black groups, as follows:



First, update all red cells. When done updating red cells, update all black cells (respect dependency on red cells). Repeat until convergence.

The following pseudocode sums up the process (for sequential approach):

```
convert image to grayscale

begin loop1

    diff = 0

    for each red cell 'redc'
        tmp = redc
        redc = 0.2 * (redc + top_cell + bottom_cell + left_cell + right_cell)
        diff = diff + absolute(redc - tmp)
    endfor

    for each black cell 'blackc'
        tmp = blackc
        blackc = 0.2 * (blackc + top_cell + bottom_cell + left_cell + right_cell)
        diff = diff + absolute(blackc - tmp)
    endfor

    if (diff/num_cells < threshold): end loop1
```

Results

```
bin : bash — Konsole
File Edit View Bookmarks Settings Help

[kamiljaved@kj98-manjaro bin]$ ./main image01.jpg blurS.bmp
Execution time of gridSolver: 5.602798 seconds.
```

Execution Time = 5.6 seconds



Original Image



Resultant Image

Section II.2.a RED-BLACK CELLS APPROACH

Parallel Implementation with OpenMP using “pragma omp critical”

Parallelization of Red-Black Cells Approach

This approach can be parallelized by updating the red cells in parallel and then the black cells in parallel. First, update all red cells in parallel. When done updating red cells, update all black cells in parallel (respect dependency on red cells). Repeat until convergence.

Methodology

The OpenMP library is used to update cells of one color in parallel in threads, using interleaved assignment (starting at thread_num for a thread, rows after step of thread_count assigned to that thread). Thread count was set to 4.

To avoid race condition on updating of the variable 'diff', the line(s) updating the 'diff' variable were wrapped inside a critical block. The following pseudocode sums up the (parallelized) process:

```
begin loop1

    diff = 0

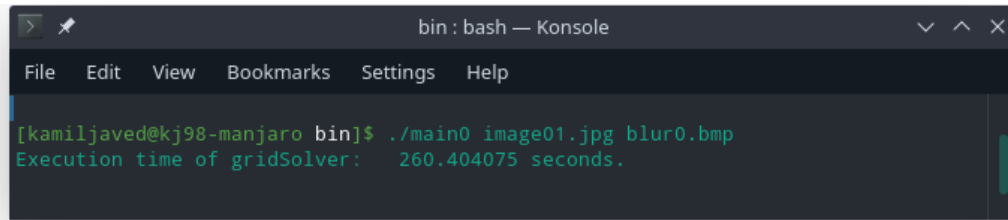
    #pragma omp parallel for
    for each row
        for each red cell 'redc' in row
            tmp = redc
            redc = 0.2 * (redc + top_cell + bottom_cell + left_cell + right_cell)
            #pragma omp critical { diff = diff + absolute(redc - tmp) }
        endfor
    endfor

    #pragma omp barrier

    #pragma omp parallel for
    for each row
        for each black cell 'blackc'
            tmp = blackc
            blackc = 0.2 * (blackc + top_cell + bottom_cell + left_cell + right_cell)
            #pragma omp critical { diff = diff + absolute(blackc - tmp) }
        endfor
    endfor

    if (diff/num_cells < threshold): end loop1
```

Results

A terminal window titled 'bin : bash — Konsole' with a menu bar (File, Edit, View, Bookmarks, Settings, Help). The prompt is '[kamiljaved@kj98-manjaro bin]'. The command './main0 image01.jpg blur0.bmp' has been executed, resulting in the output 'Execution time of gridSolver: 260.404075 seconds.'

```
bin : bash — Konsole
File Edit View Bookmarks Settings Help

[kamiljaved@kj98-manjaro bin]$ ./main0 image01.jpg blur0.bmp
Execution time of gridSolver: 260.404075 seconds.
```

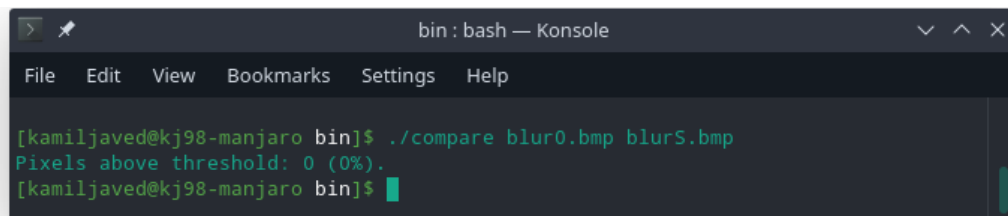
Execution Time = 260.4 seconds

Speedups

$$\text{Speedup (compared to sequential method)} = \frac{5.6}{260.4} = 0.02$$

There is no speedup, in fact the method took longer time than sequential approach. This is because each thread must wait in a queue (in each iteration) to be able to update the 'diff' variable (as that is a critical section), i.e. the behavior effectively becomes sequential. And hence, the synchronization cost outweighs any benefit achieved by parallelizing here (using "pragma omp critical").

Correctness

A terminal window titled 'bin : bash — Konsole' with a menu bar (File, Edit, View, Bookmarks, Settings, Help). The prompt is '[kamiljaved@kj98-manjaro bin]'. The command './compare blur0.bmp blurS.bmp' has been executed, resulting in the output 'Pixels above threshold: 0 (0%).' followed by a new prompt.

```
bin : bash — Konsole
File Edit View Bookmarks Settings Help

[kamiljaved@kj98-manjaro bin]$ ./compare blur0.bmp blurS.bmp
Pixels above threshold: 0 (0%).
[kamiljaved@kj98-manjaro bin]$
```


Section II.2.b

RED-BLACK CELLS APPROACH

Parallel Implementation with OpenMP using per-thread 'diff' (no padding)

Methodology

To avoid the blockage occurring at identified critical section i.e. updating 'diff', each thread is provided with a variable that it can use to store its personal diff-sum. Hence, an array `diffs[thread_count]` is kept, and the actual diff value is computed at the end of entire-grid iteration by simply summing all the per-thread diffs in the `diffs[]` array.

The following pseudocode sums up the process:

```
begin loop1

    diffs[thread_count]

    initialize all elements of diffs[] to 0

    #pragma omp parallel for
    for each row
        for each red cell 'redc'
            tmp = redc
            redc = 0.2 * (redc + top_cell + bottom_cell + left_cell + right_cell)
            diffs[thread_num] = diffs[thread_num] + absolute(redc - tmp)
        endfor
    endfor

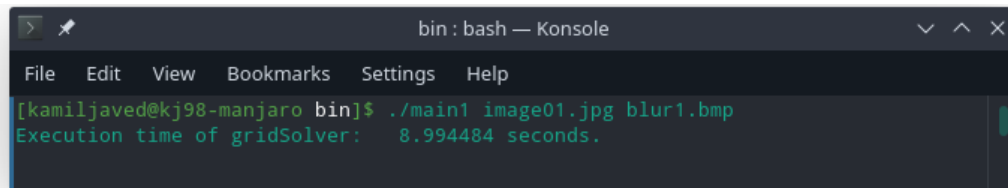
    #pragma omp barrier

    #pragma omp parallel for
    for each row
        for each black cell 'blackc'
            tmp = blackc
            blackc = 0.2 * (blackc + top_cell + bottom_cell + left_cell + right_cell)
            diffs[thread_num] = diffs[thread_num] + absolute(blackc - tmp)
        endfor
    endfor

    diff = sum of all elements in diffs[]

    if (diff/num_cells < threshold): end loop1
```

Results

A terminal window titled "bin : bash — Konsole" with a menu bar (File, Edit, View, Bookmarks, Settings, Help). The prompt is [kamiljaved@kj98-manjaro bin]\$. The command ./main1 image01.jpg blur1.bmp is entered. The output is Execution time of gridSolver: 8.994484 seconds.

```
bin : bash — Konsole
File Edit View Bookmarks Settings Help
[kamiljaved@kj98-manjaro bin]$ ./main1 image01.jpg blur1.bmp
Execution time of gridSolver: 8.994484 seconds.
```

Execution Time = 8.99 seconds

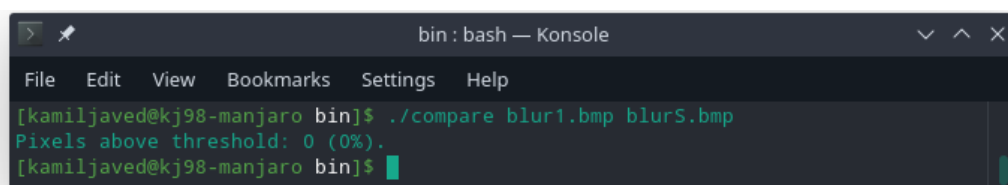
Speedups

$$\text{Speedup (compared to sequential method)} = \frac{5.6}{8.99} = 0.62$$

There is no speedup, in fact the method still took longer time than sequential approach. The most probable cause of the delays is false-sharing here. False sharing is a term which applies when threads unwittingly impact the performance of each other while modifying independent variables sharing the same cache line.

False sharing occurs when another thread has written to an address within the cache line which causes the current thread's cache line to be flushed, and that other thread has written to a different address from the one that the current thread is referencing. Cache misses due to false sharing occur because the cache hardware operates at a cache-line granularity, not a data-word granularity.

Correctness

A terminal window titled "bin : bash — Konsole" with a menu bar (File, Edit, View, Bookmarks, Settings, Help). The prompt is [kamiljaved@kj98-manjaro bin]\$. The command ./compare blur1.bmp blurS.bmp is entered. The output is Pixels above threshold: 0 (0%). The prompt is repeated.

```
bin : bash — Konsole
File Edit View Bookmarks Settings Help
[kamiljaved@kj98-manjaro bin]$ ./compare blur1.bmp blurS.bmp
Pixels above threshold: 0 (0%).
[kamiljaved@kj98-manjaro bin]$
```

Section II.2.c RED-BLACK CELLS APPROACH

Parallel Implementation with OpenMP using per-thread 'diff' (with padding)

Methodology

The false-sharing issue occurring due to using single array for per-thread diff without padding (would be contained within single cache line) can be avoided by changing the relevant data structures so that the different addresses referenced in each thread are on different cache lines.

The cache line-size for the CPU used was determined to be 64 Bytes. Hence, a padding of 60 Bytes ($64 - \text{sizeof}(\text{float}) \text{ i.e. } 4 = 60$) was added along-with each element of the diffs array.

The following pseudocode sums up the process:

```
struct diffblk {
    float diff;
    char pad[60];
};

begin loop1

    struct diffblk diffs[thread_count]
    initialize all of diffs[].diff to 0

    #pragma omp parallel for
    for each row
        for each red cell 'redc'
            tmp = redc
            redc = 0.2 * (redc + top_cell + bottom_cell + left_cell + right_cell)
            diffs[thread_num].diff = diffs[thread_num].diff + absolute(redc - tmp)
        endfor
    endfor

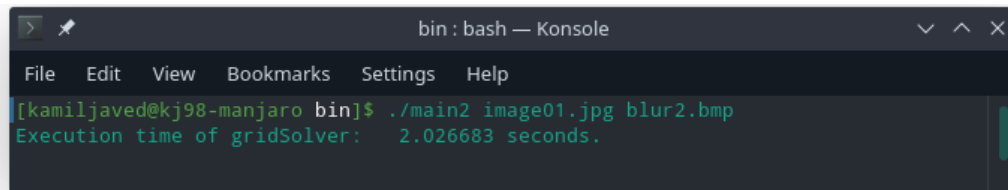
    #pragma omp barrier

    #pragma omp parallel for
    for each row
        for each black cell 'blackc'
            tmp = blackc
            blackc = 0.2 * (blackc + top_cell + bottom_cell + left_cell + right_cell)
            diffs[thread_num].diff = diffs[thread_num].diff + absolute(blackc - tmp)
        endfor
    endfor

    diff = sum of all diffs[].diff

    if (diff/num_cells < threshold): end loop1
```

Results

A terminal window titled 'bin : bash — Konsole' with a menu bar (File, Edit, View, Bookmarks, Settings, Help). The prompt is '[kamiljaved@kj98-manjaro bin]\$. The command './main2 image01.jpg blur2.bmp' has been executed, and the output is 'Execution time of gridSolver: 2.026683 seconds.'

```
bin : bash — Konsole
File Edit View Bookmarks Settings Help
[kamiljaved@kj98-manjaro bin]$ ./main2 image01.jpg blur2.bmp
Execution time of gridSolver: 2.026683 seconds.
```

Execution Time = 2.03 seconds

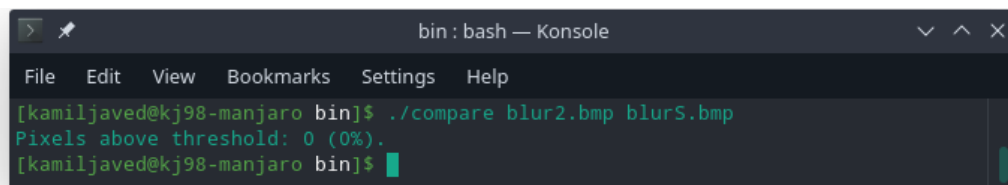
Speedups

$$\text{Speedup (compared to sequential method)} = \frac{5.6}{2.03} = 2.76$$

$$\text{Speedup (compared to per_thread diff with no padding)} = \frac{8.99}{2.03} = 4.43$$

Speedup of 2.76 times is achieved compared to the sequential method. Considerable speedup is also achieved as compared to parallel approach using per-thread diff with no padding (false-sharing).

Correctness

A terminal window titled 'bin : bash — Konsole' with a menu bar (File, Edit, View, Bookmarks, Settings, Help). The prompt is '[kamiljaved@kj98-manjaro bin]\$. The command './compare blur2.bmp blurS.bmp' has been executed, and the output is 'Pixels above threshold: 0 (0%).' followed by a new prompt.

```
bin : bash — Konsole
File Edit View Bookmarks Settings Help
[kamiljaved@kj98-manjaro bin]$ ./compare blur2.bmp blurS.bmp
Pixels above threshold: 0 (0%).
[kamiljaved@kj98-manjaro bin]$
```

Section II.3.a RED-BLACK CELLS APPROACH

Parallel Implementation with Pthreads using mutex lock

Methodology

The Pthreads library is used to update cells of one color in parallel in threads, using interleaved assignment (starting at thread_num for a thread, rows after step of thread_count assigned to that thread). Thread count was set to 4.

To avoid race condition on updating of the variable 'diff', the line(s) updating the 'diff' variable were wrapped inside a critical block.

The following pseudocode sums up the process (for a thread):

```
diff = 0

begin loop1 in thread_num=i

  for each row, starting at i, step by thread_count
    for each red cell 'redc' in row
      tmp = redc
      redc = 0.2 * (redc + top_cell + bottom_cell + left_cell + right_cell)
      mutex_lock { diff = diff + absolute(redc - tmp) }
    endfor
  endfor

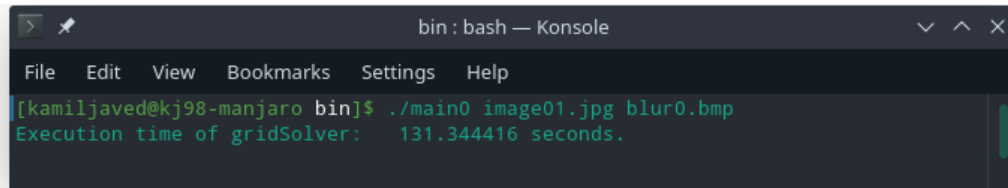
  barrier_wait()

  for each row, starting at i, step by thread_count
    for each black cell 'blackc' in row
      tmp = blackc
      blackc = 0.2 * (blackc + top_cell + bottom_cell + left_cell + right_cell)
      mutex_lock { diff = diff + absolute(blackc - tmp) }
    endfor
  endfor

  barrier_wait()

if i==1:
  (test) if (diff/num_cells < threshold): end loop1 (for all threads)
  else diff = 0
  barrier_wait()
else:
  barrier_wait()
```

Results

A terminal window titled 'bin : bash — Konsole' with a menu bar (File, Edit, View, Bookmarks, Settings, Help). The prompt is '[kamiljaved@kj98-manjaro bin]\$'. The command entered is './main0 image01.jpg blur0.bmp'. The output is 'Execution time of gridSolver: 131.344416 seconds.'

```
bin : bash — Konsole
File Edit View Bookmarks Settings Help
[kamiljaved@kj98-manjaro bin]$ ./main0 image01.jpg blur0.bmp
Execution time of gridSolver: 131.344416 seconds.
```

Execution Time = 131.3 seconds

Speedups

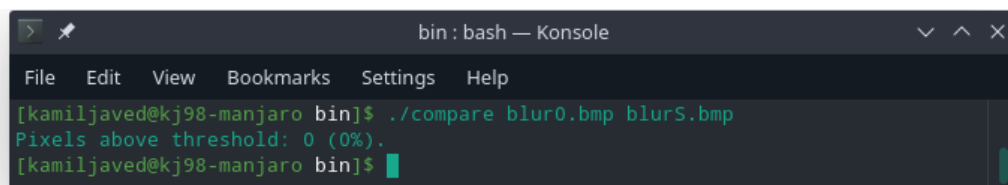
$$\text{Speedup (compared to sequential method)} = \frac{5.6}{131.3} = 0.04$$

$$\text{Speedup (compared to OpenMP pragma omp critical method)} = \frac{260.4}{131.3} = 1.98$$

There is no speedup compared to sequential method, in fact the method took longer time than sequential approach. This is because each thread must wait in a queue (in each iteration) to be able to update the 'diff' variable (as that is a critical section enclosed in mutex lock), i.e. the behavior effectively becomes sequential. And hence, the synchronization cost outweighs any benefit achieved by parallelizing here (using mutex lock).

The Pthread method (with mutex lock) has performed better than OpenMP approach using pragma omp critical, giving a speedup of 1.98 times compared to OpenMP.

Correctness

A terminal window titled 'bin : bash — Konsole' with a menu bar (File, Edit, View, Bookmarks, Settings, Help). The prompt is '[kamiljaved@kj98-manjaro bin]\$'. The command entered is './compare blur0.bmp blurS.bmp'. The output is 'Pixels above threshold: 0 (0%).' followed by a new prompt.

```
bin : bash — Konsole
File Edit View Bookmarks Settings Help
[kamiljaved@kj98-manjaro bin]$ ./compare blur0.bmp blurS.bmp
Pixels above threshold: 0 (0%).
[kamiljaved@kj98-manjaro bin]$
```

Section II.3.b

RED-BLACK CELLS APPROACH

Parallel Implementation with Pthreads using per-thread 'diff' (no padding)

Methodology

To avoid the blockage occurring at identified critical section i.e. updating 'diff', each thread is provided with a variable that it can use to store its personal diff-sum. Hence, an array `diffs[thread_count]` is kept, and the actual diff value is computed at the end of entire-grid iteration by simply summing all the per-thread diffs in the `diffs[]` array. The following pseudocode sums up the process:

```
diff = 0

diffs[thread_count]

begin loop1 in thread_num=i

    diffs[i-1] = 0

    for each row, starting at i, step by thread_count
        for each red cell 'redc' in row
            tmp = redc
            redc = 0.2 * (redc + top_cell + bottom_cell + left_cell + right_cell)
            diffs[i-1] = diffs[i-1] + absolute(redc - tmp)
        endfor
    endfor

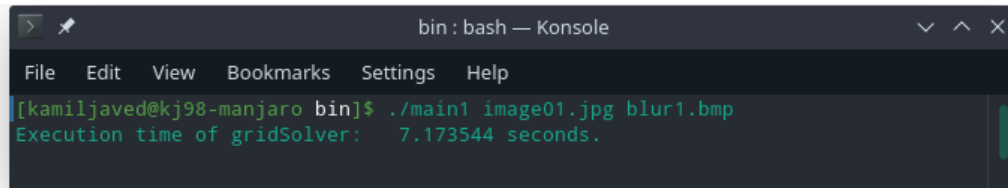
    barrier_wait()

    for each row, starting at i, step by thread_count
        for each black cell 'blackc' in row
            tmp = blackc
            blackc = 0.2 * (blackc + top_cell + bottom_cell + left_cell + right_cell)
            diffs[i-1] = diffs[i-1] + absolute(blackc - tmp)
        endfor
    endfor

    barrier_wait()

if i==1:
    diff = sum of all elements in diffs[]
    (test) if (diff/num_cells < threshold): end loop1 (for all threads)
else diff = 0
    barrier_wait()
else:
    barrier_wait()
```

Results



```
bin : bash — Konsole
File Edit View Bookmarks Settings Help
[kamiljaved@kj98-manjaro bin]$ ./main1 image01.jpg blur1.bmp
Execution time of gridSolver: 7.173544 seconds.
```

Execution Time = 7.17 seconds

Speedups

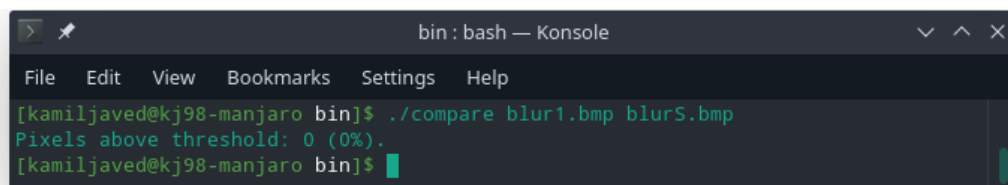
$$\text{Speedup (compared to sequential method)} = \frac{5.6}{7.17} = 0.78$$

$$\text{Speedup (compared to OpenMP per_thread diff no_padding method)} = \frac{8.99}{7.17} = 1.25$$

There is no speedup compared to sequential method, in fact the method still took longer time than sequential approach. The most probable cause of the delays is false-sharing here, as explained in Section II.1.b (speedups).

The Pthread method (with per-thread diff no-padding) has performed better than OpenMP approach using per-thread diff no-padding, giving a speedup of 1.25 times compared to OpenMP.

Correctness



```
bin : bash — Konsole
File Edit View Bookmarks Settings Help
[kamiljaved@kj98-manjaro bin]$ ./compare blur1.bmp blurS.bmp
Pixels above threshold: 0 (0%).
[kamiljaved@kj98-manjaro bin]$
```


Section II.3.c RED-BLACK CELLS APPROACH

Parallel Implementation with Pthreads using per-thread 'diff' (with padding)

Methodology

The false-sharing issue can be avoided by changing the relevant data structures so that the different addresses referenced in each thread are on different cache lines.

The cache line-size for the CPU used was determined to be 64 Bytes. Hence, a padding of 60 Bytes was used for each per-thread diff.

The following pseudocode sums up the process:

```
struct diffblk {
    float diff;
    char pad[60];
};

diff = 0

struct diffblk diffs[thread_count]

begin loop1 in thread_num=i

    diffs[i-1].diff = 0

    for each row, starting at i, step by thread_count
        for each red cell 'redc' in row
            tmp = redc
            redc = 0.2 * (redc + top_cell + bottom_cell + left_cell + right_cell)
            diffs[i-1].diff = diffs[i-1].diff + absolute(redc - tmp)
        endfor
    endfor

    barrier_wait()

    for each row, starting at i, step by thread_count
        for each black cell 'blackc' in row
            tmp = blackc
            blackc = 0.2 * (blackc + top_cell + bottom_cell + left_cell + right_cell)
            diffs[i-1].diff = diffs[i-1].diff + absolute(blackc - tmp)
        endfor
    endfor

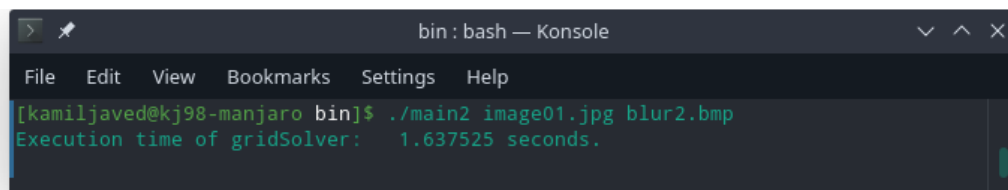
    barrier_wait()
```

```

if i==1:
    diff = sum of all diffs[].diff
    (test) if (diff/num_cells < threshold): end loop1 (for all threads)
    else diff = 0
    barrier_wait()
else:
    barrier_wait()

```

Results



```

bin : bash — Konsole
File Edit View Bookmarks Settings Help
[kamiljaved@kj98-manjaro bin]$ ./main2 image01.jpg blur2.bmp
Execution time of gridSolver: 1.637525 seconds.

```

Execution Time = 1.64 seconds

Speedups

$$\text{Speedup (compared to sequential method)} = \frac{5.6}{1.64} = 3.41$$

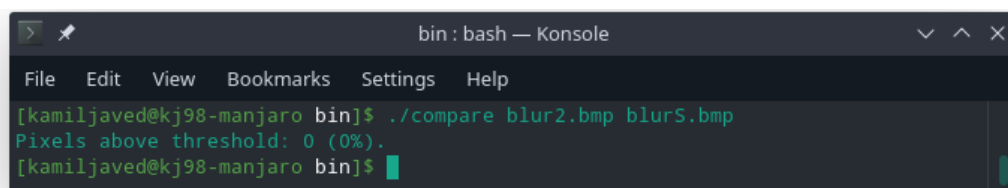
$$\text{Speedup (compared to per_thread diff with no padding)} = \frac{7.17}{1.64} = 4.4$$

$$\text{Speedup (compared to OpenMP per_thread diff with_padding method)} = \frac{2.03}{1.64} = 1.24$$

Speedup of 3.41 times is achieved compared to the sequential method. Considerable speedup is also achieved as compared to (Pthread) parallel approach using per-thread diff with no padding (false-sharing).

Also, the Pthread method (with per-thread diff with-padding) has performed better than OpenMP approach using per-thread diff with-padding, giving a speedup of 1.24 times compared to OpenMP.

Correctness



```

bin : bash — Konsole
File Edit View Bookmarks Settings Help
[kamiljaved@kj98-manjaro bin]$ ./compare blur2.bmp blurS.bmp
Pixels above threshold: 0 (0%).
[kamiljaved@kj98-manjaro bin]$

```

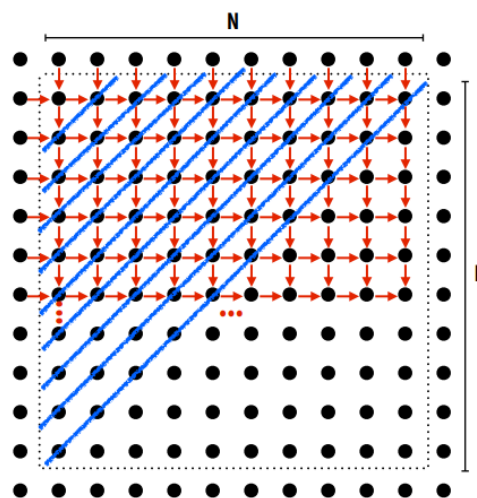
Section III.1

ANTI-DIAGONALS APPROACH

Sequential Implementation

Methodology

In this approach, the cells lying on an anti-diagonal are bunched into a group:



Update all cells in the first anti-diagonal, and move on to the next. Proceed until you reach the last anti-diagonal. Repeat until convergence.

The following pseudocode sums up the process (for sequential approach):

```
convert image to grayscale

begin loop1

  diff = 0

  for each anti-diagonal 'ad' in grid
    for each cell 'c' in 'ad'
      tmp = c
      c = 0.2 * (c + top_cell + bottom_cell + left_cell + right_cell)
      diff = diff + absolute(c - tmp)
    endfor
  endfor

  if (diff/num_cells < threshold): end loop1
```

Results

```
bin : bash — Konsole
File Edit View Bookmarks Settings Help
[kamiljaved@kj98-manjaro bin]$ ./main image01.jpg blurS.bmp
Execution time of gridSolver: 14.069267 seconds.
```

Execution Time = 14.1 seconds



Original Image



Resultant Image

Section III.2.a ANTI-DIAGONALS APPROACH

Parallel Implementation with OpenMP using “pragma omp critical”

Parallelization of Anti-Diagonals Approach

This approach can be parallelized by updating all the cells in a given anti-diagonal in parallel. After updating all cells in a given anti-diagonal in parallel, move on to the next anti-diagonal. Proceed until you reach the last anti-diagonal. Repeat until convergence.

Methodology

The OpenMP library is used to update cells on an anti-diagonal in parallel in threads, using interleaved assignment within an anti-diagonal (starting at thread_num for a thread, cells after step of thread_count assigned to that thread). Thread count was set to 4.

To avoid race condition on updating of the variable ‘diff’, the line(s) updating the ‘diff’ variable were wrapped inside a critical block.

The following pseudocode sums up the process:

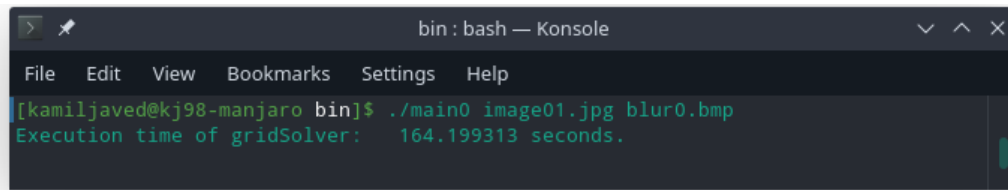
```
begin loop1

    diff = 0

    for each anti-diagonal 'ad' in grid
        #pragma omp parallel for
        for each cell 'c' in 'ad'
            tmp = c
            c = 0.2 * (c + top_cell + bottom_cell + left_cell + right_cell)
            #pragma omp critical {
                diff = diff + absolute(c - tmp)
            }
        endfor
    endfor

    if (diff/num_cells < threshold): end loop1
```

Results

A terminal window titled 'bin : bash — Konsole' with a menu bar (File, Edit, View, Bookmarks, Settings, Help). The prompt is '[kamiljaved@kj98-manjaro bin]\$. ./main0 image01.jpg blur0.bmp'. The output is 'Execution time of gridSolver: 164.199313 seconds.'

```
bin : bash — Konsole
File Edit View Bookmarks Settings Help
[kamiljaved@kj98-manjaro bin]$ ./main0 image01.jpg blur0.bmp
Execution time of gridSolver: 164.199313 seconds.
```

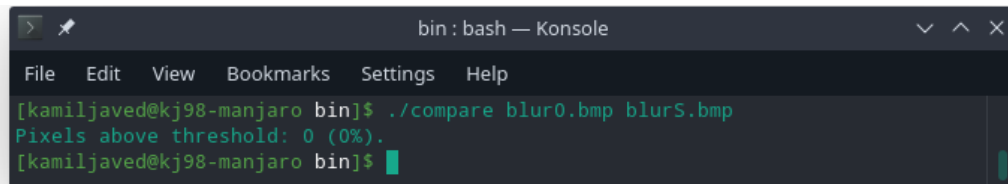
Execution Time = 164.2 seconds

Speedups

$$\text{Speedup (compared to sequential method)} = \frac{14.1}{164.2} = 0.09$$

There is no speedup, in fact the method took longer time than sequential approach. This is because each thread must wait in a queue (in each iteration) to be able to update the 'diff' variable (as that is a critical section), i.e. the behavior effectively becomes sequential. And hence, the synchronization cost outweighs any benefit achieved by parallelizing here (using "pragma omp critical").

Correctness

A terminal window titled 'bin : bash — Konsole' with a menu bar (File, Edit, View, Bookmarks, Settings, Help). The prompt is '[kamiljaved@kj98-manjaro bin]\$. ./compare blur0.bmp blurS.bmp'. The output is 'Pixels above threshold: 0 (0%).'. The prompt is then '[kamiljaved@kj98-manjaro bin]\$' with a cursor.

```
bin : bash — Konsole
File Edit View Bookmarks Settings Help
[kamiljaved@kj98-manjaro bin]$ ./compare blur0.bmp blurS.bmp
Pixels above threshold: 0 (0%).
[kamiljaved@kj98-manjaro bin]$
```

Section III.2.b ANTI-DIAGONALS APPROACH

Parallel Implementation with OpenMP using per-thread 'diff' (no padding)

Methodology

To avoid the blockage occurring at identified critical section i.e. updating 'diff', each thread is provided with a variable that it can use to store its personal diff-sum. Hence, an array `diffs[thread_count]` is kept, and the actual diff value is computed at the end of entire-grid iteration by simply summing all the per-thread `diffs` in the `diffs[]` array.

The following pseudocode sums up the process:

```
begin loop1

  diffs[thread_count]

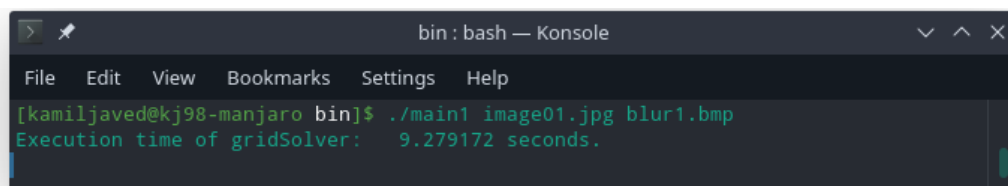
  initialize all elements of diffs[] to 0

  for each anti-diagonal 'ad' in grid
    #pragma omp parallel for
    for each cell 'c' in 'ad'
      tmp = c
      c = 0.2 * (c + top_cell + bottom_cell + left_cell + right_cell)
      diffs[thread_num] = diffs[thread_num] + absolute(c - tmp)
    endfor
  endfor

  diff = sum of all elements in diffs[]

  if (diff/num_cells < threshold): end loop1
```

Results



```
bin : bash — Konsole
File Edit View Bookmarks Settings Help
[kamiljaved@kj98-manjaro bin]$ ./main1 image01.jpg blur1.bmp
Execution time of gridSolver: 9.279172 seconds.
```

Execution Time = 9.3 seconds

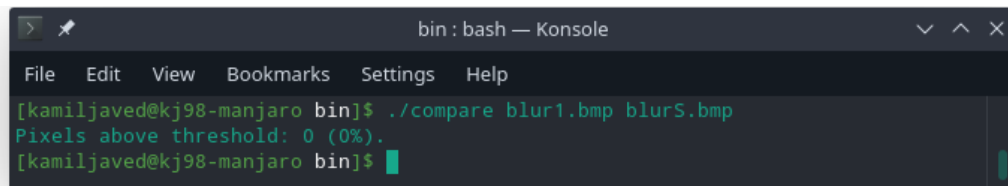
Speedups

$$\text{Speedup (compared to sequential method)} = \frac{14.1}{9.3} = 1.5$$

Speedup of 1.5 times is achieved compared to the sequential method, although further improvements can be made, as this implementation still has some avoidable delays.

The most probable cause of the delays is false-sharing here. False sharing is a term which applies when threads unwittingly impact the performance of each other while modifying independent variables sharing the same cache line. More about false-sharing has been discussed in Section II.1.b (speedups).

Correctness

A terminal window titled 'bin : bash — Konsole' with a menu bar (File, Edit, View, Bookmarks, Settings, Help). The prompt is '[kamiljaved@kj98-manjaro bin]'. The command './compare blur1.bmp blurS.bmp' has been executed, resulting in the output 'Pixels above threshold: 0 (0%)'. The prompt is now '[kamiljaved@kj98-manjaro bin]' with a cursor.

```
bin : bash — Konsole
File Edit View Bookmarks Settings Help
[kamiljaved@kj98-manjaro bin]$ ./compare blur1.bmp blurS.bmp
Pixels above threshold: 0 (0%).
[kamiljaved@kj98-manjaro bin]$
```


Section III.2.c ANTI-DIAGONALS APPROACH

Parallel Implementation with OpenMP using per-thread 'diff' (with padding)

Methodology

The false-sharing issue can be avoided by changing the relevant data structures so that the different addresses referenced in each thread are on different cache lines.

The cache line-size for the CPU used was determined to be 64 Bytes. Hence, a padding of 60 Bytes was used for each per-thread diff.

The following pseudocode sums up the process:

```
struct diffblk {
    float diff;
    char pad[60];
};

begin loop1

    struct diffblk diffs[thread_count]

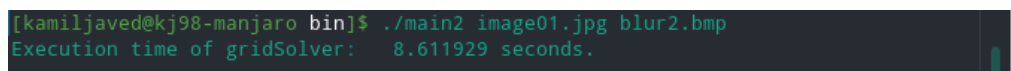
    initialize all of diffs[].diff to 0

    for each anti-diagonal 'ad' in grid
        #pragma omp parallel for
        for each cell 'c' in 'ad'
            tmp = c
            c = 0.2 * (c + top_cell + bottom_cell + left_cell + right_cell)
            diffs[thread_num].diff = diffs[thread_num].diff + absolute(c - tmp)
        endfor
    endfor

    diff = sum of all diffs[].diff

    if (diff/num_cells < threshold): end loop1
```

Results



```
[kamiljaved@kj98-manjaro bin]$ ./main2 image01.jpg blur2.bmp
Execution time of gridSolver: 8.611929 seconds.
```

Execution Time = 8.6 seconds

Speedups

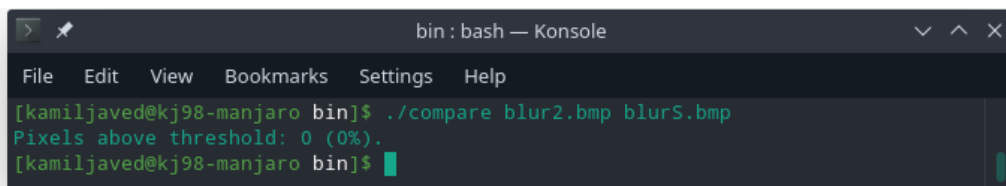
$$\text{Speedup (compared to sequential method)} = \frac{14.1}{8.6} = 1.64$$

$$\text{Speedup (compared to per_thread diff with no padding)} = \frac{9.3}{8.6} = 1.1$$

Speedup of 1.64 times is achieved compared to the sequential method.

Compared to parallel approach using per-thread diff with no padding (false-sharing), speedup of 1.1 times is achieved.

Correctness



```
bin : bash — Konsole
File Edit View Bookmarks Settings Help
[kamiljaved@kj98-manjaro bin]$ ./compare blur2.bmp blurS.bmp
Pixels above threshold: 0 (0%).
[kamiljaved@kj98-manjaro bin]$
```

Section III.3.a ANTI-DIAGONALS APPROACH

Parallel Implementation with Pthreads using mutex lock

Methodology

The Pthreads library is used to update cells on an anti-diagonal in parallel in threads, using interleaved assignment within an anti-diagonal (starting at thread_num for a thread, cells after step of thread_count assigned to that thread). Thread count was set to 4.

To avoid race condition on updating of the variable 'diff', the line(s) updating the 'diff' variable were wrapped inside a critical block.

The following pseudocode sums up the process (for a thread):

```
diff = 0

begin loop1 in thread_num=i

  for each anti-diagonal 'ad' in grid
    for each cell 'c' in 'ad', starting at i, step by thread_count
      tmp = c
      c = 0.2 * (c + top_cell + bottom_cell + left_cell + right_cell)
      mutex_lock {
        diff = diff + absolute(c - tmp)
      }
    endfor
    barrier_wait()
  endfor

if i==1:
  (test) if (diff/num_cells < threshold): end loop1 (for all threads)
  else diff = 0
  barrier_wait()
else:
  barrier_wait()
```

Results

```
bin : bash — Konsole
File Edit View Bookmarks Settings Help
[kamiljaved@kj98-manjaro bin]$ ./main0 image01.jpg blur0.bmp
Execution time of gridSolver: 306.023569 seconds.
```

Execution Time = 306 seconds

Speedups

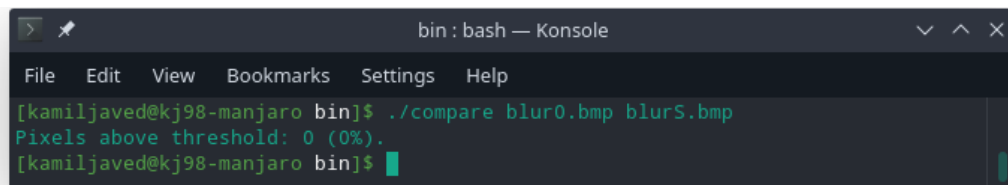
$$\text{Speedup (compared to sequential method)} = \frac{14.1}{306} = 0.05$$

$$\text{Speedup (compared to OpenMP pragma omp critical method)} = \frac{164.2}{306} = 0.54$$

There is no speedup compared to sequential method, in fact the method took longer time than sequential approach. This is because each thread must wait in a queue (in each iteration) to be able to update the 'diff' variable (as that is a critical section enclosed in mutex lock), i.e. the behavior effectively becomes sequential. And hence, the synchronization cost outweighs any benefit achieved by parallelizing here (using mutex lock).

The Pthread method (with mutex lock) has performed worse than OpenMP approach using pragma omp critical, indicated by speedup of less than 1 (compared to OpenMP).

Correctness



```
bin : bash — Konsole
File Edit View Bookmarks Settings Help
[kamiljaved@kj98-manjaro bin]$ ./compare blur0.bmp blurS.bmp
Pixels above threshold: 0 (0%).
[kamiljaved@kj98-manjaro bin]$
```

Section III.3.b ANTI-DIAGONALS APPROACH

Parallel Implementation with Pthreads using per-thread 'diff' (no padding)

Methodology

To avoid the blockage occurring at identified critical section i.e. updating 'diff', each thread is provided with a variable that it can use to store its personal diff-sum. Hence, an array `diffs[thread_count]` is kept, and the actual diff value is computed at the end of entire-grid iteration by simply summing all the per-thread diffs in the `diffs[]` array. The following pseudocode sums up the process:

```
diff = 0

diffs[thread_count]

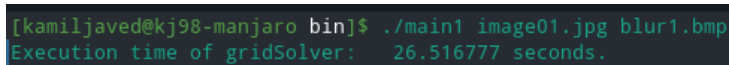
begin loop1 in thread_num=i

    diffs[i-1] = 0

    for each anti-diagonal 'ad' in grid
        for each cell 'c' in 'ad', starting at i, step by thread_count
            tmp = c
            c = 0.2 * (c + top_cell + bottom_cell + left_cell + right_cell)
            diffs[i-1] = diffs[i-1] + absolute(c - tmp)
        endfor
        barrier_wait()
    endfor

if i==1:
    diff = sum of all elements in diffs[]
    (test) if (diff/num_cells < threshold): end loop1 (for all threads)
else diff = 0
    barrier_wait()
else:
    barrier_wait()
```

Results



```
[kamiljaved@kj98-manjaro bin]$ ./main1 image01.jpg blur1.bmp
Execution time of gridSolver: 26.516777 seconds.
```

Execution Time = 26.5 seconds

Speedups

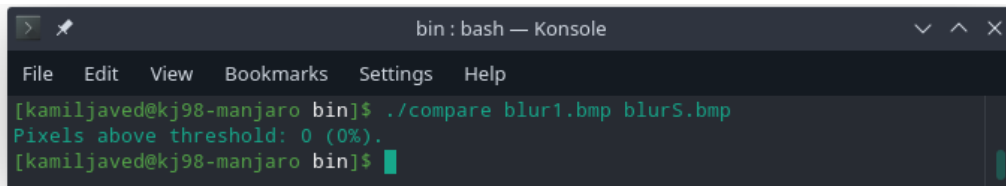
$$\text{Speedup (compared to sequential method)} = \frac{14.1}{26.5} = 0.53$$

$$\text{Speedup (compared to OpenMP per_thread diff no_padding method)} = \frac{9.3}{26.5} = 0.35$$

There is no speedup compared to sequential method, in fact the method still took longer time than sequential approach. The most probable cause of the delays is false-sharing here, as explained in Section II.1.b (speedups).

The Pthread method (with per-thread diff no-padding) has performed worse than OpenMP approach using per-thread diff no-padding, indicated by speedup of less than 1 (compared to OpenMP).

Correctness



```
bin : bash — Konsole
File Edit View Bookmarks Settings Help
[kamiljaved@kj98-manjaro bin]$ ./compare blur1.bmp blur5.bmp
Pixels above threshold: 0 (0%).
[kamiljaved@kj98-manjaro bin]$
```

Section III.3.c ANTI-DIAGONALS APPROACH

Parallel Implementation with Pthreads using per-thread 'diff' (with padding)

Methodology

The false-sharing issue can be avoided by changing the relevant data structures so that the different addresses referenced in each thread are on different cache lines.

The cache line-size for the CPU used was determined to be 64 Bytes. Hence, a padding of 60 Bytes was used for each per-thread diff.

The following pseudocode sums up the process:

```
struct diffblk {
    float diff;
    char pad[60];
};

diff = 0

struct diffblk diffs[thread_count]

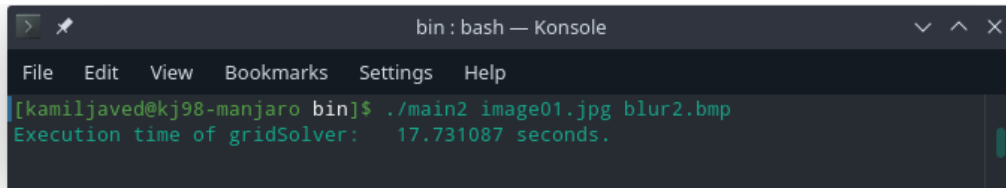
begin loop1 in thread_num=i

    diffs[i-1].diff = 0

    for each anti-diagonal 'ad' in grid
        for each cell 'c' in 'ad', starting at i, step by thread_count
            tmp = c
            c = 0.2 * (c + top_cell + bottom_cell + left_cell + right_cell)
            diffs[i-1].diff = diffs[i-1].diff + absolute(c - tmp)
        endfor
        barrier_wait()
    endfor

if i==1:
    diff = sum of all diffs[].diff
    (test) if (diff/num_cells < threshold): end loop1 (for all threads)
else diff = 0
    barrier_wait()
else:
    barrier_wait()
```

Results

A terminal window titled 'bin : bash — Konsole' showing the command `./main2 image01.jpg blur2.bmp` and its output: `Execution time of gridSolver: 17.731087 seconds.`

```
bin : bash — Konsole
File Edit View Bookmarks Settings Help
[kamiljaved@kj98-manjaro bin]$ ./main2 image01.jpg blur2.bmp
Execution time of gridSolver: 17.731087 seconds.
```

Execution Time = 17.7 seconds

Speedups

$$\text{Speedup (compared to sequential method)} = \frac{14.1}{17.7} = 0.8$$

$$\text{Speedup (compared to per_thread diff with no padding)} = \frac{26.5}{17.7} = 1.5$$

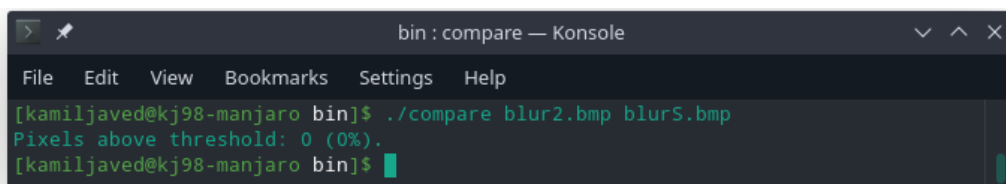
$$\text{Speedup (compared to OpenMP per_thread diff with_padding method)} = \frac{8.6}{17.7} = 0.5$$

There is no speedup compared to sequential method, in fact the method still took longer time than sequential approach. This could be due to frequent synchronization needed after computation at each anti-diagonal. Also, based on scheduling and due to varying CPU workloads, different executions may produce different results.

Nevertheless, compared to (Pthread) parallel approach using per-thread diff with no padding (false-sharing), notable speedup of 1.5 times is achieved.

The Pthread method (with per-thread diff with-padding) has performed worse than OpenMP approach using per-thread diff with-padding, indicated by speedup of less than 1 (compared to OpenMP).

Correctness

A terminal window titled 'bin : compare — Konsole' showing the command `./compare blur2.bmp blurS.bmp` and its output: `Pixels above threshold: 0 (0%).`

```
bin : compare — Konsole
File Edit View Bookmarks Settings Help
[kamiljaved@kj98-manjaro bin]$ ./compare blur2.bmp blurS.bmp
Pixels above threshold: 0 (0%).
[kamiljaved@kj98-manjaro bin]$
```


Section IV

Summary of Results

The execution times for various test performed have been gathered in the tables below.

RED-BLACK CELLS APPROCH					
METHOD			EXEC. TIME (seconds)	SPEEDUP	
seq./par.	library	using		compared to	value
Sequential			5.6		
Parallel	OpenMP	pragma omp critical	260.4	Sequential	0.02
Parallel	OpenMP	per-thread diff (no padding)	8.99	Sequential	0.62
Parallel	OpenMP	per-thread diff (with padding)	2.03	Sequential	2.76
				OMP – per-thread diff no padding	4.43
Parallel	Pthreads	mutex lock	131.3	Sequential	0.04
				OpenMP – pragma omp critical	1.98
Parallel	Pthreads	per-thread diff (no padding)	7.17	Sequential	0.78
				OpenMP – per-thread diff no padding	1.25
Parallel	Pthreads	per-thread diff (with padding)	1.64	Sequential	3.41
				Pthreads – per-thread diff no padding	4.4
				OpenMP – per-thread diff with padding	1.24

ANTI-DIAGONALS APPROCH					
METHOD			EXEC. TIME (seconds)	SPEEDUP	
seq./par.	library	using		compared to	value
Sequential			14.1		
Parallel	OpenMP	pragma omp critical	164.2	Sequential	0.09
Parallel	OpenMP	per-thread diff (no padding)	9.3	Sequential	1.5
Parallel	OpenMP	per-thread diff (with padding)	8.6	Sequential	1.64
				OMP – per-thread diff no padding	1.1
Parallel	Pthreads	mutex lock	306	Sequential	0.05
				OpenMP – pragma omp critical	0.54
Parallel	Pthreads	per-thread diff (no padding)	26.5	Sequential	0.53
				OpenMP – per-thread diff no padding	0.35
Parallel	Pthreads	per-thread diff (with padding)	17.7	Sequential	0.8
				Pthreads – per-thread diff no padding	1.5
				OpenMP – per-thread diff with padding	0.5