

# Kamil's Smart Energy Analysis Dashboard


Operation time  
(min's)

59

Energy consumed by one bulb (kWh)



Energy consumed by two bulbs (kWh)



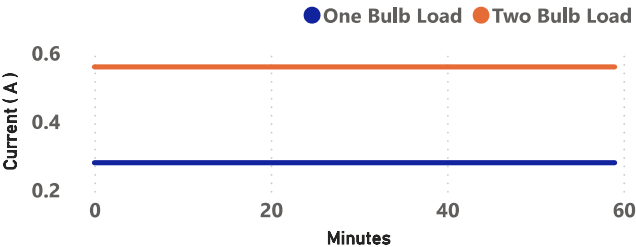
One bulb usage  
Cost (lnr)

0.2

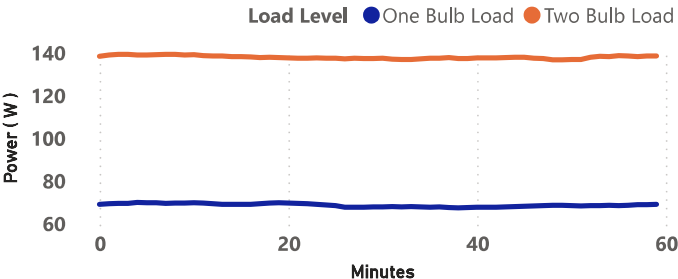
Two bulb's usage  
cost (lnr)

0.5

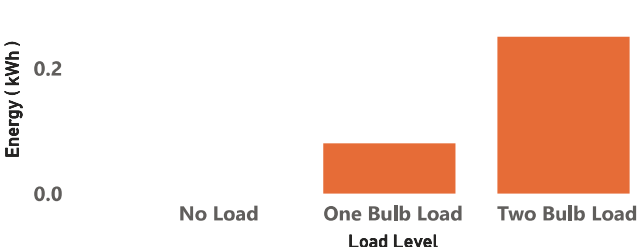
The current drawn by two bulbs is higher than single bulb




Power used by two bulbs is higher than single bulb



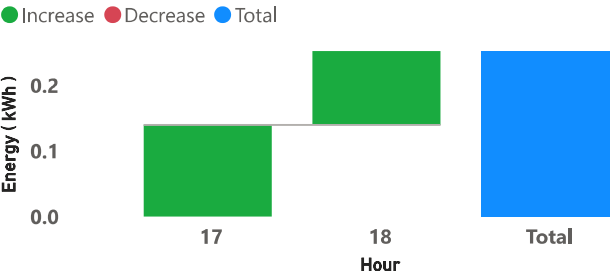
Energy consumed by two bulbs is higher than single bulb



The energy consumption increased with an increase in time (Single bulb)



The energy consumption increased with an increase in time (Two bulb)



Energy Consumption increased with increase in load

