

Strategic Resilience and Financial Performance Profile for Vattenfall

**An In-depth Analysis by the Supply Chain Finance Lectoraat, Hogeschool
Windesheim**

Ronald de Boer

Table of contents

1	Executive Summary	1
2	Introduction: The Imperative of Resilience in Modern Logistics	2
3	Overall Resilience Profile: A Strategic View of Vattenfall's Operations	3
4	Detailed Resilience Dimensions: Unpacking Vattenfall's Capabilities	5
4.1	Upstream Resilience Dimensions	5
4.2	Internal Operational Resilience Dimensions	6
4.3	Downstream Resilience Dimensions	7
5	Materials and Methods	9
6	Key Insights & Financial Implications for Vattenfall	10
7	Strategic Recommendations for Enhanced Resilience & Financial Performance	12
8	Author Contributions	14
9	Acknowledgments	15
10	References	16

List of Figures

3.1	Average Resilience Pillar Scores for Vattenfall	3
4.1	Upstream Resilience Dimensions for Vattenfall	6
4.2	Internal Operational Resilience Dimensions for Vattenfall	7
4.3	Downstream Resilience Dimensions for Vattenfall	8

List of Tables

1 Executive Summary

This Strategic Resilience and Financial Performance Profile, prepared by the Supply Chain Finance Lectoraat at Hogeschool Windesheim, provides **Vattenfall** with a rigorous, data-driven analysis of its supply chain resilience. In an increasingly interconnected and unpredictable global economy, the capacity to anticipate, withstand, and adapt to disruptions is not merely an operational advantage but a critical determinant of financial stability and long-term market leadership for logistics providers. This report translates resilience metrics into actionable strategic insights, enabling **Vattenfall** to make informed decisions.

Overall Supply Chain Resilience Score (SCRES) for Vattenfall: 3.39 / 5.00

This SCRES provides a holistic benchmark of **Vattenfall**'s current capabilities to anticipate, absorb, adapt, and recover from supply chain disruptions.

Key Strategic Insights:

- **Operational Strengths:** The assessment identifies core strengths within **Vattenfall**'s logistics operations that currently bolster its resilience. These are valuable assets that can be leveraged to enhance service reliability and build client confidence. *(Specific high-scoring areas will be detailed in the main report based on Vattenfall's unique profile).*
- **Opportunities for Strategic Enhancement:** The analysis also highlights specific areas where targeted investments and process improvements can yield substantial gains in resilience. Addressing these proactively can mitigate potential financial and operational impacts of future disruptions. *(Specific areas for improvement will be detailed based on Vattenfall's unique profile).*
- **Financial Resilience Linkages:** Throughout this report, emphasis is placed on the critical interplay between operational resilience and financial health. A resilient supply chain directly contributes to more predictable cash flows, optimized working capital, and a stronger financial position, which is increasingly scrutinized by stakeholders and financial institutions.

Path Forward:

This profile serves as a foundational tool for strategic dialogue within **Vattenfall**. We recommend utilizing these insights to prioritize initiatives that not only strengthen operational resilience but also enhance long-term financial robustness and market leadership. The Supply Chain Finance Lectoraat is prepared to support **Vattenfall** in translating these findings into impactful strategies.

2 Introduction: The Imperative of Resilience in Modern Logistics

The contemporary logistics landscape is characterized by unprecedented volatility, driven by geopolitical shifts, climate-related disruptions, technological advancements, and dynamic market demands. For logistic providers like **Vattenfall**, the ability to maintain operational continuity and deliver consistently under such pressures is no longer a competitive edge but a fundamental requirement for survival and growth. This is the essence of supply chain resilience.

This report, produced by the Supply Chain Finance Lectoraat at Hogeschool Windesheim through its Resilience Scan initiative (in collaboration with NEXT GEN Logistics), provides **Vattenfall** with an in-depth assessment of its current supply chain resilience. Our approach integrates operational analysis with an understanding of the profound financial implications of resilience. A resilient supply chain is not merely about mitigating disruptions; it is intrinsically linked to financial health—affecting working capital, risk exposure, cost structures, and ultimately, shareholder value.

The Resilience Scan evaluates **Vattenfall**'s capabilities across three critical pillars of its operations (Upstream, Internal, Downstream) and five core dimensions: * **Resilience (R)**: The innate ability to withstand shocks and recover effectively. * **Connectivity (C)**: The quality of information sharing and collaboration across the network. * **Financial (F)**: The fiscal strength to absorb impacts and fund recovery. * **Visibility (V)**: The clarity of insight into end-to-end operations. * **Agility (A)**: The speed and effectiveness of response to change.

The overall Supply Chain Resilience Score (SCRES) for **Vattenfall** is **3.39** (on a 0-5 scale). This report dissects this score, offering a clear view of current capabilities and a robust foundation for strategic enhancements aimed at building a more secure and prosperous future for **Vattenfall**.

3 Overall Resilience Profile: A Strategic View of Vattenfall's Operations

This section provides a strategic overview of **Vattenfall**'s resilience across the three core pillars of its supply chain: Upstream, Internal Operations, and Downstream. These pillars represent distinct but interconnected stages where resilience capabilities are paramount. The scores reflect an aggregation of the five underlying dimensions, offering insights into broad areas of operational strength and potential vulnerability. For a logistic provider, understanding this pillar-level performance is key to ensuring end-to-end service integrity and mitigating financial risks associated with disruptions in any segment.

Resilience Pillar Scores for Vattenfall

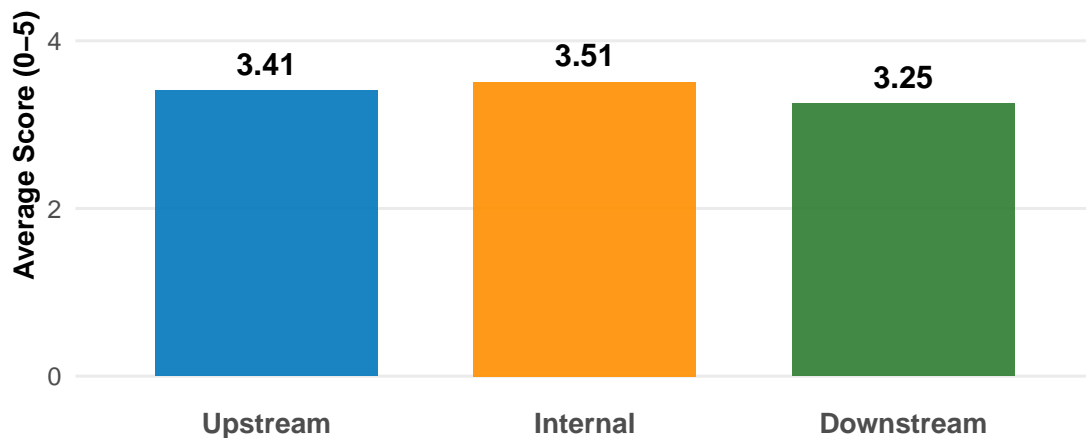


Figure 3.1: Average Resilience Pillar Scores for Vattenfall

The chart above provides a visual synthesis of **Vattenfall**'s resilience across its primary operational segments. A balanced profile often indicates consistent resilience management, yet strategic priorities may result in differential strengths. For example, a logistics

3 Overall Resilience Profile: A Strategic View of Vattenfall's Operations

firm heavily reliant on global sourcing might prioritize *Upstream* resilience, while one focused on last-mile excellence might emphasize *Downstream* capabilities. Weaknesses in any pillar can create bottlenecks, increase costs, and impact service delivery, ultimately affecting financial performance and client relationships. This high-level view guides **Vattenfall** in allocating resources effectively to fortify its overall resilience posture.

4 Detailed Resilience Dimensions: Unpacking Vattenfall's Capabilities

This section delves deeper into the five core dimensions of supply chain resilience, analyzing **Vattenfall**'s performance within each of the Upstream, Internal, and Downstream pillars. Understanding these granular scores is essential for identifying specific levers for improvement. Each dimension contributes uniquely to the overall resilience and has direct implications for a logistic provider's operational efficiency and financial stability.

- **Resilience (R):** This dimension reflects the inherent robustness and recovery capabilities. Strong R capabilities minimize downtime and associated costs, directly impacting profitability and potentially reducing insurance liabilities.
- **Connectivity (C):** Effective C ensures seamless information flow and collaboration. For logistic providers, this translates to operational efficiencies, reduced errors (cost savings), and stronger partner ecosystems, which can be vital for accessing flexible capacity or alternative solutions during disruptions.
- **Financial (F):** This dimension addresses the financial capacity to withstand shocks. Adequate F resilience ensures **Vattenfall** can absorb temporary losses, fund recovery efforts without jeopardizing core operations, and maintain stakeholder confidence, which can influence access to and cost of capital.
- **Visibility (V):** High V provides clear insight into the end-to-end supply chain. This enables proactive risk identification, optimized inventory (impacting working capital), and efficient resource allocation, thereby reducing the financial impact of unforeseen events.
- **Agility (A):** This signifies the ability to respond swiftly and adapt effectively. For a logistic provider, A allows for rapid rerouting, mode-switching, or service adjustments, minimizing disruption costs, retaining customers, and potentially capturing opportunities arising from market shifts.

4.1 Upstream Resilience Dimensions

This analysis focuses on **Vattenfall**'s resilience capabilities in its interactions with suppliers and the management of inbound logistics. Effective upstream resilience is crucial for ensuring the consistent flow of goods and services that underpin **Vattenfall**'s operations.

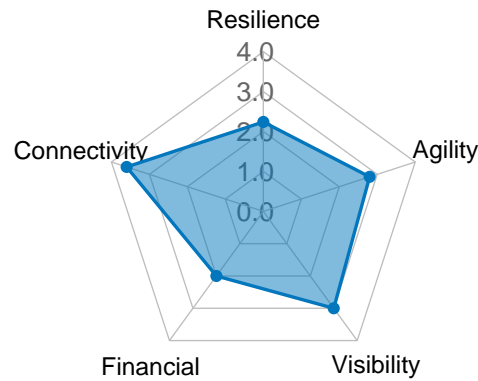


Figure 4.1: Upstream Resilience Dimensions for Vattenfall

The profile above reveals **Vattenfall**'s specific strengths and vulnerabilities in its upstream operations. For example, a high score in Upstream *Connectivity* can significantly reduce information asymmetries with suppliers, leading to better planning and reduced buffer stocks (positively impacting working capital). Conversely, a low score in Upstream *Financial* (e.g., assessing supplier financial health) could expose **Vattenfall** to significant disruption if key suppliers face financial distress.

4.2 Internal Operational Resilience Dimensions

This section scrutinizes the resilience embedded within **Vattenfall**'s core internal operations, including warehousing, fleet management, technological infrastructure, and human capital. The robustness of these internal processes is fundamental to consistent service delivery and cost control.

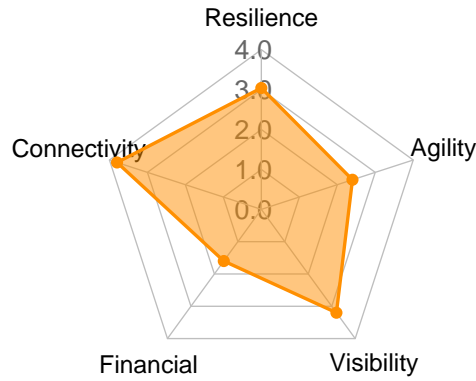


Figure 4.2: Internal Operational Resilience Dimensions for Vattenfall

Within **Vattenfall**'s internal operations, strong *Agility* allows for rapid adaptation to demand shifts or resource constraints, minimizing overtime costs and service penalties. High *Visibility* into internal processes (e.g., asset utilization, warehouse capacity) enables optimized resource deployment and proactive maintenance, reducing the likelihood of costly operational failures. The *Financial* dimension here reflects the capacity to absorb costs from internal disruptions, such as equipment breakdown or IT system recovery.

4.3 Downstream Resilience Dimensions

This analysis evaluates **Vattenfall**'s resilience in its downstream activities, which directly interface with customers and markets. This includes distribution networks, final-mile delivery, and customer communication protocols, all critical for maintaining revenue streams and customer loyalty.

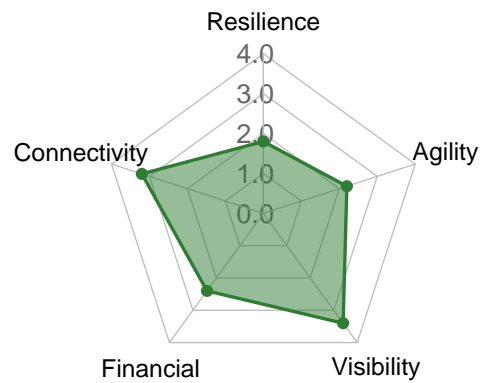


Figure 4.3: Downstream Resilience Dimensions for Vattenfall

In the downstream segment, high *Connectivity* with customers allows **Vattenfall** to manage expectations effectively during disruptions, preserving goodwill. Strong *Visibility* into final-mile operations can identify potential delivery issues proactively, reducing failed delivery costs and enhancing customer satisfaction. The *Resilience* dimension here reflects the ability to quickly restore customer-facing services after an outage, safeguarding revenue and market reputation.

5 Materials and Methods

The insights presented in this Strategic Resilience Profile for **Vattenfall** are derived from data collected via the Resilience Scan, an evidence-based self-assessment instrument developed by the Supply Chain Finance Lectoraat at Hogeschool Windesheim. The Resilience Scan is grounded in extensive research into supply chain risk management, organizational resilience, and financial performance indicators.

Participants from **Vattenfall** completed a structured questionnaire, providing ratings on their perceived capabilities across the five core dimensions of resilience (Resilience, Connectivity, Financial, Visibility, and Agility) within the three operational pillars (Upstream, Internal, and Downstream). These qualitative perceptions are systematically converted into quantitative scores (typically on a 1-5 scale), which are then aggregated to produce the dimension, pillar, and the overall Supply Chain Resilience Score (SCRES). This standardized methodology ensures comparability and provides a comprehensive snapshot of **Vattenfall**'s resilience posture.

This assessment reflects the operations of **Vattenfall** within the **Electricity, gas, steam and air conditioning supply** sector, with a company size categorized as **[10,000+]**. These contextual elements are integral to interpreting the findings accurately. The Resilience Scan framework and its underlying research are detailed further at <https://resiliencescan.org/> and through publications from the Supply Chain Finance Lectoraat (<https://www.windesheim.com/research/professorships/supply-chain-finance>).

6 Key Insights & Financial Implications for Vattenfall

This section synthesizes the critical findings from the resilience assessment, translating the scores into tangible operational and financial implications for **Vattenfall**. A robust supply chain, as measured by this scan, is not merely an operational ideal; it is a cornerstone of sustained financial health and strategic market positioning for any logistics provider.

The overall SCRES of **3.39** for **Vattenfall** provides a benchmark of its current resilience posture. This score, in conjunction with the pillar and dimension-level details, offers a nuanced understanding of where **Vattenfall** excels and where opportunities for enhancement lie.

Operational Efficiency and Cost Management: Areas where **Vattenfall** demonstrates high resilience scores, particularly in dimensions like *Connectivity*, *Visibility*, and *Agility*, are likely contributing to optimized resource utilization, reduced error rates, and lower operational costs. For instance, strong *Internal Visibility* (score: **4.00**) can minimize idle assets and optimize inventory, directly impacting holding costs and working capital. Conversely, lower scores, perhaps in *Upstream Resilience* (pillar score: **3.41**), might indicate inefficiencies leading to higher expediting fees, buffer stock requirements, or penalties for delays.

Risk Exposure and Financial Stability: The *Financial* dimension scores across pillars (Upstream: **2.50**; Internal: **2.00**; Downstream: **3.00**) directly reflect **Vattenfall**'s capacity to absorb financial shocks. Lower scores may signal a heightened vulnerability to cash flow disruptions during crises. Furthermore, operational risks identified through low scores in other dimensions (e.g., poor *Connectivity* leading to order fulfillment errors) often translate into direct financial losses or increased insurance premiums. A demonstrably resilient operation can enhance **Vattenfall**'s attractiveness to lenders and investors, potentially improving access to capital and favorable financing terms.

Revenue Protection and Growth Opportunities: Strong downstream resilience, particularly in *Connectivity* and *Agility* (pillar score: **3.25**), is crucial for maintaining customer satisfaction and loyalty, thereby protecting existing revenue streams. Moreover, a reputation for resilience can be a powerful differentiator, enabling **Vattenfall** to attract and retain clients who prioritize supply chain security and reliability, leading to sustainable growth.

6 Key Insights & Financial Implications for Vattenfall

The insights from this scan provide **Vattenfall** with a data-driven foundation to strategically invest in resilience-building measures that not only mitigate operational risks but also yield tangible financial benefits and strengthen its overall market position.

7 Strategic Recommendations for Enhanced Resilience & Financial Performance

The following strategic recommendations are designed to assist **Vattenfall** in leveraging its existing strengths and addressing identified opportunities for enhancing supply chain resilience. These actions are aimed at not only improving operational robustness but also contributing directly to improved financial performance and strategic positioning.

1. Fortify Core Operational Pillars:

- **Recommendation:** Based on the pillar scores (Upstream: 3.41; Internal: 3.51; Downstream: 3.25), prioritize strategic investments in the pillar(s) showing the greatest potential for improvement or those most critical to **Vattenfall's** service commitments.
- **Financial Linkage:** Strengthening a weaker pillar can reduce direct costs associated with disruptions in that segment (e.g., supplier penalties, expediting costs, internal overtime) and improve overall network efficiency, positively impacting margins.

2. Target Key Resilience Dimensions for Strategic Uplift:

- **Recommendation:** Identify 2-3 specific dimensions (e.g., Upstream Visibility, Internal Financial Resilience, Downstream Agility) where scores indicate a need for focused action. Develop targeted initiatives, such as technology adoption for enhanced visibility, diversification of critical resources for agility, or review of financial contingency planning.
- **Financial Linkage:** Improvements in targeted dimensions can yield specific financial returns. For example, enhanced Visibility can reduce inventory holding costs and improve cash conversion cycles. Increased Agility can lower the cost of responding to disruptions and enable quicker capture of new market opportunities.

3. Integrate Resilience into Financial Planning & Risk Management:

- **Recommendation:** Explicitly incorporate supply chain resilience metrics and considerations into **Vattenfall's** financial planning, budgeting, and enterprise risk management (ERM) frameworks. Quantify the potential financial impact of key supply chain risks and the ROI of resilience-building investments.

- **Financial Linkage:** This integration ensures that resilience is not viewed as a cost center but as a strategic investment that protects and enhances financial performance, potentially improving creditworthiness and reducing the cost of capital.

4. **Leverage Resilience as a Competitive Differentiator:**

- **Recommendation:** Actively communicate **Vattenfall**'s commitment to resilience and its demonstrable strengths (highlighted by this scan) to clients, prospects, and financial stakeholders. Position resilience as a core component of **Vattenfall**'s value proposition.
- **Financial Linkage:** A strong resilience narrative can enhance client retention, support premium pricing for reliable services, and attract new business, directly contributing to revenue growth and market share.

5. **Foster a Proactive Resilience Culture & Continuous Improvement:**

- **Recommendation:** Embed resilience thinking throughout the organization through training, cross-functional collaboration on risk scenarios, and by making resilience a shared responsibility. Utilize the Resilience Scan framework for periodic re-assessments to track progress and adapt to the evolving risk environment.
- **Financial Linkage:** A proactive culture minimizes the likelihood and impact of minor disruptions escalating into major financial events, fostering long-term operational stability and cost predictability.

Next Steps & Partnership:

The Supply Chain Finance Lectoraat at Hogeschool Windesheim is committed to supporting **Vattenfall** in its journey towards enhanced supply chain resilience. We propose a follow-up strategic workshop to:

- * Delve deeper into the specific findings for **Vattenfall**.
- * Collaboratively develop a prioritized action plan aligned with its strategic and financial objectives.
- * Explore how insights from Supply Chain Finance can further optimize resilience investments and unlock financial benefits.

By embracing these recommendations, **Vattenfall** can transform its resilience capabilities into a significant source of operational strength, financial stability, and enduring competitive advantage.

8 Author Contributions

This Strategic Resilience and Financial Performance Profile was prepared by Ronald de Boer on behalf of the Supply Chain Finance Lectoraat, Hogeschool Windesheim. The analysis leverages the Resilience Scan methodology and is based on data provided by representatives of **Vattenfall**. Data processing, visualization, and initial interpretation were conducted with the support of R and Quarto.

9 Acknowledgments

We express our sincere gratitude to the management team and all participating employees from **Vattenfall**. Their engagement and candid responses during the Resilience Scan process were invaluable and form the bedrock of this analysis. We also recognize the ongoing collaboration with the NEXT GEN Logistics Initiative, which facilitates such impactful research and knowledge exchange within the logistics sector.

10 References