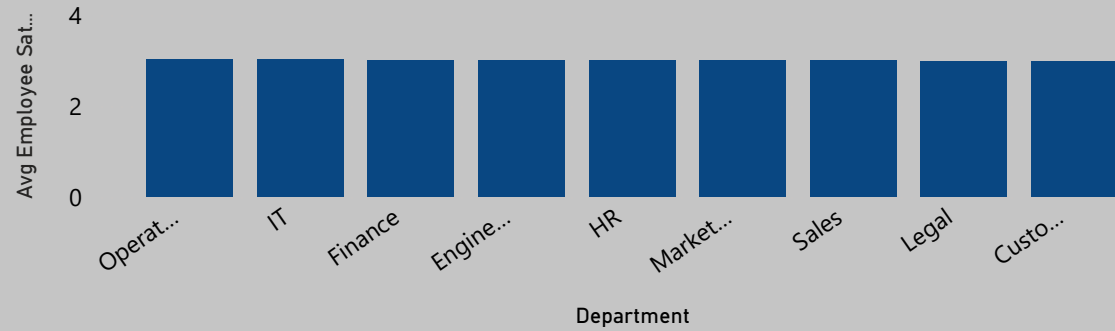
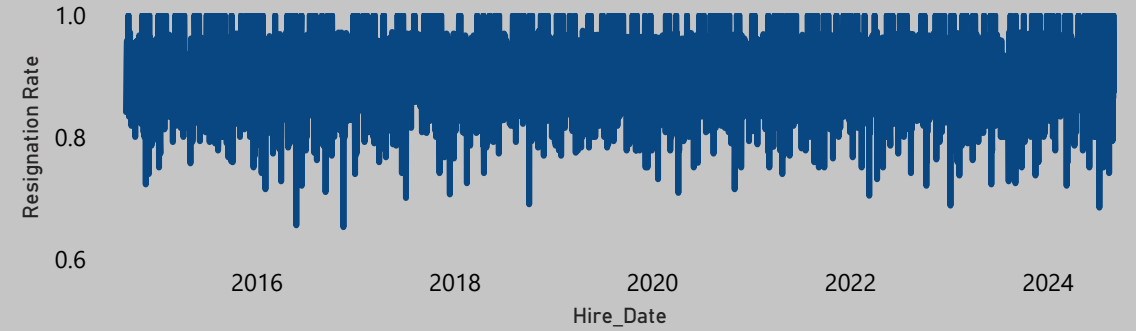


Avg Employee Satisfaction by Department



Resignation Rate by Hire\_Date



3.00

Avg Performance Score

90.0%

Resignation Rate

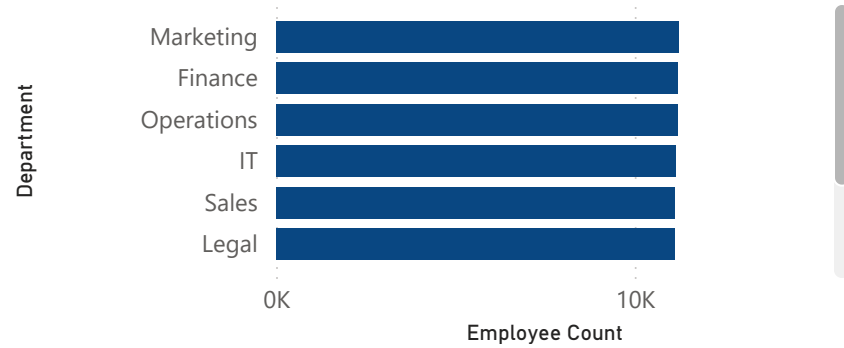
100K

Employee Count

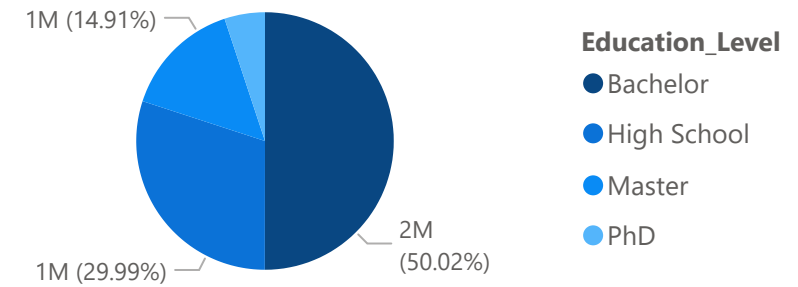
\$6.4K

Avg Monthly Salary

Employee Count by Department

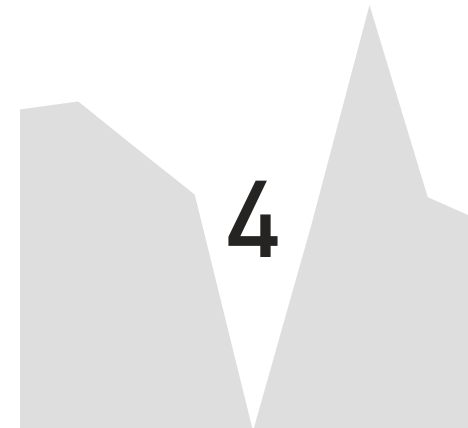


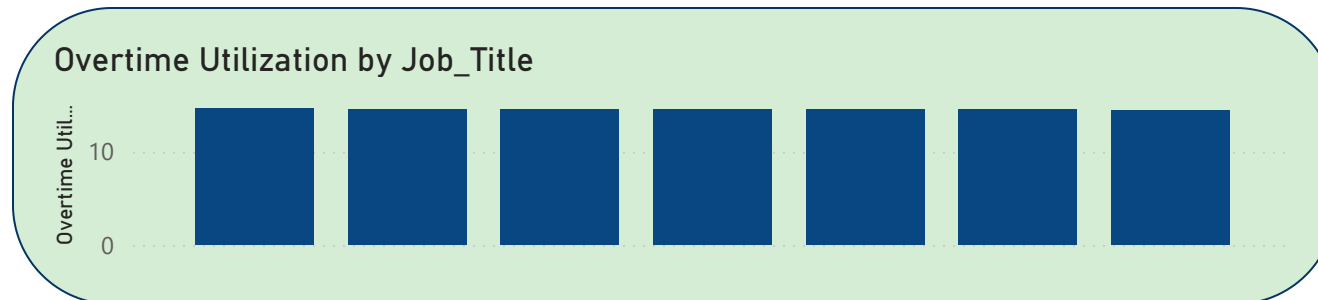
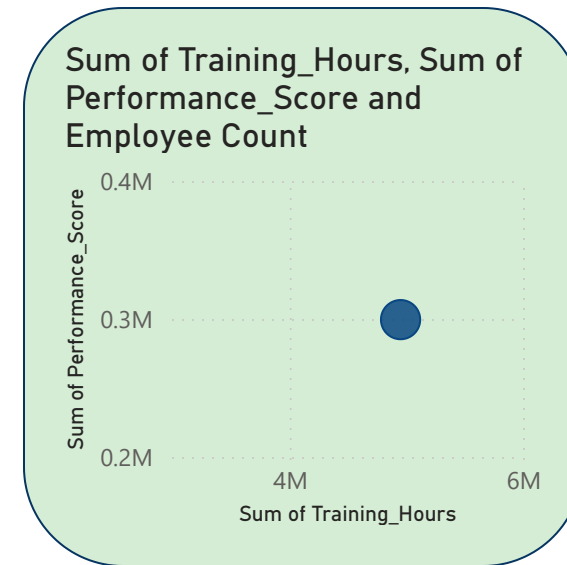
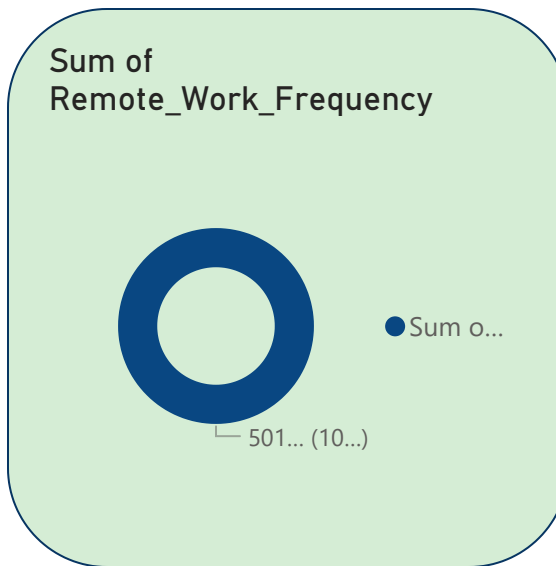
Sum of Age by Education\_Level



Department	Avg Monthly Salary	Avg Performance Score
Customer Support	6,403.88	3.00
Engineering	6,417.25	3.02
Finance	6,398.58	2.98
HR	6,400.36	3.00
IT	6,414.60	3.00
Legal	6,391.28	2.98
Marketing	6,377.86	2.98
Operations	6,412.31	3.01
Sales	6,413.15	2.99
Total	6,403.21	3.00

Avg Tenure by Department





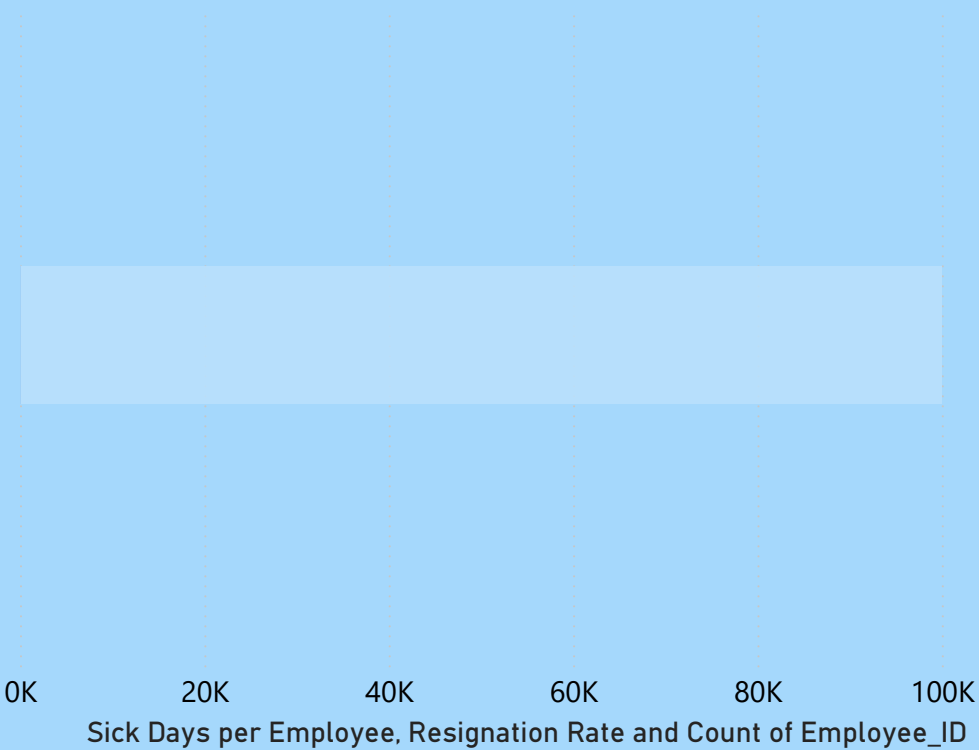
99.97K

Sum of Promotions

Department	Bachelor	High School	Master	PhD	Total
Customer Support	547600%	340500%	169500%	55600%	1113200%
Engineering	545400%	325900%	159700%	55800%	1086800%
Finance	558100%	339500%	166900%	56400%	1120900%
HR	550200%	320800%	159400%	59500%	1089900%
IT	551100%	343800%	162800%	58700%	1116400%
Legal	558700%	340300%	165700%	53300%	1118000%
Marketing	555600%	332000%	170500%	55300%	1113400%
Operations	562600%	331400%	167100%	58300%	1119400%
Sales	567400%	328800%	165000%	58000%	1119200%
Total	4996700%	3003000%	1486600%	510900%	9997200%

Sick Days per Employee, Resignation Rate and Count of Employee\_ID

Sick Days per Employee   Resignation Rate   Count of Employee\_ID



Department

All

0

100

☐

☒

☐

☐

☐

☐