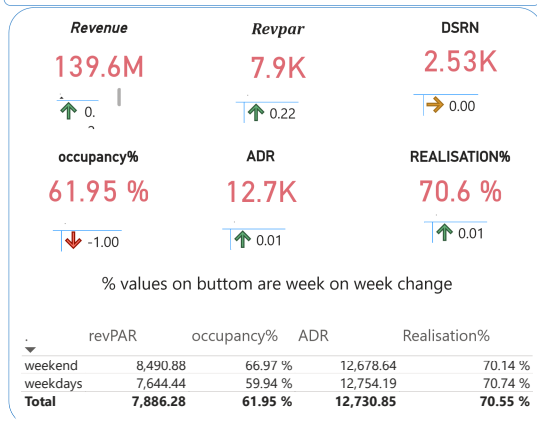


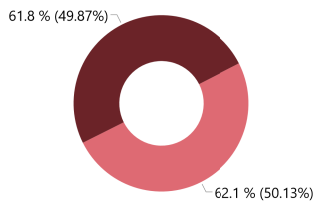
Auto recovery contains some recovered files that haven't been opened.

All All All

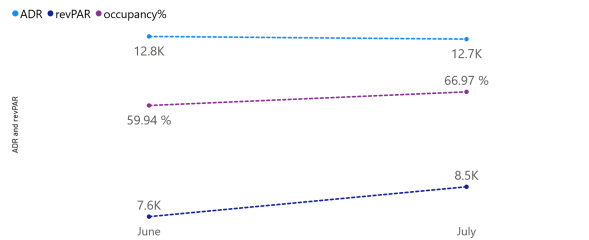
Select all Jun 23 Jul 23 W 19 W 20 W 21 W 22 W 23 W 24 W 25 W 26 W 27 W 28 W 29 W 30 W 31



%Revenue by category



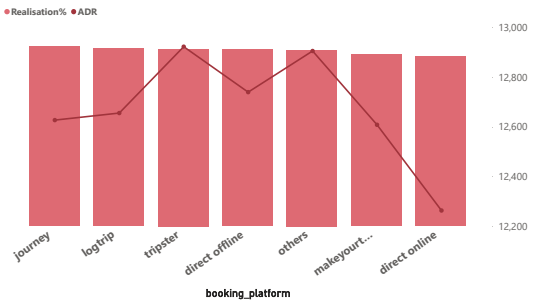
TREND BY KEY METRIX



PROPERTY BY KEY METRICS

property_id	property_name	city	revenue	revPAR	occupancy%	ADR	DSRN	DURN	DBRN	Realisation%	cancellation%	Average rating
16558	Atliq Grands	Delhi	3M	8,067	71.15 %	11,338	52	9	37	69.50 %	25.10 %	4.19
16559	Atliq Exotica	Mumbai	10M	11,385	70.60 %	16,126	121	19	85	72.58 %	22.58 %	4.27
16560	Atliq City	Delhi	4M	6,701	56.54 %	11,851	95	12	54	70.48 %	23.14 %	3.03
16561	Atliq Blu	Delhi	5M	9,240	69.47 %	13,301	73	12	51	73.24 %	23.10 %	4.16
16562	Atliq Bay	Delhi	5M	6,841	57.43 %	11,910	98	14	56	70.05 %	24.62 %	3.06
16563	Atliq Palace	Delhi	7M	8,860	70.82 %	12,511	117	21	83	69.48 %	25.69 %	4.28
17558	Atliq Grands	Mumbai	6M	8,245	57.00 %	14,465	102	16	58	67.81 %	27.76 %	3.09
17559	Atliq Exotica	Mumbai	8M	11,088	70.58 %	15,710	101	15	71	73.75 %	20.64 %	4.28
17560	Atliq City	Mumbai	7M	8,309	56.91 %	14,600	123	17	70	68.78 %	24.90 %	2.97
17561	Atliq Blu	Mumbai	6M	9,838	70.59 %	13,937	85	16	60	69.05 %	26.19 %	4.22
17562	Atliq Bay	Mumbai	4M	7,533	48.36 %	15,576	83	9	40	72.95 %	23.13 %	2.43
17563	Atliq Palace	Mumbai	9M	11,910	71.70 %	16,611	104	16	75	74.71 %	21.84 %	4.34
17564	Atliq Seasons	Mumbai	5M	7,882	47.28 %	16,674	97	11	46	70.40 %	23.99 %	2.31
18558	Atliq Grands	Hyderabad	4M	5,639	56.51 %	9,979	91	15	51	67.50 %	29.72 %	3.05
18559	Atliq Exotica	Hyderabad	4M	4,411	47.88 %	9,212	128	14	61	70.16 %	22.61 %	2.34
18560	Atliq City	Hyderabad	5M	6,581	70.25 %	9,368	109	17	77	70.52 %	22.76 %	4.21
18561	Atliq Blu	Hyderabad	5M	6,212	71.70 %	8,664	107	19	77	70.02 %	24.58 %	4.33
18562	Atliq Bay	Hyderabad	6M	6,819	71.66 %	9,516	121	20	87	72.16 %	23.06 %	4.31
18563	Atliq Palace	Hyderabad	4M	5,463	58.03 %	9,414	97	16	56	68.02 %	27.66 %	3.03
16558	Atliq Grands	Delhi	3M	8,067	71.15 %	11,338	52	9	37	69.50 %	25.10 %	4.19
Total			140M	7,886	61.95 %	12,731	2,528	384	1,566	70.55 %	24.55 %	3.63

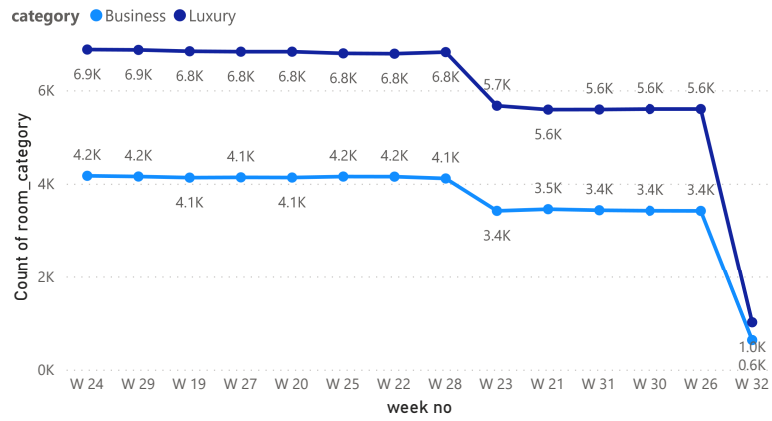
Realisation% and ADR by platform



Auto recovery contains some recovered files that haven't been opened.

[View recovered files](#)

Count of room_category by week no and category



[View recovered files](#)

occupancy%, ADR and revPAR by week no and Month

