

# Cucumber Report

16-Sep-2022, 10:12:01 AM

Start : Sep 16, 10:09:00.918 AM

End : Sep 16, 10:11:59.698 AM

Duration : 2 m 58.780 s

Features

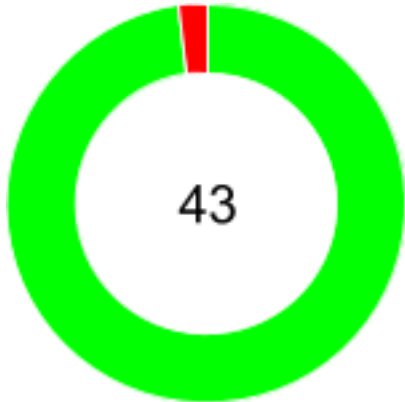
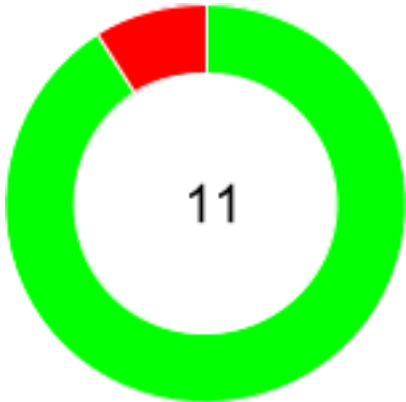
Scenarios

Steps

PASSED - 2  
FAILED - 1  
SKIPPED - 0

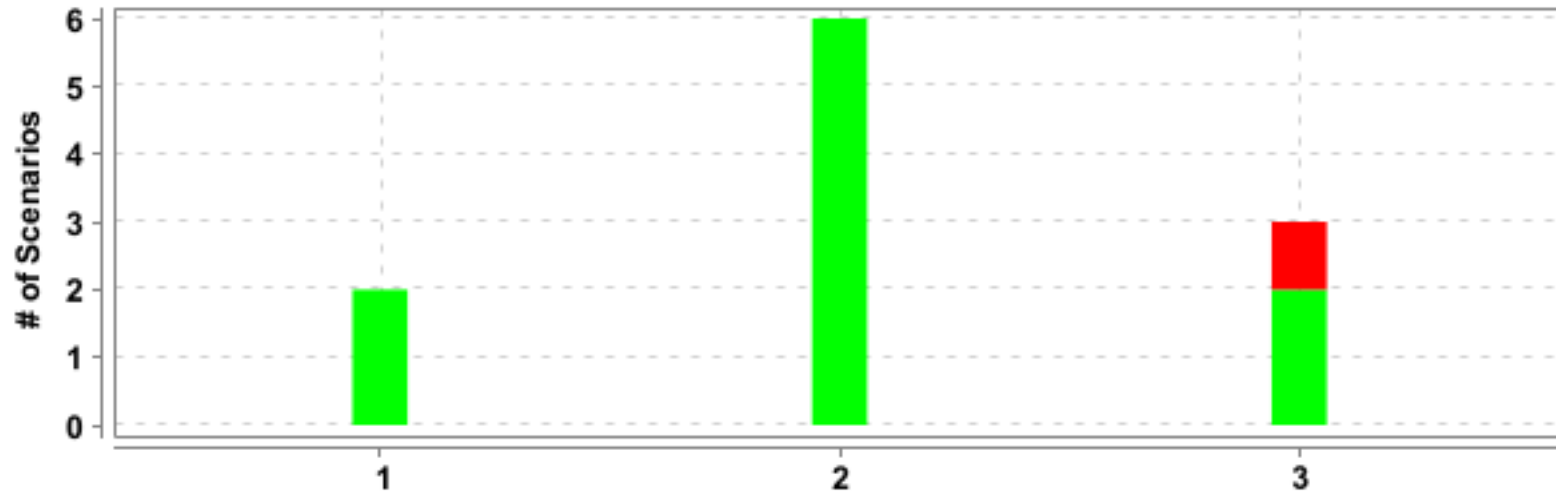
PASSED - 10  
FAILED - 1  
SKIPPED - 0

PASSED - 42  
FAILED - 1  
SKIPPED - 0

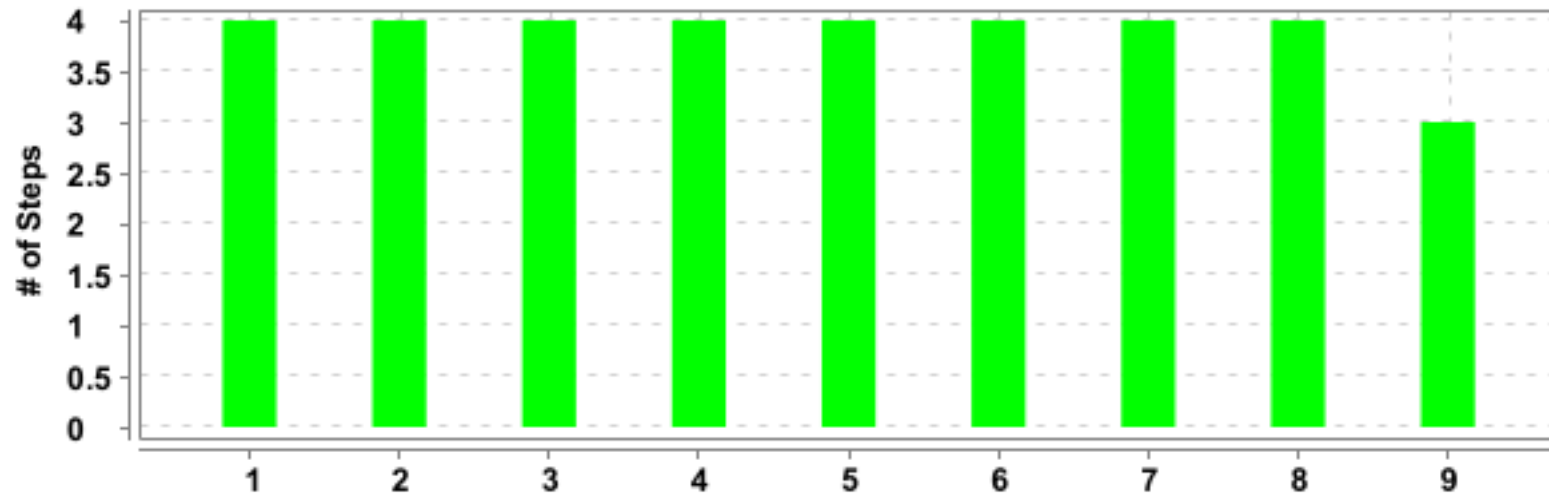


Feature		Scenario				Step			
Name	Duration	T	P	F	S	T	P	F	S
<u>Account Page Feature</u>	36.799 s	2	2	0	0	8	8	0	0
<u>Contact Us Feature</u>	1 m 29.547 s	6	6	0	0	24	24	0	0
<u>Login page feature</u>	52.407 s	3	2	1	0	11	10	1	0

<i>Tag</i>	<i>Scenario</i>				<i>Feature</i>			
<i>Name</i>	<i>T</i>	<i>P</i>	<i>F</i>	<i>S</i>	<i>T</i>	<i>P</i>	<i>F</i>	<i>S</i>
@accounts	2	2	0	0	1	1	0	0



#	Feature Name	T	P	F	S	Duration
1	<u>Account Page Feature</u>	2	2	0	0	36.799 s
2	<u>Contact Us Feature</u>	6	6	0	0	1 m 29.547 s
3	<u>Login page feature</u>	3	2	1	0	52.407 s





#	Feature Name	Scenario Name	T	P	F	S	Duration
1	<u>Account Page Feature</u>	<u>Accounts page title</u>	4	4	0	0	22.573 s
2	<u>Account Page Feature</u>	<u>Accounts section count</u>	4	4	0	0	14.211 s
3	<u>Contact Us Feature</u>	<u>Contact Us scenario with different set of data</u>	4	4	0	0	13.387 s
4	<u>Contact Us Feature</u>	<u>Contact Us scenario with different set of data</u>	4	4	0	0	17.627 s
5	<u>Contact Us Feature</u>	<u>Contact Us scenario with different set of data</u>	4	4	0	0	12.761 s
6	<u>Contact Us Feature</u>	<u>Contact Us scenario with different set of data</u>	4	4	0	0	13.864 s
7	<u>Contact Us Feature</u>	<u>Contact Us scenario with different set of data</u>	4	4	0	0	18.025 s
8	<u>Contact Us Feature</u>	<u>Contact Us scenario with different set of data</u>	4	4	0	0	13.845 s
9	<u>Login page feature</u>	<u>Login page title</u>	3	3	0	0	14.622 s

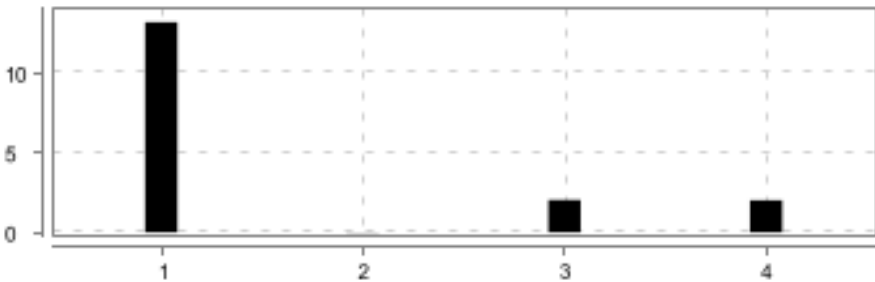



#	Feature Name	Scenario Name	T	P	F	S	Duration
10	Login page feature	Forgot Password link	2	1	1	0	11.169 s
11	Login page feature	Login with correct credentials	6	6	0	0	26.597 s

## Account Page Feature

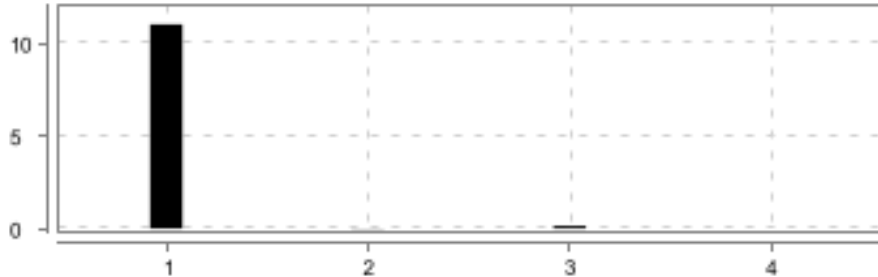

<b>PASSED</b>	DURATION - 36.799 s	Scenarios		Steps	
/ 10:09:00.918 AM // 10:09:37.717 AM /		Total - 2		Total - 8	
		Pass - 2		Pass - 8	
		Fail - 0		Fail - 0	
		Skip - 0		Skip - 0	

## Accounts page title

<div>PASSED</div>	<div>DURATION - 22.573 s</div>	<div></div>	<div>Steps</div> <div>Total - 4</div> <div>Pass - 4</div> <div>Fail - 0</div> <div>Skip - 0</div>	<div></div>
<div>/ 10:09:00.924 AM // 10:09:23.497 AM /</div>				
<div>Account Page Feature</div>				
<div>@accounts</div>				

#	Step / Hook Details		Status	Duration
1	Given user has already logged in to application		PASSED	13.187 s
	username	password		
	vaibhavbohari@gmail.com	Vaibhav1@		
2	Given user is on Accounts page		PASSED	0.020 s
3	When user gets the title of the page		PASSED	2.024 s
4	Then page title should be "My account - My Store"		PASSED	2.018 s

## Accounts section count

<div>PASSED</div>	<div>DURATION - 14.211 s</div>	<div></div>	<div><div>Steps</div><div>Total - 4</div><div>Pass - 4</div><div>Fail - 0</div><div>Skip - 0</div></div>	<div></div>
<div>/ 10:09:23.506 AM // 10:09:37.717 AM /</div>				
<div>Account Page Feature</div>				
<div>@accounts</div>				

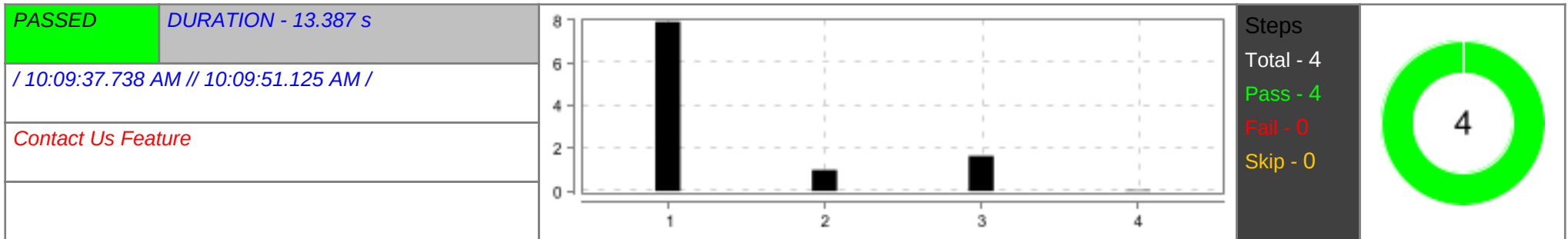
#	Step / Hook Details	Status	Duration	
1	Given user has already logged in to application	PASSED	11.006 s	
	username			password
	vaibhavbohari@gmail.com			Vaibhav1@
2	Given user is on Accounts page	PASSED	0.020 s	
3	Then user gets accounts section	PASSED	0.134 s	
	ORDER HISTORY AND DETAILS			
	MY CREDIT SLIPS			
	MY ADDRESSES			
	MY PERSONAL INFORMATION			
	MY WISHLISTS			
	Home			
4	And accounts section count should be 6	PASSED	0.008 s	

## Contact Us Feature

<div>PASSED</div>	<div>DURATION - 1 m 29.547 s</div>	<div>Scenarios</div> <div>Total - 6</div> <div>Pass - 6</div> <div>Fail - 0</div> <div>Skip - 0</div>	<div><div></div><div>6</div></div>	<div>Steps</div> <div>Total - 24</div> <div>Pass - 24</div> <div>Fail - 0</div> <div>Skip - 0</div>	<div><div></div><div>24</div></div>
<div>/ 10:09:37.735 AM // 10:11:07.282 AM /</div>					

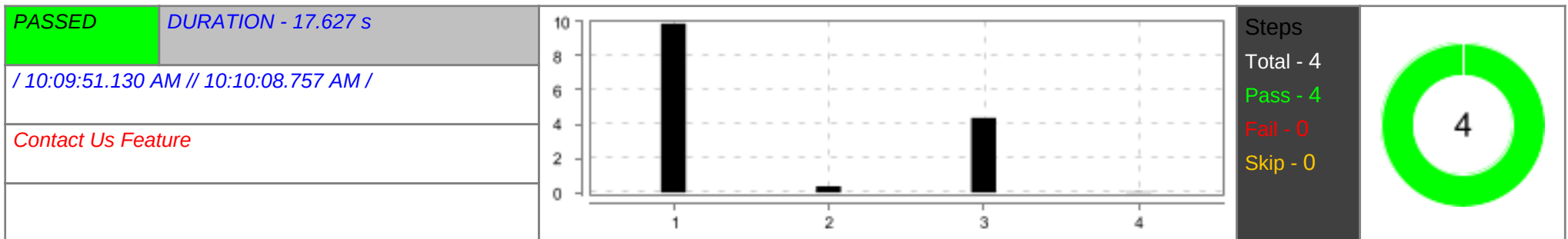
Contact Us scenario with different set of data





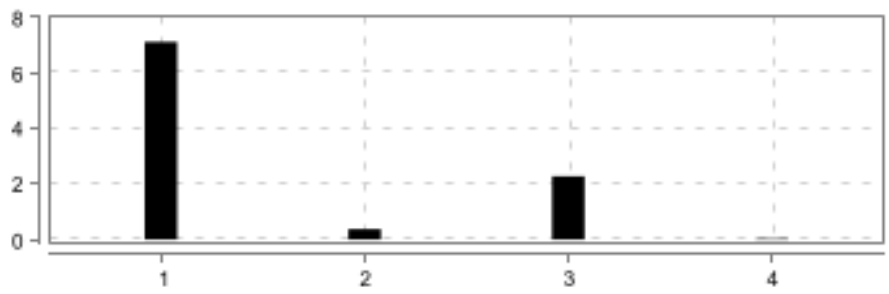

#	Step / Hook Details	Status	Duration
1	Given user navigates to contact us page	PASSED	7.919 s
2	When user fills the form from given sheetname "contactus" and rownumber 0	PASSED	0.989 s
3	And user clicks on send button	PASSED	1.644 s
4	Then it shows a successful message "Your message has been successfully sent to our team."	PASSED	0.037 s

### Contact Us scenario with different set of data



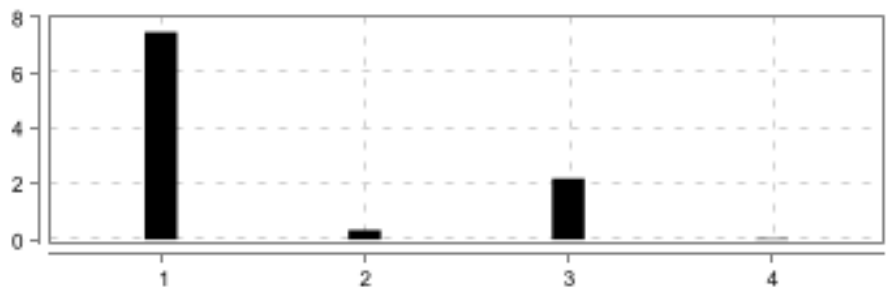

#	Step / Hook Details	Status	Duration
1	Given user navigates to contact us page	PASSED	9.885 s
2	When user fills the form from given sheetname "contactus" and rownumber 1	PASSED	0.368 s
3	And user clicks on send button	PASSED	4.366 s
4	Then it shows a successful message "Your message has been successfully sent to our team."	PASSED	0.037 s

### Contact Us scenario with different set of data

<b>PASSED</b>	DURATION - 12.761 s		<b>Steps</b> Total - 4 Pass - 4 Fail - 0 Skip - 0	
/ 10:10:08.764 AM // 10:10:21.525 AM /				
Contact Us Feature				

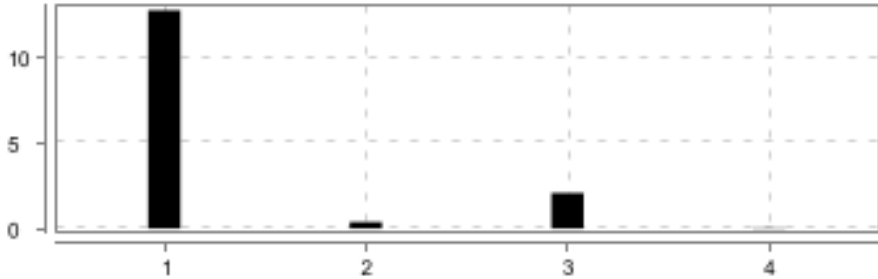

#	Step / Hook Details	Status	Duration
1	Given user navigates to contact us page	PASSED	7.109 s
2	When user fills the form from given sheetname "contactus" and rownumber 2	PASSED	0.371 s
3	And user clicks on send button	PASSED	2.271 s
4	Then it shows a successful message "Your message has been successfully sent to our team."	PASSED	0.039 s

### Contact Us scenario with different set of data

<b>PASSED</b>	DURATION - 13.864 s		<b>Steps</b> Total - 4 Pass - 4 Fail - 0 Skip - 0	
/ 10:10:21.538 AM // 10:10:35.402 AM /				
Contact Us Feature				

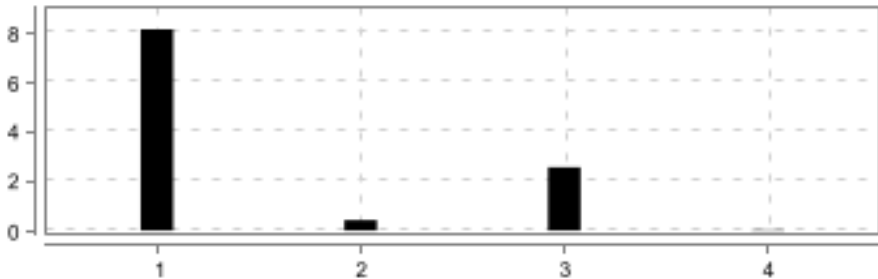

#	Step / Hook Details	Status	Duration
1	Given user navigates to contact us page	PASSED	7.464 s
2	When user fills the form from given sheetname "contactus" and rownumber 3	PASSED	0.337 s
3	And user clicks on send button	PASSED	2.197 s
4	Then it shows a successful message "Your message has been successfully sent to our team."	PASSED	0.031 s

### Contact Us scenario with different set of data

<div>PASSED</div> <div>DURATION - 18.025 s</div>		<div></div>	<div>Steps</div> <div>Total - 4</div> <div>Pass - 4</div> <div>Fail - 0</div> <div>Skip - 0</div>	<div></div>
/ 10:10:35.408 AM // 10:10:53.433 AM /				
Contact Us Feature				


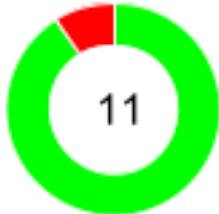
#	Step / Hook Details	Status	Duration
1	Given user navigates to contact us page	PASSED	12.752 s
2	When user fills the form from given sheetname "contactus" and rownumber 4	PASSED	0.381 s
3	And user clicks on send button	PASSED	2.069 s
4	Then it shows a successful message "Your message has been successfully sent to our team."	PASSED	0.042 s

### Contact Us scenario with different set of data

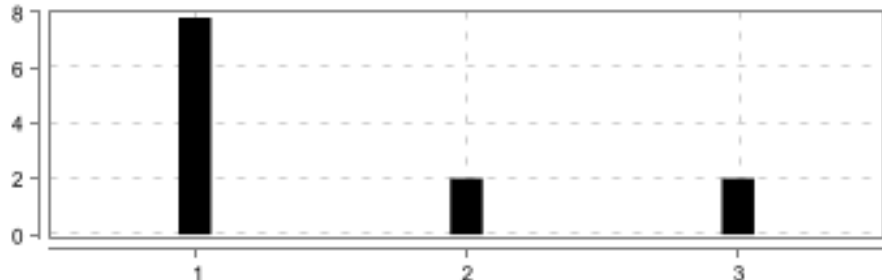

<b>PASSED</b>		<i>DURATION - 13.845 s</i>			<div>Steps</div> <div>Total - 4</div> <div>Pass - 4</div> <div>Fail - 0</div> <div>Skip - 0</div>	
/ 10:10:53.437 AM // 10:11:07.282 AM /						
Contact Us Feature						

#	Step / Hook Details	Status	Duration
1	Given user navigates to contact us page	PASSED	8.143 s
2	When user fills the form from given sheetname "contactus" and rownumber 5	PASSED	0.429 s
3	And user clicks on send button	PASSED	2.554 s
4	Then it shows a successful message "Your message has been successfully sent to our team."	PASSED	0.029 s

### Login page feature



<div>FAILED</div> <div>DURATION - 52.407 s</div>		<div>Scenarios</div> <div>Total - 3</div> <div>Pass - 2</div> <div>Fail - 1</div> <div>Skip - 0</div>	<div></div>	<div>Steps</div> <div>Total - 11</div> <div>Pass - 10</div> <div>Fail - 1</div> <div>Skip - 0</div>	<div></div>
/ 10:11:07.291 AM // 10:11:59.698 AM /					

**Login page title**

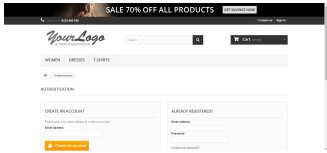
<div>PASSED</div>	<div>DURATION - 14.622 s</div>		<div>Steps</div> <div>Total - 3</div> <div>Pass - 3</div> <div>Fail - 0</div> <div>Skip - 0</div>	
<div>/ 10:11:07.291 AM // 10:11:21.913 AM /</div>				
<div>Login page feature</div>				

#	Step / Hook Details	Status	Duration
1	Given user is on login page	PASSED	7.800 s
2	When user gets the title of the page	PASSED	2.021 s
3	Then page title should be "Login - My Store"	PASSED	2.012 s

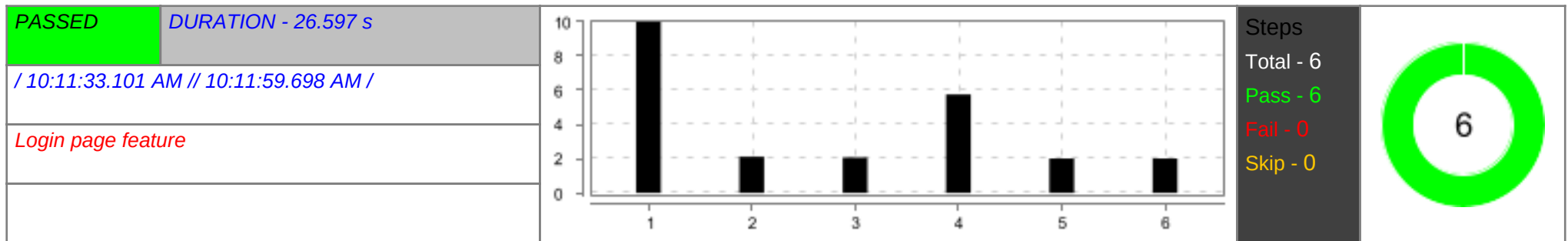
**Forgot Password link**

<div><div>FAILED</div><div>DURATION - 11.169 s</div></div>			<div>Steps</div> <div>Total - 2</div> <div>Pass - 1</div> <div>Fail - 1</div> <div>Skip - 0</div>	
/ 10:11:21.917 AM // 10:11:33.086 AM /				
Login page feature				

#	Step / Hook Details	Status	Duration
1	Given user is on login page	PASSED	7.886 s
2	Then forgot your password link should be displayed	FAILED	0.055 s

#	Step / Hook Details	Status	Duration
	<p>org.openqa.selenium.NoSuchElementException: no such element: Unable to locate element: {"method":"link text","selector":"Forgot your password?1"} (Session info: chrome=105.0.5195.125) For documentation on this error, please visit: https://selenium.dev/exceptions/#no_such_element Build info: version: '4.1.4', revision: '535d840ee2' System info: host: 'LAPTOP-90DM2654', ip: '192.168.43.246', os.name: 'Windows 10', os.arch: 'amd64', os.version: '10.0', java.version: '11.0.11' Driver info: org.openqa.selenium.chrome.ChromeDriver Command: [8f66519967b532a393aaccfa760ac3de, findElement {using=link text, value=Forgot your password?1}] Capabilities {acceptInsecureCerts: false, browserName: chrome, browserVersion: 105.0.5195.125, chrome: {chromedriverVersion: 105.0.5195.52 (412c95e51883..., userDataDir: C:\Users\KANAK\AppData\Loca...}, goog:chromeOptions: {debuggerAddress: localhost:64667}, javascriptEnabled: true, networkConnectionEnabled: false, pageLoadStrategy: normal, platform: WINDOWS, platformName: WINDOWS, proxy: Proxy(), se:cdp: ws://localhost:64667/devtoo..., se.cdpVersion: 105.0.5195.125, setWindowRect: true, strictFileInteractability: false, timeouts: {implicit: 0, pageLoad: 300000, script: 30000}, unhandledPromptBehavior: dismiss and notify, webauthn:extension:credBlob: true, webauthn:extension:largeBlob: true, webauthn:virtualAuthenticators: true} Session ID: 8f66519967b532a393aaccfa760ac3de</p> <p>at java.base/jdk.internal.reflect.NativeConstructorAccessorImpl.newInstance0(Native Method)  at java.base/jdk.internal.reflect.NativeConstructorAccessorImpl.newInstance(NativeConstructorAccessorImpl.java:62)  at java.base/jdk.internal.reflect.DelegatingConstructorAccessorImpl.newInstance(DelegatingConstructorAccessorImpl.java:45)  at java.base/java.lang.reflect.Constructor.newInstance(Constructor.java:490)  at org.openqa.selenium.remote.codec.w3c.W3CHttpResponseCodec.createException(W3CHttpResponseCodec.java:200)  at org.openqa.selenium.remote.codec.w3c.W3CHttpResponseCodec.decode(W3CHttpResponseCodec.java:133)  at org.openqa.selenium.remote.codec.w3c.W3CHttpResponseCodec.decode(W3CHttpResponseCodec.java:53)  at org.openqa.selenium.remote.HttpCommandExecutor.execute(HttpCommandExecutor.java:184)  at org.openqa.selenium.remote.service.DriverCommandExecutor.invokeExecute(DriverCommandExecutor.java:167)  at org.openqa.selenium.remote.service.DriverCommandExecutor.execute(DriverCommandExecutor.java:142)  at org.openqa.selenium.remote.RemoteWebDriver.execute(RemoteWebDriver.java:567)  at org.openqa.selenium.remote.ElementLocation\$ElementFinder\$2.findElement(ElementLocation.java:162)  at org.openqa.selenium.remote.ElementLocation.findElement(ElementLocation.java:60)  at org.openqa.selenium.remote.RemoteWebDriver.findElement(RemoteWebDriver.java:385)  at org.openqa.selenium.remote.RemoteWebDriver.findElement(RemoteWebDriver.java:377)  at com.pages.LoginPage.isForgotPwdLinkExist(LoginPage.java:28)  at StepsDefination.LoginPageSteps.forgot_your_password_link_should_be_displayed(LoginPageSteps.java:42)  at ?.forgot your password link should be displayed(file:///D:/Cucumber/src/main/resource/appFeature/LoginPage.feature:10)</p> <p>* Not displayable characters are replaced by '?'.  </p>		
	<p><b>AFTER - AppHooks.ApplicationHooks.tearDown(io.cucumber.java.Scenario)</b></p> <p>Forgot Password link</p> 	PASSED	0.176 s

Login with correct credentials



#	Step / Hook Details	Status	Duration
1	Given user is on login page	PASSED	9.984 s
2	When user enters username "vaibhavbohari@gmail.com"	PASSED	2.106 s
3	And user enters password "Vaibhav1@"	PASSED	2.071 s
4	And user clicks on Login button	PASSED	5.751 s
5	Then user gets the title of the page	PASSED	2.014 s
6	And page title should be "My account - My Store"	PASSED	2.006 s