



Credit Card Transaction Report

Q1

Q2

Q3

Q4

Week_Start_Date

All

Revenue

13M

Tital interest

1.89M

Amount

11M

Count

162K

Card_Category	Sum of Revenue	Sum of Total_Trans_Amt	Sum of Interest_Earned
---------------	----------------	------------------------	------------------------

Blue	11171446	8935903	1,583,587.96
------	----------	---------	--------------

Gold	514936	424691	76,440.44
------	--------	--------	-----------

Platinum	185494	157801	24,417.69
----------	--------	--------	-----------

Silver	1423125	1168029	203,810.96
--------	---------	---------	------------

Total	13295001	10686424	1,888,257.05
--------------	-----------------	-----------------	---------------------

QTR Revenue of Total_Trans_Count

● Sum of Revenue ● Sum of Total_Trans_Vol



F

M

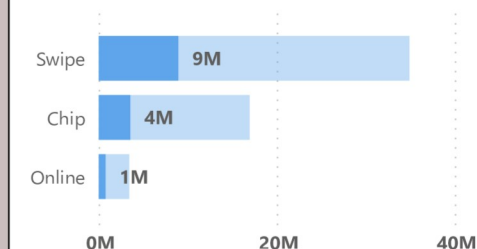
Platinum

Gold

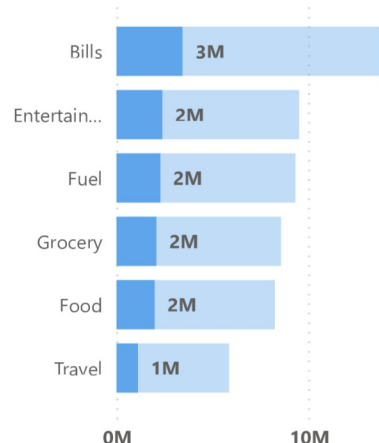
Silver

Blue

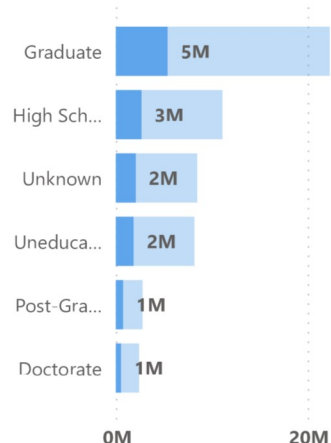
Revenue by Chips



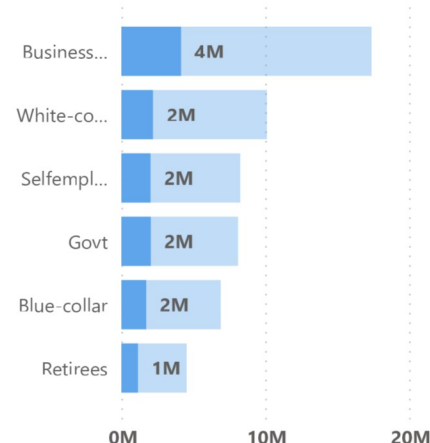
Revenue by Expenditure Type



Revenue by Education Level



Revenue by Customer Job



Revenue by Card

