

Credit Card Transaction Report

Revenue

57M

Interest Earned

8M

Amount

46M

Transaction
Count

667K

Q4

806.45M

Q3

734.04M

Q2

715.38M

Q1

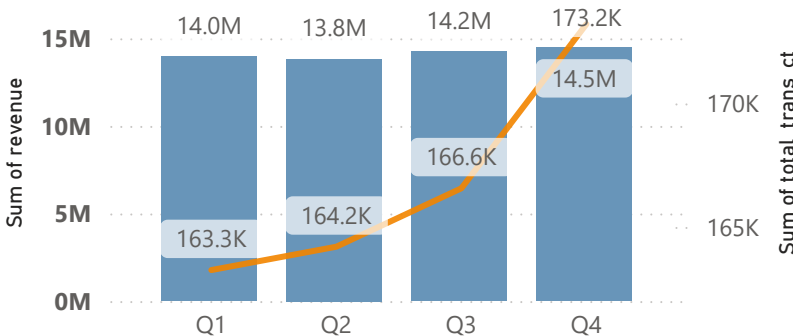
710.63M

week start date

All

Qtr Revenue and total transaction

● Sum of revenue ● Sum of total_trans_ct



Low income

742.84M

Medium inc...

742.80M

High income

742.06M

F

742.66M

M

742.51M

Gold

743.60M

Silver

743.56M

Blue

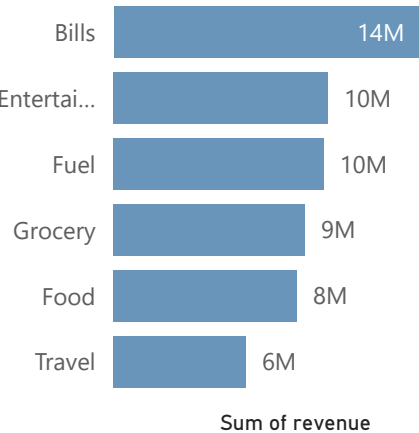
742.60M

Platinum

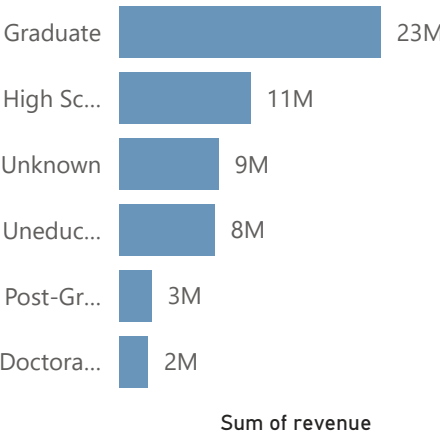
729.88M

card_category	Sum of revenue	Sum of total_trans_amt	Sum of interest_earned
Blue	4,71,88,611.62	37840749	66,14,172.62
Silver	56,59,108.98	4647596	8,21,922.98
Gold	25,33,682.16	2091362	3,84,755.16
Platinum	11,35,608.05	953314	1,61,629.05
Total	5,65,17,010.81	45533021	79,82,479.81

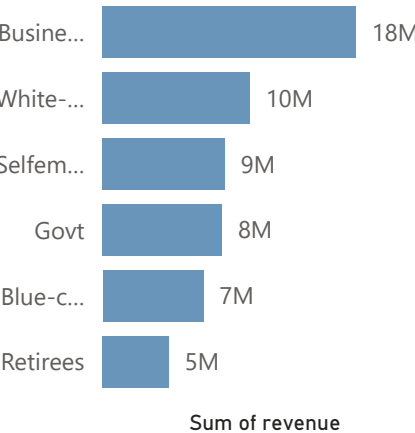
Revenue by Expenditure type



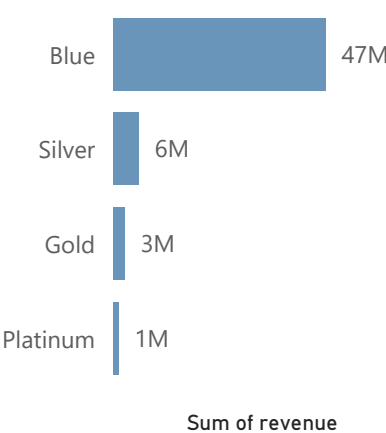
Revenue by Education level



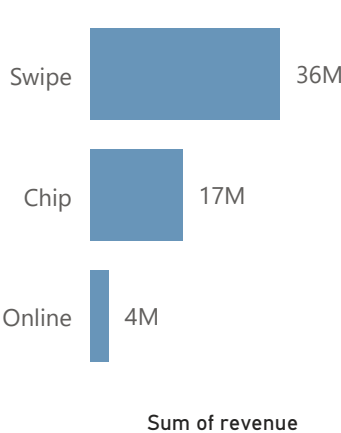
Revenue by Customer Job



Revenue by Card Type



Revenue by Chip Use



Credit Card Customer Report

Revenue

57M

Interest Earned

8.0M

Income

588M

Satisfaction
score

3.19

Q4

806.45M

Q3

734.04M

Q2

715.38M

Q1

710.63M

M

30.93M

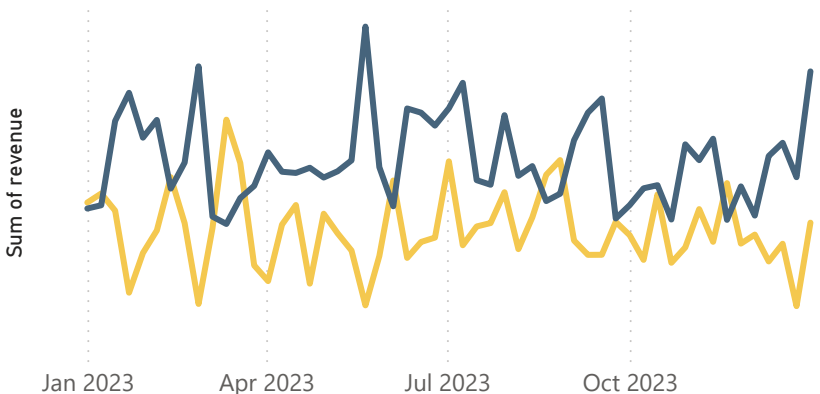
F

25.59M

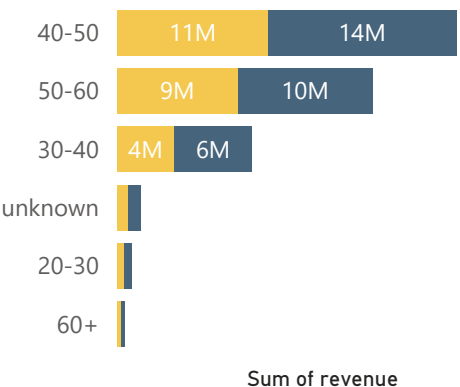
week start date

All

Revenue by Week



Revenue Vs Age



Swipe

743.50M

Online

740.94M

Chip

740.36M

Gold

743.60M

Silver

743.56M

Blue

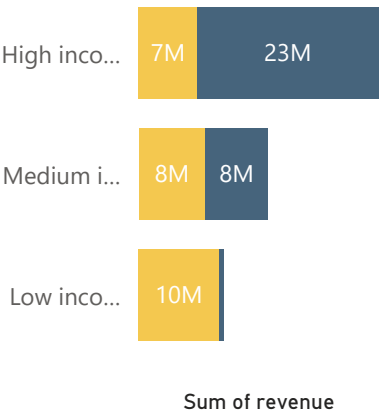
742.60M

Platinum

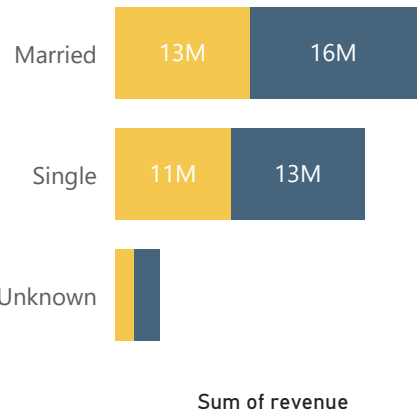
729.88M

customer_job	Sum of revenue	Sum of total_trans_amt	Sum of interest_earned
Retirees	46,17,448.22	3689646	6,41,692.2
Blue-collar	70,40,606.42	5602930	9,67,751.4
Selfemployeed	85,42,826.40	6640301	11,41,510.4
Govt	83,35,533.84	6701573	11,82,230.8
White-collar	1,02,83,123.92	8359688	14,64,690.9
Total	5,65,17,010.81	45533021	79,82,479.8

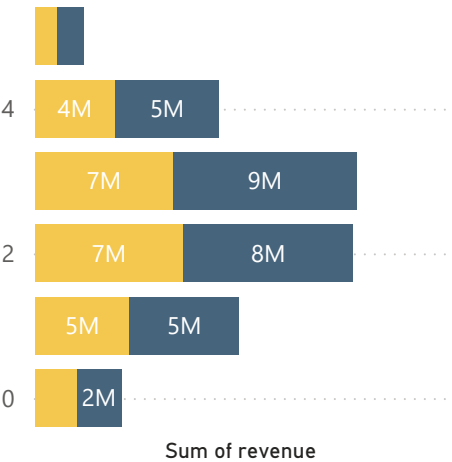
Revenue by Income



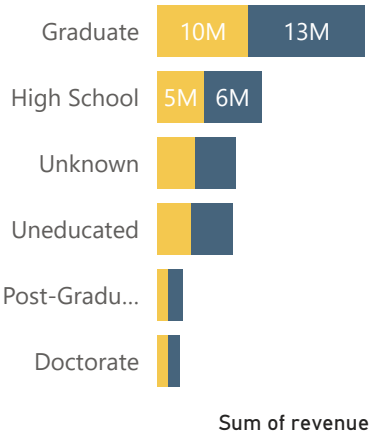
Revenue by Martial Status



Revenue by Dependent



Revenue Vs Education



Top 5 states

